A WEEKLY JOURNAL OF PRACTICAL INFORMATION, ART, SCIENCE, MECHANICS, CHEMISTRY AND MANUFACTURES:

Vol. XXXI.-No. 9. [NEW SERIES.]

NEW YORK, AUGUST 29, 1874.

\$3 per Annum

IMPROVED REBOLTING MACHINE.

The invention herewith illustrated is a sawing apparatus, contrived for rebolting large bolts of timber without quite separating the smaller bolts from each other, so that they will hold together, admitting of handling or dogging in the

cut up. By this means the machine may be supplied with timber to its full working capacity, while, at the same time, cutting the shingles or other pieces as nar-

In the perspective view, Fig. 1, A is the carriage which moves under the saw, B. The depth of the carriage under the blade is such that the latter does not reach the bottom, so that the bolt, secured in saw carriage, will not be cut entirely through. This will be understood from the sectional view, Fig. 2, in which the bolt is represented by dotted lines, D. C is a tilting rest for the bolt, upon which the sap side of the latter, generally bevel to the other sides, is placed, and held so that the saw kerf will pass down to the axis of the rest, thus leaving sufficient wood to hold the portions together, no matter how much the bottom may be inclined as regards the sides.

At E is a pair of clamps which work upon right and left hand screws, F, Fig. 2, and are operated by the crank, G, Fig. 1. These serve to hold the bolts securely while being cut. A portion of the carriage, H, is elevated, in order to accommodate pieces which are to be divided entirely, as in ordinary sawing machines. The track of the carriage is made in two portions, one above the other, so that the upper part can be vertically adjusted as

may be required, for saws of different sizes, or as the blade | ies of palm which secretes in its cuticle a very considerable | to introduce, twelve are erected and in operation. The wears away.

Patent pending through the Scientific American Patent Agency. For further particulars address W. A. Fletcher, Beaumont, Jefferson county, Texas.

THE COMBINATION FOOT LATHE.

For the use of amateurs, and for mechanics who desire to economize both in the cost of, as well as in the space occu-

will be found of much utility. It is a simple foot lathe, with which are combined a jig and a circular saw.

The former, which is represented on the right of the machine, is actuated by a pitman which connects eccentrically with the end of a shaft, A, passing under the apparatus. Motion is communicated to this shaft by a separate belt from the main pulley. The pitman operates a pivoted lever which, by an adjustable connection, B, transmits its motion to the saw arm. The saw works through a suitable table, and is tightened by a set screw in the connection, B. We are informed that it penetrates timber an inch and a half in thickness with perfect readiness.

At the opposite end of the lathe, and attached to the main arbor, is a small circular saw. This has an adjustable table which is provided with the usual guides, etc. By turning back the table, and removing the saw, an emery or buffing wheel may be substituted in its place upon

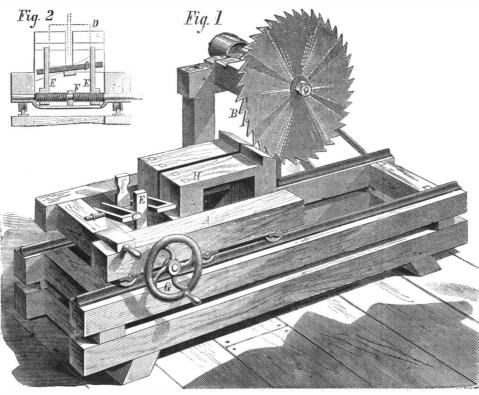
Regarding the lathe itself, other than to notice that it is neatly and substantially built, and appears to be an efficient and reliable tool, no particular description is needed.

The apparatus is manufactured by Strange's Cylinder Saw Machine Company, of Taunton, Mass. For further particulars address O. W. Leonard, sole agent-40 John street, New York city. Patent now pending.

IRON HAIL -Professor Eversman has had occasion to examine, at Kasan, harlstones containing crystalized iron pyrites. The cause of this rare phenomenon, no doubt, was that small crystals of pyrites, proceeding from the disintegration of a rock, had been transported by a tempest into the clouds, where they were iced and converted into hailstones.


Rattan.

Rattan comes from the East Indies, principally from Singapore, Pedang, Penang, Samarang, and St. Simon's Bay. The United States consumes three quarters of the total product,



FLETCHER'S REBOLTING MACHINE.

ish, when stripped off by particular machinery, is used for and so worked up into innumerable articles. Baskets, brooms, pied by, their tools, the novel device herewith illustrated rattan is made up into some half dozen different sizes, and weights are set in its upper surface, so fitted that by the mo-



THE COMBINATION FOOT LATHE,

is then sold by the 1,000 feet. The finest qualities of rattan | tion to the grinding stones, a number of steel rollers, simiare used by whip makers. This large and constantly increas ing business may be estimated by the fact that one factory in New England alone employs 1,000 operatives, and that the total number of people working in rattan (the schoolmasters excluded) is fully 1,800. The capital used in the manufacture of rattan is about \$2,000,000.

A Great Flour Mill,

Glasgow has long been noted for the number and improved structural and mechanical arrangements of its flour mills, and Messrs. John Tod & Co. have just erected in the Govan the imports amounting now to something more than 6,000,000 road a new mill, which, so far as grinding power is conshingling or other machine, in which they are to be finally pounds. The Culamus Rotang belongs to that peculiar spec-cerned, is second to none in the great port of the Clyde. Al-

together, apart from the care which has been exercised in the erection of the building so as to prevent the origin and spread of fire, the grinding machinery is of the most complete description. By means of telescopic pipes, for instance, passing down to every floor, it is possible, should the wheat get out of order at any time by overheating or otherwise, to shift it from one floor to the other. Another interesting arrangement is one by which the central portion of the store may be converted into a hopper from top to bottom, communication being easily made with all the elevators and screws in the store, which itself is so substantially constructed that it would be perfectly safe, although filled quite solid with grain. With regard to the cleaning machinery, the grain enters, by means of a hopper, into the wheat separator, in which the accidental grains of Indian corn and straw, and the greater portion of dirt accompanying the wheat, are removed from it. The scrubber is a machine of complicated construction, which next removes the feather end of the grain and a large portion of the bran. The wheat is then conveyed by a spout to an elevator, which takes it to the top story of the mill. Of the twenty-five pairs of millstones which it is intended

amount of silica, while its inside is made up of tough and stones are each 4 feet 3 inches in diameter by 12 inches thick, fibrous filaments. The outside with the smooth natural varn- and the cost is about \$150. They are made of French burr, an interesting and not very common form of silica, of a celseating chairs. The inside of the rattan is employed in a lular texture, which, for industrial purposes, is almost envariety of ways. It is shaped by machinery either round or flat, | tirely derived from the mineral basin of Paris and a few adjoining districts. Considerable care and skill are required mats, matting, are all made from the inside of the rattan, and in their preparation. The revolving stone usually makes an immense quantity of it is worked around demijohns. Split about 120 revolutions per minute. Four movable balance

> tion of a screw the stone can be made to lie perfectly level when in motion, this being a most essential condition in good grinding. The opposite surfaces of the stones, from the peculiarity of their dressing, act upon the grain like the blades of a pair of scissors. The white meal, being carried to the uppermost floor, enters a cooler, which is a circular vessel, about 9 feet in diameter, and about 27 inches high, the sides being formed of galvanized sheet iron. There is a vertical spindle in the center, and at the bottom of this a horizontal arm provided with twelve wooden blades, so set that they spread the meal as evenly as possible, and gradually move it out to the circumference of the cooler. At one part of the latter, there is a hopper opening into a spout, by which the meal is conveyed to the floor below, where it is subjected to the first dressing process, the object of which is to separate the bran. The dressing machine may be described generally as a large wooden case, in which revolves horizontally a sixsided framework of wood, having a peculiar kind of silk fabric stretched over it. Inside the silk covered framework there are a number of wooden blades set obliquely, so as to carry the bran forward to the further end of the machine, the coarse dressed flour meanwhile passing through the silk into the screw elevator, which conveys it to another cooler in the floor above. There are four of these coolers, all in the fifth or upper floor of the mill. Messrs. Tod & Co. are also preparing to erect, in addi-

lar to those used in the mills of Hungary for the production of that superior class of flour known in the trade as Hungarian whites. When the mill, as at present designed, is complete, the making power will not be less than 3,000 sacks per week. The steam power for these varied operations is generated in a pair of horizontal multitubular boilers, 12

feet long by 16 feet in diameter, working to a pressure of 70 lbs. per square inch, and supplied by Messrs. Lees, Anderson & Co, Clyde street, Anderston: the pair of fine engiaes by which the machinery is driven have also been supplied by the same firm, and are diagonal compound high pressure, both high and low pressure cylinders working on the same crank pin. The high pressure cylinder is 16 inches in diameter, that of the low pressure cylinder being 24 inches, and length of stroke 30 inches. In the former there is an expansion valve so arranged as to cut off the stroke at any point, from 5 inches to 20 inches, and which can be varied at will while the engines are working at full speed. They are regulated by Scott's Moncrieff patent governor. There will also be a small engine for the hoisting machinery in the grain store, and working separately. The architect of the building is Mr. W. Spence; while Mr. W. Young, flour mill engineer, has constructed and superintended the erection of all the varied and complicated mechanism of store and mill, with the exception of the engines, boilers, and millatones. Mr. Young's new cooler has been adopted here for the first time.

Scientific American.

MUNN & CO., Editors and Proprietors. PUBLISHED WEEKLY AT PARK ROW, NEW YORK. NO. 87

O. D. MUNN.

A.E. BEACH.

TERMS.		
One copy, one year	\$3 (ď
One copy, six months	A S	50
CLUB RATES Ten copies, one year, each \$2 50	35 t)0 50

VOLUME XXXI, No 9 [NEW SERIES.] Twenty-ninth Year.

NEW YORK, SATURDAY, AUGUST 29, 1874.

Contents:

(Illustrated articles are marked with an asterisk.)

(Illustrated articles a	re marked with an asterisk.)
Air and steam, compressible	139 Locomotive on a curve, a 138 139 Locomotives speed of 138 129, Marchie for drying sewage 131 131 Magnets 125 138, Marble, sawing 138 134 Marcher, sawing 138 134 Marcher, an August 138 138 Moreorie shower the August 136 138 Moon, influence of the 139 139 Museum, a new selectific 136 138 139 Mooks and books and but lications 136 138 138 Mooks and but lications 136 138 138 138 139 Mooks and but lications 136 138 138 138 139 Mooks and but lications 136 138 1
A love, croportions of	139 Locomotives speed of 138
Amer can Sile ice Association	129 Machine for drying sewage 131
Answers to correspondents	138 Marble sawing 138
Ant's instinct, th:	132 Marine glue
Are, fin ting the chord of an	133 Meteor, an August
Asymptote, an	138 Meteoric shower, the August 136
Ball dropping through the earth	138 Moon, influence of the
Rel a lacing	123 Vew books and put lightions 136
Billing? what is a	138 Nitrogen of the soil, the 129
Blacking, acid in	139 Museum a new recentific 138 123 New books and put lications 136 138 New books and put lications 136 138 New growth 136 138 139 Patiting an engine 139 139 Patiting rubber belts 139 139 Patents, American and foreign 136 131 Patents, American and foreign 136 136 Patents, Ilist of Canadian 140 136 Patents, official list of 130 131 Patents, official list of 131 131 132 133 134 135
Roats, speed of	130 Painting rubber belts
Bothers ste not hof	13) Patente American and foreign 136
Sone black making	133 Patents list of Canadian 140
Boug ets trom field and garden*.	35 Patents, official list of
Boxes, loose metal	133 Pavement, a new
Brake, applying a	139 Pag ographic processes 133
Bridge, a new Ningara	13: Plaster ornaments, fixing 13:
Caluners*	133 Po ver multiplying 113
Capal improvements, Welland	1811 ower used for lathes, etc 139
Carnon in cast iron and steel	135 Practical mechanism, No. 7* 133
Casks, leaky	139 Printing machine, tabric* 132
Cemens cistern for wine	139 Quicksilver mines in California 130
Charcoal toundery	130 Rain in Connecticut 135
Chassenor as attered, the	136 Rat science vs. alligator strength 134
Chipping*	133 Ratten
City built by one man, a	128 Repolting machine*
Coating a leaky keg	138 R-moving scale from castings 139
Dell nanderang*	131 Root beer 138
Elm trees, dangers of	133 Rotundity of the earth
Emery paper	133 Science, recent advances in 129
Engineers, education of	133 Scribing block, the*
Engineers on Doats	138 Small now marks
E wines self-switching	139 smoke consuming 134
Fillog*	133 Solar bear, differences in 129
Fisher, Ex-Commissioner	135 Specific heat
Fire damp explosions y sound	129 square, the
Flour mili, a great	127 Squirre1's Jeap, a
Fros and artificial at one	138 Steam hammer, blow of 138
Gas we i, a wonderful	130 substroke, quick remedy for 131
Glass. staining	133 sword manu acture in England 135
Give for emery and leather	1.8 Sword polisning 135
Orindiag swords	135 Tun from the skin removing 188
Hammer t et in boilers	138 cangin in new casks
Hardening tools 132,	139 Telegraph, the Brazilian 136
Heat and pressure, comparative	138 rempering brass
Heating by team	139 F. mpering sword blades 13)
Ice houses fires in	138 Tin precinitating 139
Inclined plane, nower on	139 Toba co and the teeth
Ins-cts, preserving	133 Trotting, tast
Inventions patented in England	136 Unionidæ, North American 129
Inventors a chance for	128 Vacuum, permanency of a 133
Iron cast investigations in	139 Pao ographic proce-ses 139 131 Plaster ornaments, fixing 134 131 Plaster ornaments, fixing 135 138 Plaster ornaments, fixing 136 138 Plaster ornaments 138 139 Power for running mill buris 138 130 Power used for lathes, etc. 129 130 131 Power used for lathes, etc. 129 132 Power used for lathes, etc. 139 Practical mechanism, No. 7* 138 138 Practical mechanism, No. 7* 139 138 Practical mechanism, No. 7* 130 130 Practical mechanism 130 Pr
Iron hall	127 Water proofing lines, etc 139
Lactom ter.the	139 Water wheel, improved*134
Lamp black, making	133 Wells, pumping from 139
Latine, co obligation*	120 White Colors on paintings 139
Light of country days the	133 Water wheel mproved* 134 135 Water proofing linen, etc. 139 Water wheel mproved* 134 133 Water wheel mproved* 134 133 Water wheel mproved* 134 131 Walls, pumping from 139 137 white colors on paintings 133 135 Wind, pressure of the 138 125 Wire drawing engines 138 138 Wind, pressure of the 138
Library Coming days, the	AND THE GRANTING CHEMICS

THE LIGHT OF COMING DAYS.

The light of other days—practical, not poetic—was the tallow dip, and, further back, a bunch of moss in a dish of work. Everything that steam can do in such cases it can do; grease. The advance from this primitive illuminator to the gas jet covers a most important stage in the progress of domestic ecotomy. To make the illuminating material distribute itself was a capital etroke of policy. By most people it is regarded as the final stroke in the conflict with the shades of night. But it falls very far short of it.

Before we can truly say that our streets and houses are lighted scientifically, another and more important advance must be made. We must get rid of the offensive and poisonous products, the heat and flickering, the sharp contrasts of light and shade, the needless expense and frequent fires, and the thousand other disadvantages attending the distribution and local combustion of our illuminating material, by distributing instead pure light.

The problem is simple and easily solved. What we want in our rooms is a clean, white light, like diffused daylight. The popular mistake lies in supposing that the light must necessarily be generated where it is used. The remoteness of our natural illuminators ought to teach us the absurdity of such a position.

of material effects. It is obedient to the last degree. You can send it where you will, to any distance, through the crookedest channels, through the darkest passages, and it will emerge undimmed, ready to be absorbed or dispersed as the operator may wish.

It is well known also that there are many ways of producing a brilliant light, much more easily and economically than by carbon combustion in small and scattered flames. Yet, curiously, this familiar knowledge does not appear to have ever been put to practical use in producing a simple, wholesome, agreeable, scientific illumination for public and private buildings. To our children, the old fashioned candle snuffers are unknown, or known only as relics of an antiquated system of domestic economy. It is possible that, to their children, gas pipes may be equally obsolete as articles of household use, light tubes furnished with reflectors and ter- holds, there is a present call for the services of this fleetest, minal radiators taking their place.

The working of the predicted system can be sketched in few words. Given, say, a large hotel to be furnished with artificial light: Instead of having a network of gas pipes leading to the different rooms and to different burners in each room, according to the present method, the light for the entire building would be generated in one place, say in the main ventilating shaft for the utilizing of the surplus heat. The distribution of the light would be effected by means of reflectors, each throwing into its appropriate tube a bundle of rays (made parallel by a lens) sufficiently intense to flood the room to which they were directed with a pure white radiance, which could be turned on or off or graduated by simply pressing a knob or turning a key. In size, the light tubes need be no greater than ordinary gas pipes. Indeed they might be much smaller, since all the light required for the largest room might be transmitted to the reflector as an extremely slender beam. The terminal lenses would close the tube against smoke and dust, which would dim the reflectors at the angles; and by keeping the enclosed air pure and dry, the absorption of light would be inappreciable.

The advantages of this mode of illumination are many and obvious. There would be no poisoning of the atmosphere by local combustion; no scattered flames to occasion fires; no circulation of combustible material to encourage fire, should it happen to break out; children and careless servants would have nothing to handle that could possibly do damage; there would be no misplaced heat; no smoke or odor to sicken or annov; no cross lights or flickerings to hurt the eyes. Besides, the lighting of a house would help to purify its atmosphere, instead of vitiating it as now, if the source of light were placed, as we have suggested, in the ventilating shaft; and, very likely, the economy of the light would be such that means for the instantaneous illumination of the entire house could be maintained at all hours of the night without costing more than our presentimperfect and partial lighting does.

For churches, theaters, and other places of public resort, this method of lighting is specially available and inviting. The source of light might be in an absolutely fireproof vault or chamber, or in a separate building, so that the danger of accidental fires, with their attendant evils, would be reduced to the minimum. Similar advantages would attend its application to shipping. For mines, especially coal mines, it is unapproachable for simplicity and safety. Smoky torches and treacherous "safety lamps" might be entirely abolished, and the deepest pits flooded with white light, without flame tor he shadow of a risk of explosion.

A CHANCE FOR INVENTORS.

While there is reason to doubt the possibility of devising an electric motor capable of doing heavy work as economically as the steam engine, there can be no question that, for light service, a satisfactory electric engine is one of the most widely felt needs of the age.

All that is lacking to meet this want is a suitable battery: in other words, a simple, compact, portable, and, if possible, dry apparatus, capable of generating a steady current of electricity for a considerable period without renewal, capable of standing unused without material waste, yet able to give out its full power on the instant when required, capable of being easily and cheaply kept in working order, free from fumes, and not liable to leak or spill its contents under ordinary circumstances.

The applications which await such a battery are practically innumerable.

Even with the fuming, slopping, troublesome batteries already in use, enough has been accomplished with electric motors to demonstrate the superiority of electricity for light and there are many occasions, domestic and otherwise, where steam power cannot be conveniently employed, where a small electric engine might do the required work quickly, neatly, without heat or risk of explosion, and without calling for special engineering skill or knowledge, the common lack of which must ever act as a bar to the general employment of steam for household service. And though the power obtained may be, in itself, many times more expensive than an equivalent amount of steam power, the advantages attending the use of electricity are so pronounced, the possible saving of time and trouble so great, that, with a generator such as we have described, there would be no hesitation in giving it the preference in thousands of cases where a little power is wanted for continuous work, or where there is occasional need of a small but instant effect.

Take, for example, that almost universal household neces sity, the sewing machine. How immensely would its usefulness be increased by an acceptable means of running it: a motor which would require no winding up, which would not easily get out of order, which would be always safe, always

Every tyro in optics knows that light is the most tractable ready, and perfectly under control! A man who should devise a battery to meet this demand alone would be sure of a fortune.

> But this is only one of a countless number of uses to which such a battery might be put.

> In almost every civilized home, there is water to pump, washing machines to operate, wood to saw, coal to lift, and a multitude of other labors, all of which might be done advantageously by simple electric motors, provided the requisite battery were forthcoming. Besides, there is light to furnish, doors and windows to guard against burglars, errands to run, and accidental fires to report. It is not impossible that the common dwelling house of the future will rival Houdan's in the diversity and completeness of its electrical appliances; yet, without entering the region of speculation or looking beyond the simple daily needs of ordinary houseneatest, and most tractable of servants, sufficient to ensure wealth and renown to whoever shall capture and harness him satisfactorily.

> For light manufacturing purposes, the call is equally urgent. In every workshop where steam is not used, there are presses, saws, lathes, drills, and numberless other present or possible machines, to which electro motors might be profitably applied. For amateur workmen, nothing could be more desirable or more likely to meet with immediate acceptance. Then what an admirable contrivance it would be for driving light wagons or propelling pleasure boats! There would be no fuel to carry, no fire to watch, no possible explosion to fear: there would be no stabling or grooming to pay for, and no food to buy for the hours of idleness. Mr. Bergh ought to offer a premium for the invention, simply for the sake of the animals he loves.

> Where the range of application is so great, it is needless to multiply examples. Our purpose is to suggest, not to demonstrate, the multitudinous uses to which a satisfactory electro motor may be put, and to call the attention of inventors to the certain reward that will come to whoever shall overcome the last remaining obstacle.

A CITY BUILT BY ONE MAN.

History affords numerous instances of the foundation of cities by single individuals, and the beautification and enlargement of portions of the same through the munificence of others; but nowhere, as we believe, is it recorded that any one man from his private fortune has ever attempted the actual construction of a complete town. All the more remarkable, therefore, is the enterprize which for some five years past has been quietly pursued by Mr. A. T. Stewart. a gentleman of whose immense wealth no accurate information has ever been made public. The high rates of taxation and the consequent exprostant rents incident to ownership and occupation of dwellings in New York city have been the means of virtually banishing a large number of persons doing business therein, whose moderate incomes forbid the necessary expenditure, to the adjacent suburban districts. Hence arose a great demand for cheap homes; and as a result, village after village has sprung into existence in Long Island, New Jersey, and in fact at every point within a radius of forty miles of the metropolis.

Mr. Stewart, in view of this constant exodus of the city population, conceived the unique idea of building a model suburban city, where comfortable homes, provided with all modern improvements, could be obtained for a moderate outlay. Accordingly, he purchased a plot of land, ten thousand acres in extent and embracing that portion of Long Island known as Hempstead Plains. This is in a compact tract of about ten miles in length by one mile in width, and nearly a perfect parallelogram in shape. Surveying and staking out the new city followed close upon the acquisition of the ground, and the first work taken in hand was the making of streets and avenues, with pavements, sewers, culverts and conduits, for blocks of buildings yet to be erected. Simultaneous with laying the foundations of the houses, was the commencement of gas and water works, and cf a railroad connecting the city with New York. Unlike the usual course adopted in projecting new towns in the vicinity of the metropolis, no lots were advertised; nor has any attempt been made to dispose of the property, as it is the intention to treat the city as a single house, finishing it first, and selling it subsequently. The New York Sun aptly describes the enterprize as a new city springing up, with no Mayor or Council, no assessments for street improvements, no taxes for water and gas, no entangling alliances or issuing of bonds to secure railroad transportation, no scrambling or grumbling to secure immigrants.

An admirably kept hotel, situated in the middle of a fine garden plot, together with some forty houses, are thus far complete. The latter are located in lots of 200x200 feet and provided with outhouses and handsomely laid out grounds. They rent for from \$250 to \$300 per year on three year leases, and contain every convenience found in the best city dwellings. Work upon this remarkable town, to which the name of Garden City has been given, is rapidly progressing, and we understand that the advantages offered are meeting with a wide popular appreciation.

GERMAN RAILWAYS. -It appears that, in consequence of the increased cost of railway working in Germany, as well as in other parts of the world, the rate of interest realized, on the capital expended on first establishment account, declined last year to 4.4 per cent. In 1869, the corresponding return stood at 64 per cent. An augmentation of 16 per cent in goods rates is required in order to secure an average interest of 5½ per cent on the capital expended.

FIRE DAMP EXPLOSIONS PRODUCED BY SOUND.

The paper recently read by Mr. William Galloway, Inspector of Mines, before the English Royal Society, is a valuable and important contribution, marking, we trust, the beginning of further investigations into the prevention of the accidents and large loss of life in mines, due to explosions of fire damp. The Davy safety lamp has been heretofore considered safe under all c roumstances except when exposed to the action of an explosive current, when the flame might be driven through the meshes of the wire gauze and so cause an explosion. But disasters occurring in British collieries where the lamp was used becoming too frequent to be reasonably ascribed to the existence of the above exceptional conditions, various theories have been suggested; and in cases where no plausible ground for the same could be found, carelessness of workmen appears to have been the general assumption.

In the year 1866, a great explosion, occurring in the Oaks Colliery, happened simultaneously with the firing of a heavily charged shot in pure air. Attention was drawn to the coincidence; and from examination of the reports of the mine inspectors, it was found that shot firing was carried on in seventeen of the twenty-two collieries in which explosions had happened since the date of that above mentioned and the details given prove that shots were fired at or about the time of each disaster.

In 1872 Mr. Galloway conceived the idea that a sound wave, originated by a blown out shot, in passing through a saiety lamp burning in an explosive mixture, would carry the flame through the meshes of the wire guaze in virtue of the vibration of the molecules of the explosive gas; and to test this view, he instituted a series of experiments under the auspices of the Royal Society which adduced perfectly conclusive results.

We find in Nature a record of these interesting trials. The first consisted in directing a slow current of gas and air from a Bansen burner through a sheet of wire gauze inclined at an angle of 70°. Part of the explosive mixture passed through the gauze and produced a flat flame. A glass tube, 3 feet 4 inches long and 31 inches in diameter, was placed horizontally with one end opposite the flame on the same side of the wire gauze, and distant from it about 12 inches. At the other end of this tube, a sound wave was produced by exploding a mixture of coal gas and oxygen contained in bubbles. When the sound wave passed through the tube, the flame was carried through the gauze and ignited the gas in the Bunsen burner on the other side. Paper and other diaphragms, inserted at a distance of 10 feet from the origin of disturbance, ensured that only the sound wave was propagated through the tube.

More elaborate apparatus was then constructed, so arranged that the sound wave of a pistol shot was conveyed through tin plate tubes to a distance of about 20 feet, where it passed through a safety lamp purning in an explosive mixture. The Davy, Clanny, Stephenson, Mueller, and Eivin lamps were all tested, with, however, the results that, while the flame passed easily through the Davy lamp, it passed with more difficulty through the Clanny, and not at all through any of the others.

After this, experiments were made on a larger scale in a sewer, where it was found that 109 feet was the greatest distance a sound wave could be propagated of sufficient intensity to mass the flame, when caused by the discharge of a pistol leaded with 59 grains of powder. The sewer was built of brick, and was 6 feet high by 4 feet wide.

Mr. Galloway's discovery, that, when the vibration of the air which constitutes a sound wave has a certain amplitude, it can transmit flame through the wire gauze of the Davy and Clanny lamps, furnishes an additional argument against trusting the lamps in use among ordinary workmen. It is now almost universally admitted, says the discoverer's paper in conclusion, to be highly dangerous to continue work in an explosive atmosphere; so that safety lamps should be used only as a precaution against possible outbursts of gas, or when work is carried on in the neighborhood of gas that cannot be easily dislodged; it is evident therefore that lamps constructed on the principle of the "safety lantern," such as the Stephenson, Mueller, etc., which are extinguished in an explosive mixture, are far safer than lamps like the Davy and Clanny, which continue to burn under the same circumstances, and are then liable at any instant to have the flame driven through the wire gauze, and communicated to the external explosive atmosphere.

PROCEEDINGS OF THE AMERICAN ASSOCIATION FOR THE ADVANCEMENT OF SCIEMCE.

This association opened, on August 12, its twenty-third session, at Haraford, Conn., under the presidency of Dr. J. L. LeConte, of Philadelphia. Judging from the numbers, as weil as the high standing of the attending members, the meeting bids fair to be one of much interest. The President, in his

OPENING ADDRESS.

said that the past year was noteworthy for four events. The first was the appearance of Coggia's comet, from the spectroscopic examination of which the happiest results may be expected. Already the spectroscope has proven to us that even though the largest of comets should strike the earth no possible harm could ensue. We may learn that our planet has been in fact benefited by occasional collisions and absorptions. The second event is the establishment of the Anderson School, at Penikese, for instruction in Natural History. The facts connected with the organization of this school, and its munificent endowment by Mr. Anderson, Association, read an address on

were briefly rehearsed. The third event of the year is the act of Philadelphia in the establishment of a zöological garden. The last event is the introduction into the United States of civil hospitals built on the plan which is known in every other civilized nation as the American system.

The matters of interest that were to come up before the Association were then briefly summarized, chief among which was the adoption of a new constitution.

The formal opening of the session included a speech from the chairman of the Local Committee, Hon. H. C. Robinson, and a reply by President LeConte. The work of organizing was then proceeded with, and the officers of the various sections elected.

We give below our usual abstracts of the papers thus far read:

Professor H. P. Armsoy, of Millbury, Mass., on the subiect of

THE NITROGEN OF THE SOIL,

said that it has become an important problem in agricultural chemistry to ascertain the source whence plants derive their supply of that element. Lawes, Gilbert, and Pugh showed that the cereals, at least, are incapable of assimilating free nitrogen from the air; and this is probably true of all plants. The author made a series of experiments to throw light upon the loss and gain of nitrogen, the method adopted being to allow organic matter, containing a known amount of nitrogen, to decay under circumstances in which all the nitrogen given off or accumulated could be measured. The results show a loss of nitrogen in nearly all cases. The following conclusions sum up our present knowledge: 1. The loss of free nitrogen during the decomposition of nitrogenous organic matter is generally due to oxidizing action. 2. An increase of combined nitrogen in soil may take place by oxidation of free nitrogen to nitric acid. 3. Some organic substances in the presence of a caustic alkali are able to fix free nitrogen without the agency of oxygen or the formation of nitric acid.

The results of Professor Pliny Earle Chase's communicaticn, on

THE VELOCITY OF PRIMARY UNDULATION,

are that, adopting Struve's constant of aberration, we find that the constant velocity which would account for all the gravitating motions of the solar system is almost, if not ϵx actly, identical with the velocity of light. The well known thermodynamic principles which point to a gaseous structure of the sun seem to be confirmed by this investigation. The following relationship may, perhaps, prove to be some thing more than merely curious: The number of vibrations in the unit of time of the mean thermodynamic rays is very nearly, if not exactly, equivalent to the cube of twice the sun's mass divided by Japiter's mass.

Professor E. T. Cox, State Geologist of Indiana, followed with an account of an ancient stone fort, existing in Clarke county, Ind. It is a relic of the moundbuilders, and presents some peculiar features of construction adapting it excellently for a defensive work.

Professor A. S. Packard, Jr.. read a paper on the

CAVE FAUNA OF THE MIDDLE STATES.

The results show a great uniformity in the distribution of life-more than would at first be expected, though these caves lie in a faunal region nearly identical as regards the external world, and the temperature of the caves is very constant. Still some notable differences occurred.

The basis of life in the caves is without much doubt the living and decaying animals found in them. While 25 to 30 species were known to inhabit our caves, chiefly through the labors of Tellkampf, Cope, Cooke, Dr. Sloan and others, we are now able to add 50 species to the number, which will probably be carried up to 100.

DIFFERENCES IN SOLAR HEAT.

Professor J. P. Langley remarked that there is a variation in both the heat and light, and probably also in the actinic force, of different parts of the sun. The difference is due principally, but not wholly, to difference in atmospheric ab-

It does not appear, as the result of experiments, that there is so great a selective absorption of heat, in the lower regions of the sun's atmosphere, that, when rays come from the edge of the disk and pass through a greater proportional thickness of his atmosphere, the heat is filtered from them and the light allowed to go through. We find that the heat falls very rapidly toward the edge as to indicate a much greater thinness, of the solar chromosphere, than has been hitherto admitted. We appear to have been led to the conclusion that there is a local obscuration over the spot, very remarkable both in degree and kind.

Professor E. S. Morse, in a paper on the

NORTH AMERICAN UNIONIDÆ

explained why the unios or fresh water mussels are so much more abundant in the United States than in Europe. He emphasized particularly the fact that most fresh water families of mollusks were closely related to those families in the sea which survive the admixture of fresh water, and that numerable, but we shall not rest till they are overcome. We commonly occur between high and low water marks.

Professor LeConte gave an interesting account of the rite of cremation as practiced among the Yuma Indians, and noted among other proceedings the removal of the eyes of the deceased, which were put on pointed sticks and held out toward the sun. This indicates a feeble remnant of the widely diffused sun worship of former times.

Professor Lovering, President at the last meeting of the

RECENT ADVANCES IN SCIENCE.

Wheatstone, he said, by a revolving mirror, determined the velocity of electricity, the duration of electrical discharges, and the duality in the direction of the transmitted disturbance. Fedderssen, and more recently our own associate. Rood, repeated his experiments. Indirectly the velocity of electricity thus ascertained (and the greatest known except that of gravitation) has been tested by signals through long lines of land and ocean telegraph, giving a lower figure than that of Wheatstone. But the anomaly is due to a misinterpretation. That electricity moves through a quarter of a mile of wire at the rate of 288,000 in a second is not evidence that it would move over 288,000 miles in one second. Electricity has no velocity in the ordinary sense. The transmission of the electrical disturbance is proportional to the square of the distance to be traveled; therefore the velocity varies with the length of the journey.

Had the results of Ohm been sooner heeded, Science would have long ago been materially advanced. Arago, making use of Wheatstone's method, proved exper mentally that the velocity of light was greater in air than in water, giving a fatal blow to the corpuscular theory of light and establishing the undulatory theory. The mean of the two values obtained for the velocity of light in the experiments of Fizeau and Foucault, comes very close to the astronomical estimate. Comu has repeated Fizeau's experiment, eliminated its errors, and brought it into accord with Foucault.

Foucault's experiments intensified the doubt that astronomers had long entertained as to correctness of the received distance of the sun. The "black drop" in the transit of Venus has been found the basis of uncertainty. Mr. Stone, an astronomer, has examined this source of error, and, by calculations that givedue weight to this source of discrepancy, has suddenly brought about a reconciliation between the experiments of Cornu and Foucault, the motions of the moon and the transit of Venus, which is as perfect as it is surprising.

In reviewing the advances of natural history, Professor Lovering spoke of the discoveries in that science made by Maupertuis and Lamarck, and considered them in connection with the nebular hypothesis as originated by Laplace and carried forward by the clder Herschel. The fate of the nebular hypothesis is as yet uncertain, but it will answer the purposes of Science till a better theory is brought forward.

The motion of the fixed stars involves a most interesting inquiry. A motion has been observed, absolute in the case of the sun, and capable of estimate in the different stars as fast as their distances are determined. Here again spectroscopy has come to our aid. The alteration of wave lengths of light, by the motion of the observer or the object observed, has helped and is helping to solve this problem. This discovery was then historically reviewed, going back to the discovery of the velocity of light by observations on the calculations of Vogel and Huggins on the displacement of star spectra, which are to be received as somewhat doubtful approximations. There is, too, the possibility that the misplacing of the lines of sodium, lydrogen, and other elements may be due to conditions different from any we know on earth in the gaseous atmospheres of the stars.

The observations of Huggins on star drift open a new series of questions, and may possibly throw discredit upon the accepted estimates of star distances, made independently by Struve and Argelander. Van der Willigen, in the present year, has published a well considered memoir on the fallacies which he regards as vitiating the conclusions of Huggins. Except under certain improbable conditions, he shows that the motion of the luminary will not interfere with the time of oscillation. If this be accepted, the supposed motion of the stars must receive another interpretation. On the other hand, if the motion of a luminary is ascertained, and it is found to accord with spectrum displacement, the mathematical theory will have to be recon-

Professor Challis, in an elaborate work, has discussed the interplay between ether and atoms, and the theory may now be regarded no longer as a speculation, but as a physical reality, with substantial mathematical supports. He does not yet claim full mathematical proof, but his work is a guide post that unmistakably points the way. In one respect the theories of Le Sage and Challis coincide: the driving storm of atoms must come from outside the world of stars; the universe is not even temporarily automatic, but must be fed continuously by an agency external to itself. Our Science thus is not a finality.

The law of conservation of energy, the child of the cor relation of physical forces, was then considered in a brief historical review. Physical science can only assert that it possesses no evidence of the destruction of matter. We have no conception of inert matter or disembodied force. All we know of matter is its pressure and its motion. If it could be shown that all the phenomena displayed in the physical world were simply transmutations of the original energy existing in the molecules, physical science would be satisfied.

The great problem of the day is how to subject all physical phenomena to dynamical laws. The obstacles are inapplaud with good reason the brilliant results of experimental research, but mathematical analysis, with its multitudinous applications, is the only key which will fit the intricate wards in the treasury of Science.

A CORRESPONDENT, C. R., says: A worn out watch key can be made as good as new by simply filing off about $\frac{3}{16}$ of an inch of the end, as the socket is usually twice as deep as the post of the watch is high.

A PORTABLE RAILWAY,

We give herewith two illustrations representing a novel portable railway, lately devised in France by M. Corbin. The invention is one having a wide range of applications, since it may be employed in any locality about which it is desirable to transport masses of bulky material. Our engravings, which we extract from the Moniteur Industriel Belge, show the railway in use in a brickyard and also in a harvest

dinal pieces joined by cross bars, and made in lengths of a size to be easily transported. These are laid in position wherever required, and serve as ways for the trucks, which are nothing more than rectangular platforms, having a pair of small wheels at one end and an attaching apparatus at the other. A number of these vehicles are joined together to form a train. In brickyards the bricks are piled directly upon the platforms, as shown in the engraving. In the gathering of agricultural products, baskets are employed, which are carried to various pertions of the field, and thence taken to the trucks for transportation.

The inventor says that, with ten trucks and twenty baskets, half of the latter being constantly in use, four workmen can pull and transport, to a distance of 800 feet, 40 tuns of beets or like vegetables in a day. One

man, he adds, can easily draw the ten loaded trucks, with over a tun of contents, along the ways.

The railway is excellently adapted for transporting material over soft or plowed ground, and might be used in all operations requiring the removal of stone and earth. With the aid of a horse, a still larger number of trucks than above mentioned may be moved at once.

--Foundery Charcoal.

The part which the charcoal plays in the molds is to give porosity and facilitate the escape of the gases and steam caused by the molten metal. There are three sorts in use in French founderies, known as mineral charcoal, vegetable charcoal, and stove charcoal. The first of these is made from coal finely pulverized, and is mixed with the sand used for casting pieces of small dimensions and little thickness; these molds are called green sand molds. But all sorts of coal are

not equally good for the purpose; some kinds give a white appearance to cast iron, and produce on the surface, and chiefly at the extremities of the castings, rough spots which the file will not touch, and which have the appearance of having been run at too low a heat. M. Mailfert has tried many kinds and finds that gras or bituminous coal is the best, and says that, when used in smull quantities and finely sifted, its action is perfect, and it gives to the casting that bluish luster which is highly esteemed.

The vegetable charcoal is made from carefully selected wood, burnt in a special manner. The principal quality required in it is that it should not catch fire, and it is used principally for powdering the surface of the mold so as to prevent the contact of the molten metal with the green sand. It is reduced to such impalpable

gives it a surface almost as brilliant as glass; it is called gras or fat charcoal, a quality derived from the mode of burning, and it will neither roll before the trowel or spatula nor stick to it.


Stove black is used for the same purpose in the case of large castings, as the other kind will not bear excessive heat. This is simply mixed with water and applied rather thinly. A thick coating is not considered good.

The Remarkable Quicksilver Mines of Colusa County, Cal.

The Elgin mine is as yet undeveloped, but the richness of the prospect is self-evident. Everywhere seams of the richest ore are revealed to view, and ere long it will turn out to be one of the richest mines in that vicinity. The Elgin company opened their mine about six months ago, and have now

a force of ten men, together with a retort, from which they run four flasks per week. They are busily engaged in running tunnels, and ere long we will hear of a big strike for the Elgin. This mine is under the superintendence of J. Mel bourne. While we were present, they ran off a retort of $34\frac{1}{2}$ per cent ore.

The Abbot in richness is undoubted. Ten experienced miners are continually employed in extracting furnace ore, and the work goes on night and day. They are now busily pre-The track used is of wood, and consists simply in longitu- | paring to build a furnace at a cost of \$10,000.



PORTABLE RAILWAY IN A BRICKYARD.

the eye glances, and from this mine very little waste rock is hight; again, to a width of 7 feet 3 inches, and, finally, they extracted. The Buckeye runs a force of twenty eight men steadily, and retorts weekly fifteen flasks of quicksilver. A flack is considered worth \$100.

The Empire is a new and rich prospect, struck but a month ago. The value of this mine is in the small amount of labor necessary to work it, it being all clay soil, composed of magnesia, lime, and cinnabar.

The mines in this section of our county excel all we have seen in richness. The very best ores, which will average 30 per cent, are found on the surface of the hills.

A WONDERFUL GAS WELL.

We cannot forget, says the Colusa Independent, to make mention of the gas fire which issues from the mountain in close proximity to the Elgin mine. The side of a hill is all ablaze,

The construction of the station was commenced in February, 1872, and necessitated the removal of a large area of old buildings that were alike unsightly and unsavory.

The works were designed by Mr. W. Mills, C. E., engineerin-chief of the London, Chatham, and Dover Railway.

The station works commence at Ludgate railway bridge, and extend for the low level through lines to a point on the north side of Holborn Viaduct, on which the low level station is situated, with entrances from the viaduct and from Snow hill. At the end of the Ludgate bridge the four lines

of the Chatham Company diverge, two lines being carried to the high level terminus, at which they spread out to seven lines, and an engine line. Two lines descend by the low level to the Metropolitan underground system. The rails at the bridge are 59 feet above Ordnance datum; at the platform they are 4 feet higher. The ascent is by a gradient of 1 in 100 for 400 feet; thereafter the rails are level for about 900 feet. The descent to the low level is by a gradient of about 1

One of the remarkable features of the works is the extraordinary strength of the piers and girders that bear the west end of the superstructure that faces the Via duct. The piers that carry girders have first of all beas of concrete about 7 feet thick resting upon the London clay. The foundations are 19 feet by 16 feet at the base and are built first of beds 2

The Buckeye is the best developed mine in this region. | feet thick, of gault brick. diminishing upwards to the di-Seams of the richest cinnabar are plainly visible wherever mension of 11 feet of Staffordshire blue brick for 4 feet in are contracted to the massive stone piers of 3 feet 9 inches on the side. There are five of these piers in all; they and the girders are so constructed and placed as to admit of a future widening of the road by the addition of other two lines of rails. The box girders that carry the end of the hotel above are 5 feet by 3 feet 9 inches dimensions, and weigh each about 45 tuns. The extreme length, supported in the center, is 74 feet; the maximum span is 30 feet continuous. The girders—which weigh about 400 tuns in all—were placed in their respective positions without any interruption to the


> The high level station is about 750 feet in length by 137 feet in width. The roof, in three bays, is on lattice girders, and supported upon three ranges of columns of twelve each,

> > 21 feet high. There are ornamental iron spandrils at the heads of the columns. The angularities of the station area are covered in with lateral Paxton roofs. The cab approach is by a winding entrance after the manner of Charing Cross station, from Farringdon street and Bear lane; the exit is by the front from the arrival platform to the viaduct. Lifts are provided at convenient points for the interchange of luggage between the high and low level platforms, between which excellent communications are also provided for passengers. The ground floor of the front building is appropriated to booking offices, etation mas ter's office, waiting rooms, restaurent, and other accommodation required for the traffic. A communica tion is open with the hotel at the east end of the cross platform. The main front building has a façade 235

to the station, with a range of arched openings to the street. It is roofed with transverse arches, filled in with white glazed tiles, and, for the carriage way, paved with Charley Forest 3 inch cubes, with a foot pavement along the inner sides and the ends of the court. A massive trussed cornice is carried along the front over the arched openings, which are closed at the bottom by a balastrade. Gas lights, with an ornamental wrought iron railing, will be fitted on the coping of the balustrade. Ornamental pateras are introduced in the spandrils of the arches.

The station roofs give abundant light by the broad belts at the ridges that are filled with 21 oz. rolled plate glass. Appliances for ventilation by louvre openings are also very com-

The arches beneath the high level station are utilized by the Company for stables.



PORTABLE RAILWAY IN A HARVEST FIELD.

powder that the spatula used for spreading it in the mold | and has been so for eight years, when fire was communicated, | feet long, of which 182 feet by 29 feet is a covered fore court to the gas which emitted, by M. G. L. Eaton, and has been burning steadily ever since. This accrues enormously to the richness of the Elgin, as they can run their furnace with little or no expense. An escape is now taking place of 125 cubic feet, sufficient to run a dozen furnaces.

This portion of our county abounds in quicksilver wealth, and those owning mines will at first have to encounter diffi culties, but ere long they will overcome the hardships of developing their mines; and in all experience with regard to mineral wealth, Colusa has the richest.

Holborn Viaduct Station, London.

This commodicus station is at once an important addition to the railway accommodation of the city of London, and one of the most notable among the many remarkable transformations that have occurred.

FABRIC PRINTING MACHINE.

We present herewith an engraving of a machine for printing textile fabrics in eight colors, the invention of Herr C. Bialon, of Berlin, Germany. It is of the form known to calico printers as a perrotine, a term used to distinguish those presses in which the printing is effected by flat forms which produce an embossed design, thus imitating the work of hand printing. Engineering, from which we copy the illustration, describes it as follows:

 $a_1 a_2 a_3 a_4 a_5$ are the forms, fastened to iron supports, which are carried by the pressure bars, $b_1 b_2 b_3 b_4 b_5$. These latter execute an interference motion, which, as may be examined in the case of the pressure bar, b_1 , is produced by the two crank pins, c and d-of which c makes twice as many revolutions in a given time as d,—by the joint levers, e and f, and the stay or frame, q. Through the rotation of the crank pins, c and d, the forms are at first fully drawn back, while, by means of a special combination of levers, all the color plates, h, are placed between the forms, $a_1 a_2 a_3 a_4 a_5$, and the printing tables, i_1 i_2 i_3 i_4 i_5 . The color plates are flat cast iron plates covered with an elastic material, upon which color is transferred while passing the color rollers, k_1 k_2 k_3 $k_4 k_5$. The printing tables, which are also covered with an

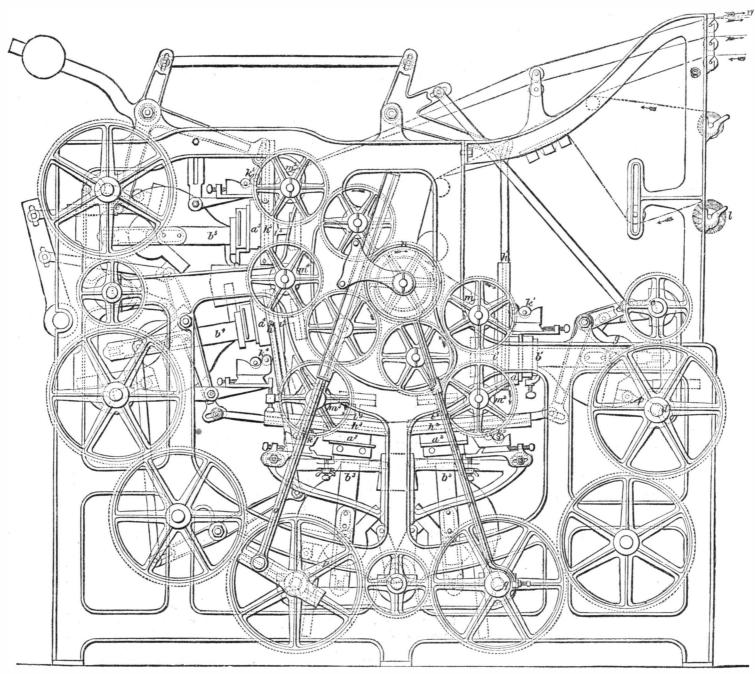
and the wheel, p, but only in the direction indicated by the arrow, the wheel, n, not being moved when the rack is drawn back; this effect is attained by transferring the motion by means of a ratchet with wheel and brake. In order to shift the stuff exactly as much as required by the width of the form, the rack has to be adjusted for each width, and the position of the draw pin of the former, with respect to the center of the wheel, p, has to be altered accordingly, for which purpose the sliding piece is provided with a scale.

By a special contrivance it is rendered possible to cause each form to strike the stuff on one and the same place twice successively, after having taken up color in the intermediate time. This is accomplished by throwing the guide motion out of gear between the first and second print, whence the stuff remains in the same position during the two impressions. For this purpose the shaft, q, carries in front of the spur wheel an eccentric, which transfers during one revolution of the shaft, q, an oscillating motion to the lever, r, with its fulcrum at s, while at the following revolution the lever is kept in its position. In this manner the short arm of the lever, r, moves a conical slide, disengaging the trigger or catch which transfers the motion from the main guide wheel, n, through the spur wheels to the needle rollers, whence elastic material, serve as a support for the stuff during the the latter are prevented from rotating. If the lever, r, passes operation of the printing. The stuff to be printed is rolled back again into its original position, the guide again follows nanum down the man's throat; and in a very brief time, the

and thence is lifted by elevators so as to flow into the machine. This is composed of a floor of iron heated by a fire under the feeding end. On the floor is a frame carrying a series of transverse scrapers which are so arranged as to revolve and scrape the bed. Their construction is also such that from each scraper, at its return stroke, a portion of the sludge is passed to the next scraper; so that the material travels the length of the floor, and emerges dry and pulverized. The heated air passes first under the floor and then over it. The machine is self-feeding, self-acting, and easily adjusted; it requires very little power to work it, and produces from three to four tuns of dried manure per day of twenty four hours, with a consumption of one tun of common slack coal.

QUICK REMEDY FOR SUNSTROKE.

Thirty or forty years ago, when our cities were not so crowded with ignorant laborers as now, and when ice water was almost unknown, there were but few cases of sunstroke. Yet, occasionally a native farm hand in the having field would get overheated and chilled, and become senseless. A good doctor of that period used to use the following simple remedy in such cases, and never failed to restore the sufferer: As soon as possible, he poured a teaspoonful of lau-



IMPROVED FABRIC PRINTING MACHINE.

off the beam, l, and passing over one stretching roller, three | the action of the rack. This arrangement facilitates finish- | sweat would start out and the man begin to revive. The stretching bars, and a wooden guide roller, is carried by ing heavy stuffs, of which large surfaces have to be printed means of the needle rollers, $m_1 \ m_2 \ m_3 \ m_4 \ m_5$, over the printing tables, passing out of the machine at w, and being then led off to a drying apparatus. With a further rotation of the crank pins, the pressure bars advance so far only that the forms touch the color plates, the embossed designs of the former thus being caused to receive color from the latter. The pressure bars, $b_1 \ b_2 \ b_3 \ b_4 \ b_5$, are now withdrawn with the form covered with color, while the color plates pass back in the meantime to the coloring apparatus, where they receive a fresh supply. Another rotation of the crank pins advances the forms close to the printing table, and presses the design covered with color upon the stuff in front of the printing tables. After this operation the forms are drawn back, the color plates are again placed between the forms and the printing tables, and the same operations are repeated during the following rotations of the crank pins.

During the time the coloring plates are moved up and down again, or, in other words, during the time in which the forms are not in contact with the stuff, the latter advances as much as the width of the form (length of guide), so that the next impression takes place close behind the one previously executed. The stuff is moved forward by means of the guide mechanism, while the five needle rollers, $m_1 m_2 m_3 m_4 m_5$, are moved by means of spur wheels gearing into the main added, and precipitation takes place in large tanks. The guide wheel, n; this latter is put in rotation by the rack, o,

uniformly with color, in a clear and proper manner.

These machines are constructed for one, two, three, four, and five colors, and nearly 500 of them have been supplied to Germany, Switzerland, Austria, Russia, England, and this country. They are preferred to the cylinder printing machines, on account of the flat forms being considerably cheaper to produce than the engraved copper rollers of the cylin der machines, and on account of their being readily worked by manual power, while the cylinder printing machines require steam or other motors.

SCIENTIFIC AND PRACTICAL INFORMATION.

MACHINE FOR DRYING SEWAGE.

In preparing town sewage so as to render it available for fertilizing purposes, the most difficult part of the precipitation process is the drying of the deposit after the super fluous defecated water has been allowed to run off. Messrs. Milburn & Co., of Hatcham Iron Works, England, have, we learn from Iron, recently introduced a new machine for this purpose, which has given excellent results. The General Sewage and Manure Company of Whitby use the apparatus as follows: The sewage is first strained, then mixed with a chemical solution and partially defecated. Milk of time is precipitate drawn off from the latter goes to drying rooms,

quickness with which laudanum produces perspiration is remarkable.

A NEW NIAGARA BRIDGE.

Surveys are now in progress for a new bridge to cross the Niagara river just below Black Creek. The structure is erected in the interest of the Canada Southern Railroad in order to render that line independent of the present single track bridge, and also to allow its trains to go around Buffalo instead of passing through the city at slow speed. Suitable branch roads, connecting with the Erie and Central lines, will be built to carry out this purpose. The new bridge is to have a double track and double carriage, and will be completed, it is expected, in August, 1875.

THE WELLAND CANAL IMPROVEMENTS.

Canada is evidently omitting no effort in her plans for diverting our Western trade through her highways. The improvements now contemplated upon the Welland Canal include an entirely new and separate canal from Marlott's Pond, above Thorold, to Port Dalhousie; while from the Pond to Lake Erie the old work will be enlarged. The new line will be a trifle shorter than the old one, and will have one lock less. The average depth of water will be fourteen feet, so that, as regards the capacity of sailing vessels and propellers, Lake Ontario will be placed on a par with Lake

Correspondence.

The Ant's Instinct. To the Editor of the Scientific American:

I sailed from Philadelphia in the winter of 1859, having on board a cargo of lumber. After being at sea some ten days or more. I discovered that we had on board a large number of passengers, ants and cockroaches. Going through the cabin one evening, our colored steward said to me, "Cap'n, jes' look a hea'h." He was standing in the pantry door with a lamp in his hand. On looking into the pantry, I discovered on the lower shelf a number of large black ants in a huddle, and a half dczen by themselves, and on the opposite side of the shelf was some sugar which the ants did not seem to notice, which caused me to wonder; the reason, however, soon became apparent. A cockroach made his ap pearance and went for the sugar; and the group of ants went for him, and, before he fairly got a taste of the sugar, they had him down and killed him in less than a minute; then the six that stood apart from the rest advanced, took up the dead cockroach, and bore him off the field. The others remained on the watch, and as soon as another appeared they all pitched in and made short work, as before. In the meantime, the pall bearers had returned and took this one off the field, as they had done the other. I watched until I saw this enacted a half dozen times, and it was done as regularly as it could have been by men. The ants kept

Cockroaches do not seem to be at all warlike, but raid about in quest of something to subsist on. But as the ants do not believe in the moiety system, they went in for total annihilation, and had everything their own way.

on killing the cockroaches until they had entirely cleared

Stratford, Conn. TRUMAN HOTCHKISS.

Hardening and Tempering Tools.

To the Editor of the Scientific American:

them out, which took but a short time.

I desire to say a few words in rejoinder to Mr. Rose's reply to my communication on "Hardening and Tempering Tools," as he attempts, I think, to place me in a position very far from what is warranted by my letter.

To be satisfied to consider the points adduced by me as something of the chemistry of metallurgy, of an abstruse nature, and not sufficiently practical to come within the scope of his articles, is for Mr. Rose to decide for himself. I am of the opinion, however, that a majority of your readers will regard these points as eminently practical; and that their observation, in the successful tempering of any cutting tool, is of very great importance. I entertain the opinion, too, that our average American mechanic will not think it something beyond his capacity to comprehend, when he is told that the color produced upon the polished surfaces of steel is due to the formation of a film of oxide, or when he is instructed as to the escential conditions governing its formation, when it is taken as a guide to him in producing a required temper in a tool he is to use.

Mr. Rose would seem to make it appear that I advocate the rapid drawing of the temper, whereas I distinctly caution the operative against it, when I say: "In drawing the temper of such a tool, the operative should be taught to be as careful as possible to dip it about far enough, and a sufficient length of time, to require a moderate time only to bring the proper color; not too quick, as that would defeat his object by causing the gradation of softness from the cutting edge upward, which must necessarily be the result in this method, to be very sudden, and will leave an extremely small fraction of the chisel's length sufficiently hard for his purpose." Again, the "few seconds" he quotes from me, as representing the proper time to elapse in drawing the temper of a cold chisel, will appear as not at all acute on his part, if indeed fair, when it is plain that, when using that expression, I was merely making instance of the prevailing malpractice of the shops. It will be seen, also, that I have entirely agreed with him as to the objections to hastening the drawing of the temper over a fire, and recommend, particularly, that such hastening be done under circumstances which will insure free access of the air to the surfaces. If Mr. Rose is content to accept any process which predicates the temper upon the color of the film, and which at the same time excludes the air from the surfaces upon which the film is to form, as instanced in the sand bath, he is welcome. The fact is that the time taken in the formation of the film of oxide, as well as the free access of the oxygen of the air to the surfaces, are very important points, and, moreover extremely practical; and Mr. Rose will do well not to ignore JOHN T. HAWKINS.

62 Cannon street, New York city.

[For the Scientific American.]

SPECIFIC HEAT. BY RICHARD H BUEL.

It is well known, as a metter of fact, that the amounts of beat contained in equal weights of different substances vary greatly. For instance, the amount of heat required to raise the temperature of one pound of water from 32° to 212° Fah, will raise the temperature of about 30 pounds of mercury through the same range. The reason for this fact is not known; but there are several explanations given, the most generally received being that which is based on the modern theory of heat. A short description of this explanation may not be uninteresting. Experience teaches that every known substance is divisible; but it seems reasonable to suppose that if the division be continued far enough, the ultimate particles will at last be reached, which cannot be

subdivided without losing their properties as parts of the given substance. These ultimate particles are called the molecules of the body; hence a molecule may be defined as the smallest particle of a body which possesses all the properties of that body. The molecule may be broken up into its constituent elements, by some chemical process, and the particles obtained by the decomposition of the molecule are called atoms. It is supposed that the volume of a molecule is about two billionths of a cubic inch, or 0.000,000,002 cubic inches. A molecule of hydrogen is supposed to contain two atoms, so that the volume of the hydrogen atom would be one billionth of a cubic inch, and its weight, one hundred and thirteen thousand three hundred and sixteen nonillionths or 0.000,000,000,000,000,000,000,000,113,316, of a grain. Accepting this result, the weights of the atoms of other elements can be found by multiplying the weight of the hydrogen atom by the atomic weight of the given element. The reader who desires to learn more, in regard to the measurement of molecules and atoms, will find the subject clearly treated in "The New Chemistry," by Professor J. P.

Now it is supposed that the amount of heat, required to raise the temperature of an atom through a given range, is the same, whatever the nature of the atom may be; and hence, as the weights of atoms of different substances vary greatly, the amounts of heat necessary to increase the temperatures of given weights of different substances must also vary. It has not been proved by experiment that the amounts of heat do vary precisely in accordance with the atomic weights of different substances; but the agreement is sufficiently close to justify the presentation of the theory as a plausible explanation. The amount of heat, expressed in British thermal units, required to raise the temperature of one pound of a substance one degree on Fahrenheit's scale, for various elementary and compound substances, will be found in the accompanying table. These numbers represent the specific heats of the different substances, and are generally the values as determined by Regnault. The specific heat of a substance varies with the temperature, and the values given in the table are those for ordinary temperatures. In the case of gases, they are supposed to be in such a condition as to conform sensibly to the laws affecting perfect gases.

If the specific heat of an alloy at ordinary temperatures is required, it may be found, with sufficient accuracy for most purposes, by the following rule:

Multiply the specific heat of each metal in the alloy by the percentage of weight of that metal, add the several pro ducts, and divide by 100.

Example: What is the specific heat of an alloy containing, by weight, 46.73 per cent of lead, and 53.27 per cent of tin 9Answer: Specific heat of lead 0.03065

Multiply by 1.432Specific heat of tin 0.05623Multiply by 53.27 2.996 Add 1.432Divide by 100 4.428 0.04506Specific heat of alloy

The specific heat of water given in the table is for water at or near the temperature of maximum density. To find the specific heat at any other temperature:

Subtract 39 2 from the given temperature, square the difference, multiply it by three hundred and nine billionths, and add the product to unity.

Example: What is the specific heat of water at 90° Fah.

Given temperature Subtract 39.250.8 Square of 50.8 Multiply by 2580.64 0.000000309 0.001006 1.000000 Add

Specific heat of water at 90° Fah. 1.001006

With these explanations, the table will probably be found sufficiently complete for general practice.

TABLE OF SPECIFIC HEATS, SHOWING THE NUMBER OF UNITS OF HEAT REQUIRED TO RAISE THE TEMPERATURE OF ONE POUND OF A SURSTANCE ONE DEGREE FAHRENHEIT

ONE POUND OF A SUBSTANCE O	NE DEGREE FAHRENHE	IT.
Air 0.23740		0 11990
Alcohol (liquid) 0.61500	" zinc	0.13618
" (vapor) 0 45340	Chlorine (gas)	0.12100
Aluminium 0.21430	Chromium	0.12000
	Cobalt	0.10730
Anthracite coal 0.20100	Copper	0.09515
Antimony 0 05077	Corrosive sublimate	0.06889
Aragonite 0.20850	Corundum	0.19762
	Diamond	0.14687
Benzine 0.45000	Ether (liquid)	0.50342
Bismuth (solid) 0.03084	" (vapor)	0.48100
	Galena	0.05088
	Glass	0.19766
	Glucinum	0.23080
	'Gold	0.03244
Bromine (liquid) 0.10700	Graphite	0.20083
" (gas) 0.05550	Hydrochloric acid	0.18450
	Hydrogen	3.40900
Carbonic acid 0 21630		0.47400
" oxide • 0.24500	Iceland spar	0.20858
Chalk 0 21485	Iridium	
Charcoal 0.24150	Iodide of mercury	0.04197
Chloride of barium 0 89.570		0.08191
" calcium 0.16420	", " silver	0.06159
" lead 0 06641	Iodine (solid)	0 05412
" magnesium 0·19460	" (liquid)	0 10822

9	Iron 0.11380 Rhodium 0.05803	
4	Iron pyrites 0.13001 Ruthenium 0.06110	,
	Lead (solid) 0 03065 Salt 0 17295	
3	" (liquid) 0.04020 Sappi ire 0.21737	,
-	$ \text{Lithium} \dots 0.94080 \text{ Selenium} \dots 0.07446 $,
)	Magnesium 0·24990 Silica 0·19132	
,	Manganese 0 12170 Silicon 0 17740	,
	Marble 0·20989 Silver 0·05701	
1	Mercury (liquid) 0.03332 Sodium 0.29346	,
,	" (solid) 0.03192 Steam 0.48050	į
3	Molybdenum 0.07218 Steel 0.11750	
,	Nickel 0.11080 Sulphide of carbon 0.15700	
,	Niobium 0.06820 " zinc 0.12813	
	Nitrate of sodium 0.27821 Sulphur (native) 0.17760	,
	" silver	
	Niter 0.23875 " (liquid) 0.23400	
٠	Nitric oxide 0.23150 Sulphuric acid 0.34300	
.	Nitrogen 0 24380 Tantalum 0 04840	
. 1	Nitrous oxide 0·22380 Tellurium 0·04737	
	Oil of turpentine (liq'd) 0·46727 Thallium 0 0.8355 """ (yapor) 0·50610 Thorisum 0·05800	
1		
1	Olefiant gas 0.40400 Tin (solid) 0.05623	
۲	Olive oil 0.31000 " (liquid) 0.06370	
	Osmium 0.03113 Tungsten 0.03342	
1	0xygen	
J	Palladium 0.05928 Vanadium 0.08140	
'	Petroleum 0.46840 Water 1.00000	
3	Phosphorus 0.18870 Wood spirit 0.64500	
l	Platinum 0.03243 Zinc 0.09555)
7	Potassium 0·16956	
	· · · · · · · · · · · · · · · · · · ·	

Cast Iron---Interesting Investigations.

The fact that solid plates of cast iron may be made to float upon molten iron has been explained by the hypothesis that molten iron was denser than solid iron. At a recent meeting of the Royal Society, Mr. Robert Mallet read a paper, the object of which was to show that the evidence is insufficient, and that, with respect to cast iron and to the basic silicates constituting iron slags, the allegation of their expansion in volume, and therefore their greater density when molten than when solid, is wholly erroneous. The determination of the specific gravity in the liquid state of a body having so high a fusing temperature as cast iron is attended with many difficulties. By an indirect method, however, and operating upon a sufficiently large scale, the author has been enabled to make the determination with considerable accuracy. A conical vessel of wrought iron of about 2 feet in depth and 1.5 feet diameter of base, and with an open neck of 6 inches in diameter, being formed, was weighed accurately, empty and also when filled with water level to the brim: the weight of its contents in water, reduced to the specific gravity of distilled water at 60° Fah., was thus obtained. The vessel being dried was now filled to the brim with molten gray cast iron, additions of molten metal being made to maintain the vessel full until it had attained its maximum temperature (yellow heat in daylight) and maximum capacity. The vessel and its contents of cast iron, when cold, were weighed again, and thus the weight of the cast iron obtained. The capacity of the vessel when at a maximum was calculated by applying to its dimensions at 60° the expansion calculated from the coefficient of linear dilatation as given by Laplace and others, and from its range of increased temperature; and the weight of distilled water held by the vessel thus expanded was calculated from the weight of its contents when the vessel and water were at 60° Fah., after applying some small corrections.

We have now the elements necessary for determining the specific gravity of the cast iron which filled the vessel when in the molten state, having the absolute weights of equal volumes of distilled water at 60° and of molten iron. The mean specific gravity of the cast iron which filled the vessel was then determined by the usual methods. The final result is that, whereas the specific gravity of the cast iron when cold was 7.170, it was only 6.650 when in the molten condition; cast iron, therefore, is less dense in the molten than in the solid state. Nor does it expand in volume at the instant of consolidation, as was conclusively proved by another experiment. Two similar 10 inch spherical shells, 1.5 inches in thickness, were heated to nearly the same high temperature in an oven, one being permitted to cool empty as a measure of any permanent dilatation which both might sustain by mere heating and cooling again, a fact well known to occur. The other shell, at a bright red heat, was filled with molten cast iron and permitted to cool, its dimensions being taken by accurate instruments at intervals of thirty minutes, until it had returned to the temperature of the atmosphere (53° Fah.), when, after applying various corrections, rendered necessary by the somewhat complicated conditions of a spherical mass of cast iron losing heat from its exterior, it was found that the dimensions of the shell whose interior surface was in perfect contact with that of the solid ball which filled it were, within the limit of experimental errors, those of the empty shell when that also was cold (53° Fah.), the proof being conclusive that no expansion in volume of the contents of the shell had taken place.

It is a fact, notwithstanding what precedes, and is well known to ironfounders, that certain pieces of cold cast iron do floaton molten cast iron of the same quality, though they cannot do so through their buoyanry. As various sorts of cast iron vary in specific gravity at 60° Fab., from nearly 7.700 down to 6 300, and vary also in dilatability, some cast irons may thus float or sink in molten cast iron of different qualities from themselves through buoyancy or negative buoyancy alone; but where the cold cast iron floats upon molten cast iron of less specific gravity than itself, the author shows that some other force, the nature of which yet remains to be investigated, keeps it floating; this the author has provisionally called the repellent force, and has shown that its amount is, cateris paribus, dependent upon the relation that subsists between the volume and "effective" sur-

all such part of the immersed solid as is in a horizontal plane, or can be reduced to one. The repellent force has also relations to the difference in temperature between the solid and the molten metal on which it floats. The author then extends his experiments to lead and solidified iron furnace slag, with analagous results.

WHY SOLID IRON FLOATS IN MOLTEN IRON.

Two explanations, says Dr. Vander Weyde, are given of the floating of solid iron in molten iron. The first is that the iron expands in solidifying, as water does, and that therefore solid iron when heated is specifically lighter than liquid iron, and floats upon it as ice floats upon water. This supposition, however, is incorrect, inasmuch as it is based upon an erroneous assumption. Iron does not expand in solidifying, a fact of which any one may convince himself by brief observation in a foundery. The fact is just the reverse; the metal shrinks during solidification, after having been cast in a mold. By casting, for instance, a long piece in a vertical mold, the solidified piece will not fill the mold to the top, as did the liquid iron. The explanation given by Dr. Van der Weyde himself is that the iron is surrounded by a film of air adhering to it, which repels the molten iron and prevents contact; on which account the solid piece displaces more liquid metal than its own weight amounts to, and consequently it floats.

PRACTICAL MECHANISM.

NUMBER VII. BY JOSHUA ROSE.

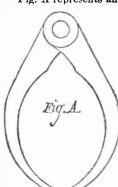
VISE WORK-TOOLS.

The tools used by the vise hand being nearly all supplied to him ready made, but few remarks need to be made to him upon the subject of their form.

CALLIPERS.


Outside callipers, that is, those used for measuring external diameters, should have larger rivets in them than they are generally given, a fair proportion being a rivet of one half inch diameter for a pair of callipers intended to mea sure up to diameters of seven inches. The points of such callipers should be tapered to a wedge shape, the tapering face being on the outside edge, so that the same part of the points of each leg will touch the work, whether the latter is of small or large diameter; the points where they meet together should be slightly rounding, so that they will touch the work at the middle of each point.

Fig. A represents an excellent proportion and shape for



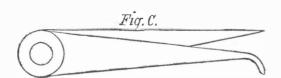
outside callipers. For use on threads, the points must either be made very broad, and come together level and even so as to gage the tops of the thread, or be made very thin, to gage the bottom of the thread. The proper shape for inside callipers is that given in Fig. B. The points and legs being made of the form here represented enables the callipers to have a large rivet and washer, and to enter a smaller hole, and clear a longer distance, than is possible where the points are bent round in the man-

ner commonly employed. The dotted lines denote the distance the callipers would clear when in the position shown.



Another feature to the advantage of this form is that, when the legs are extended, the points are still at the extreme end of the callipers, so that the points will measure to the extreme end of the hole, even though the latter is closed by metal, that is, terminates in the metal. This is not the case when the calliper ends are bent round to the usual extent, for the curve of the bend will touch the end of the hole and prevent the calliper points from reaching it. In measuring with callipers, let the points be set to touch the work very lightly indeed, or they will spring from the pressure due to forcing them over the work.

Compage calliners anch as illustrated



valuable tools. When opened in the manner here shown, they may be employed to mark off the centers of holes or to try if a center already existing is in the exact center of the hole. Or they will mark off a face, so that it will fit another face, whether it be regular or irregular, the curved point being kept against the irregular face, and the point describing (by moving the compass along) a similar line on the face to be fitted. They will answer for many of the uses to which a scribing block is put; and being lighter and more easily handled, and, furthermore, capable of doing duty without the use of a surface or scribing plate, they are in such cases far preferable.

The legs may be crossed so that the curved point inclines to the straight point, in which position they will mark the cially advantageous, for the metal, being weakened by the scrapers by the turning of the cylinder.

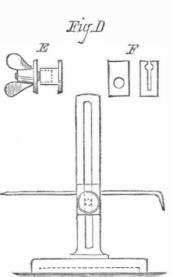
shape, or try such centers, when they already exist, more accurately than can be done by any other tool. They will, in this case, mark off a line at the distance to which they are set, round any surface; they are employed to mark off keyways, or the taper of a gib when the key and one edge of the gib is placed, and for a variety of other uses too numerous to recapitulate, being among the most useful tools the fitter can possibly possess. The points of callipers should be tempered to a blue, and of compass callipers to a straw color.

THE SQUARE.

The square is too common a tool to require any description of its form. The best method to make one is to make the back of steel, and in two halves, one half being the thickness of the blade thicker than the other. The slot for the blade must then be filed in the thickest half, to the depth exactly equal to the thickness of the blade. The two halves composing the back must then be riveted together, and the edges surfaced each true of itself (using a surface plate to try them), and also true with each other. The blade, which should be made of saw blade, may then be put into its place, ready to have the holes for the rivets drilled. It should be placed so that the outer end is a little depressed (on the inside angle) from the right angle; this is done so that what? ever there may be to take off the blade (after it is riveted to the back), to make its edges form right angles to the back, will require to be taken off the outer end of the inside angle and the end of the blade forming the corner of the outside angle, so that no work will require performing on the blade in the corner, formed by the blade entering the back on the inside angle, where it would be difficult to file or scrape withcut injuring the edge surface of the back. The best way to true a square is to turn up a piece of round iron equal in length to the square blade, being careful to make it quite parallel, and then true up the end of the iron, making it hollow towards the center, or cutting it away from the center to within an eighth of an inch of its diameter, so that it will stand steadily on its end. If the piece of iron be then stood on its end on a surface plate, its outline on each side, which represents its diameter, will form a true right angle to the surface of the plate, and hence a gage with which to true

THE SCRIBING BLOCK.

This tool is made in a variety of forms, but the simplest and best form is that shown in Figs. D, E, and F. Fig. D is



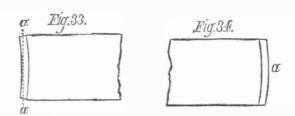
the block complete, the scriber being a simple piece of round steel wire. The dotted line on the foot is the distance to which the foot is hollowed out to make it stand firm. Fig. E is the bolt and nut; the bolt has a flat side filed on each side of it to fit it to the slot in the scri bing block stem, so that the bolt cannot turn when it is being tightened. Fig. F is a face and edge view of the piece or clamp for the scriber which passes through the hole in the elot.

The advantages pos sessed by this form over

other forms of scribing block are that it is easy to make, and that the scriber, being a piece of wire, is easily renewed. It holds the scriber very firmly indeed, and the scriber may be moved back and forth without the nut becoming slack, an object of great importance not attainable in the common form of this tool.

CHIPPING.

The chisel requires special notice, since it is frequently made of the most ill-advised shape(for either cutting smoothly or standing the effects of the blow), that is, hollow, as in Fig 33, in which case there are two sections of metal, represented by the dotted lines, a a, which are very liable to break, from their weakness and from the strain outwards placed upon



them by the cut, which, acting as a wedge, endeavors at each blow to drive them outwards instead of inwards, as would be the case in a properly shaped chisel, as shown in Fig. 34, a being the cutting edge.

When using, hold it firmly against the cut, and it will do its work smoother and quicker.

The cape, or, as it is sometimes called, cross-cut chisel, is employed to cut furrows across the work to be chipped, which furrows, being cut at a distance from each other less in width than the breadth of the flat chisel, relieve the flat chisel and prevent its corners from "digging in" and break. ing. If a large body of metal requires to be chipped off cast iron or brase, the use of the cape chisel becomes espe-

centers of shafts or rods, either round, square, or any other furrows, will break away in pieces from the force of the blow, without requiring to be positively cut by the chisel; but care must be taken to leave sufficient metal to take a clean finishing cut, for when the metal is broken away, by the force of the blow, it is apt to break out below the level of the cut. It is also necessary to nick deeply with a chisel the outside edges of the work at the line representing the depth of the metal to be chipped off, so that the metal shall not break away at the edges deeper than the cut is intended

Large files should be fitted to their handles by making the tine of the file a low red heat and forcing it into the handle, so that it will burn its way into the handle, and thus prevent the handle from splitting, as it would do if the file tine were driven in; the file and hardle should be turned in the hands occasionally to guide the eye in detecting whether the file is entering in a line with the length of the handle. Care slould be taken to wrap a piece of waste around the end of the file, and to keep it wetted with water so as to avoid softening the teeth of the file while heating the tine. For small files, it is sufficient to bore a small hole in the handle and force the tine in by hand. A file should be held so that the butt end of the file handle presses against the center of the palm of the hand, the forefinger being beneath the body of the file handle.

In selecting a file, choose one that is thickest in the center of its length, and of an evenly curved sweep from end to end, so as not to make the surface of the work round by figing away the edges. Files that have warped in the hardening may be used on very narrow surfaces, or on round or oval work; or, if they are smooth files, they may be used on lathe work. Keyways or slots, especially, require an evenly rounded file; and if the keyway is long and the file parallel or uneven upon its surface, the end of the file only should be used to ease away the center of the keyway or the high spots. It is also highly advantageous to rub chalk on the teeth of the file, so that, after a little using, the eye can detect the part of the file which is highest, and govern its use accordingly.

Half round files should be rounded lengthwise of the balf round side of the file, because it is difficult to file out a sweep evenly, even with a well shaped file, and it is impossible to do so with a file whose half round surface is hollow in the direction of its length.

These files must be used with a side sweep, caused by gradually bending the wrist at every stroke of the file, so that the file marks are not at a right angle to the curve, the sweep of the file being varied occasionally from right to left or from left to right, so that the file marks cross one another, otherwise there will be high ridges or waves in the curve.

In draw filing, be careful to note the higher parts of the file and use them only for flat surfaces, also to clean the filings out occasionally to prevent scratches in the work, and to rub chalk upon the file, which will prevent the filings from getting locked in the teeth; then, after every few strokes of the file, brush the hand over it to loosen the chalk and filings, and strike it lightly against the screw box or other soft part of the vise, which is more expeditious than, and equally as effective as, using the file card every time; when, however, the file requires chalking again, which will easily become apparent, the file card may be advantageously applied before applying the chalk.

Rough or bastard files are used to take off metal in quantity; but if the surface of the work is unusually hard, a second cut file will better answer the purpose. For finishing work very finely, cross file it with a smooth file and then draw file it with the same; then cross file it with a dead smooth file, and draw file it with the same, using very short strokes of the file and applying chalk to it.

A worn dead smooth will finish finer than a new one, and better results will be obtained by finishing the work crosswise of the grain than in a line with it, because any inequality in the texture of the metal will usually run with the grain, and the file teeth will cut the softer parts more readily when following in their length than when merely crossing

EMERY PAPER

In applying the emery paper, use at first No. 1 paper both along and across the work, and repeat the process with No. 0, No. 00, No. 000, or No. 0000, according to the fineness of the polish required, bearing in mind that, the more the emery cloth or paper has been used, the finer is the polish it will give, the reason being that it becomes coated with a glazed surface, composed of particles of the metal it has been rubbing; and all metals polish finer and brighter with such a surface than with any other. If the finer grades of emery cloth or paper cannot be readily obtained, take the finest grade at hand, and wear it down by using it on a rod or piece of metal in a lathe at a high speed, wiping the rod once during the latter part of the operation with a piece of regor waste slightly oiled, which will cause the oil to pass to the emery paper, and the latter to retain the particles of metal upon its surface. If this method of polishing be carefully executed, the work may be kept very true and even, and possees a finer finish and polish than by applying oil stone or by any other known method.

Before commencing any piece of work, measure it all over; and if it has a rectangular part, apply the square to it so as to be assured, before any work has been done to it, that it will clean up to the required dimensions.

MANUFACTURE OF LAMP BLACK .- J. H. Bottenberg, Ravenna, O., provides a revolving cylinder, which is kept cool. Within is a series of gas jets, which deposit carbon on the interior of the cylinder, which carbon is removed by

THE BLACKSTONE AND ELMER WATER WHEEL.

The principal advantages claimed for the improved water wheel, represented in our illustrations, consist in the utilization of the full force of the water, the construction which prevents breakage of the wheel through the entrance of obstructions, the relation of the size of the chutes to that of the issues, so that the water leaves the wheel with the same velocity with which the latter runs, and the arrangement of the buckets to reduce friction to a minimum. Other points of merit will be noted in the course of the description.

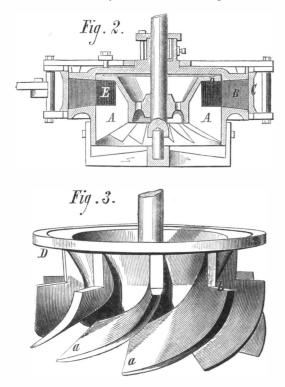
in section, and Fig. 3 the wheel separate from its attachments.

At A are the buckets, B the chutes, and C the gates. D, Figs. 2 and 3, is a horizontal extension of the top of the wheel hub, which is calculated to receive a lifting action of the water entering below, and will largely counteract the downward pressure of the water on the buckets. The projection of the rim of the wheel prevents the water rising up over the extension so as to neutralize the lifting action. The buckets, as shown in Fig. 3, are made to terminate above at the bottom of the chutes, with the exception of narrow extensions left for their more permanent connection with the hub. By this means a clear annular chamber, E, Fig. 2, is formed in front of the chutes, into which the water flows in solid volume, and in better condition for entering the buckets than were it broken by the action of the latter revolving immediately against the chutes.

The construction of the chutes is such that they are tangent to the rim of the wheel or very nearly so; thus, it is claimed, allowing of the employment of the full force of the water instead of only a component of the same. The buckets are made with a radial termination, a, and have dimensions between the lines, a b, decreasing from the rim of the wheel to the hub, as

the radii of circles from the rim to the hub decrease. The curve of the bucket, in brief, is the curve of the quickest descent for a body acted upon by gravity.

The gates, C, which close the mouths of the chutes, are hollowed out on the inner side, leaving only a bearing surface around the edge. They are provided with stems which pass through the gate operating frame, F, and have ample play on their seats. The exterior water pressure holds the gates firmly against the chutes; but should an obstacle be carried into an aperture, the gate thereon will yield, swinging partially open and will not be broken. While the gates are entirely independent of each other, all are operated to open or shut at once, unless one or more be obstructed, in which case it, or they, alone will remain open.



The rack and pinion, G, for governing the gates, are placed at a distance from the wheel, to avoid wearing or clogging by sand and débris, and also that the gate rod may not come in contact with any of the pulleys or gears that may be on the wheel shaft. These arrangements do not have to be removed in case a wheel is taken up. The spider is placed on the outside of the case, thus preventing the wheel from being broken in case the step should chance to wear down.

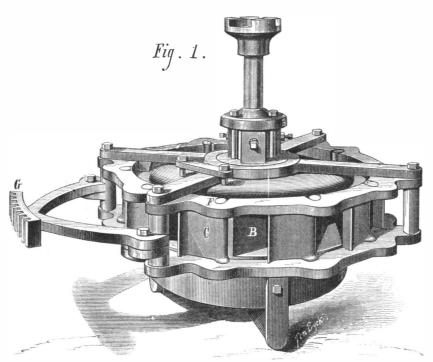
Two wheels are made for each size, No. 1, it is claimed, utilizing ninety per cent of the effect of the passing water, and No. 2, eighty-six per cent.

The patents under which the device is constructed are dated April 8, 1873, and March 24, 1874. For further particulars, address the manufacturer, Mr. C. C. Paige, Eagle Iron Works, Oshkosh, Wis.

Science is the trunk of a mighty tree, the roots of which penetrate into the unknown, and the branches flourish in the

Rat Science vs. Alligator Strength.

"A wholesale drug store on Magazine street is the happy possessor of a young and domesticated alligator. This little crocodile has become quite the pet and plaything of the establishment; he is of an amiable disposition, fond of music and dinner, and quite submissive, shedding tears and showing repentance whenever it is found necessary to correct him. It was resolved by the clerks in the establishment—as the alligator had reached his third birthday and increased to three feet in length-to util ze him, to put him to some other em-Fig. 1 is a perspective view. Fig 2 shows the apparatus ployment than that of a mere pet. It was concluded to make less, wondered at the extreme slowness with which his hand



THE BLACKSTONE AND ELMER WATER WHEEL.

alligators have a special and inestimable hatred toward rats. A rat to practice on was caught the other day.

Rat and alligator were put together in a box, and a numerous audience crowded around to get the front place. The two enemies soon awoke to an appreciation of the case. The rat safely and snugly ensconced himself in a corner. The alligator hesitated a second, scratched his head (metaphorically), and, having made up his mind as to the mode of attack, advanced slowly towards the rat with wide open jaws. The rat trem bled; there was no escape, nothing but the wide open mouth of the alligator before him. Without hesitation, like Curtius, he jumped straight into the yawning gulf, and, getting a good hold on the lower lip of the alligator, swung himself to the ground. The 'saurian' gave a squeak and swung himself around, the rat finally letting go, victor in the first round.

The alligator, however, was not daunted, and advanced with the same tactics. The rat this time, by a most agile movement, leaped entirely over the alligator. Getting behind him, he now proceeded to chaw and gnaw away. The unwieldy animal could not get around to defend his hind legs. a good use of his tail, the alligator again got free and advanced desperately, though with flagging courage, at the daring rodent. With equal success the rat again sprang into the air, alighting on the alligator's back. The fight was over then. The alligator could not shake his enemy off, could not dislodge him; and finally gave up the fight, laying himself down on his belly in a submissive attitude. The rat was set at liberty and given the run of all the drugs and medicines, while the poor alligator was doomed to disgrace and ridicule."

A Squirrel's Leap,

Recently, says the Bangor (Me.) Whig, a little red squirrely having been pestered considerably by the lads above the saw mill of Eben Webster & Co., on Marsh Point, Orono, took refuge for life by running up the large brick chimney near the mill. By clinging to the corner, he kept foothold so well that he succeeded in reaching the very top. Here he found himself upon the iron cap, $105\frac{1}{4}$ feet from the ground. As more and more of the waste stuff from the mill was added to the furnace, the chimney grew hotter and his situation became more and more disagreeable. He tried to descend upon the side of the chimney, but after getting down a few feet gave it up, turned about and went back. By this time the chimney top had become so hot that he must leave it; so after looking about carefully for a few minutes, he evidently made up his mind that he must leap to save his life, and this he did, spreading out his legs and balancing himself so that he struck the ground about fifty feet from the base, uninjured, and immediately scampered off and secreted himself under a pile of boards a little distance away.

Dangers of Elm Trees.

It is a character of some trees, of the species of elm in particular, to drop large branches during the hot months, without any external warning beyond, perhaps, a preliminary crack or two. An accident of this nature lately occurred in Kensington Gardens, London, when an immense branch, about twenty yards long, fell with a crash like thunder, and more than a score of children had a narrow escape for their lives. Three, who were sitting below the manufactured by the New York Steam Engine Company, of bough, alarmed by the second crack, ranaway, and thus saved No. 98 Chambers street, New York city.

themselves from almost certain death. The branches that thus suddenly snap are as verdurous as any of the others, and there seems to be no other defence than to avoid "the elm tree's shade" as much as possible. It was from just such an accident that the Queen was saved by the promptitude of her attendant; and there have been several very narrow escapes recorded, from a similar danger.

IMPROVED HAND CRANK DRILL.

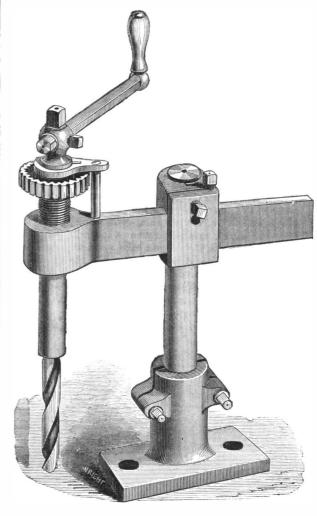
Many a superintendent or foreman of a shop has, doubt-

drills penetrate metal when operated by certain workmen. The metal does not appear unusually hard, the tool seems in excellent order, and the man even, when the boss is at the other end of the shop, turns away at the handle with exemplary rapidity, and yet the hole is an astonishingly long time in getting through. The trouble lies in the simple fact that while it is a very easy matter to keep turning a drill around and around in the same hole, it takes considerably more labor to rotate the instrument and, at the same time, force it down into the metal. This truth once through the cranium of a lazy workman, he utilizes it to his ad. vantage, by neglecting to screw down his feed whenever the foreman's back is turned. Further explanation as to why the hole progresses slowly is unnecessary, but we may, instead, proceed to describe an invention which is excellently calculated to disgust lazy individuals who practice such systems of shirking.

The device, as represented in the annexed engraving, is a patent crank drill which is provided with an automatic feed, that is, whenever the handle is turned, feeding must take place. At the upper extremity of the feed screw is a horizontal hollow wheel, the inner periphery of which is suitably notched. On

use of Crocky, the alligator, as a cat, and it is well known that | the drill spindle which passes down through the screw is an eccentric block, not shown in the engraving. This is so arranged that at each turn of the handle a projection, to which it imparts a to-and-fro motion, enters a notch in the wheel and carries the latter and, consequently, the screw around for a certain distance, thus feeding the drill downward. It is impossible to rotate the handle without causing the above described action, and hence a continuous and regular feed is kept up, independent of the workman.

The remainder of the apparatus is readily understood from the engraving. It is constructed entirely of cast steel. with the exception of the handle and the castings to receive the standard. Two of these castings are furnished, one with its foot at right angles to the drill, the other parallel.



A charge of spindle can be made almost instantly to suit drills of different shanks, and if desired a hand feed can be used. The arrangement for holding the standards is such that, with any reasonable degree of care, it will not be marred.

The instrument works easily and efficiently, and is, in general construction, a thorough and substantial tool. It is

BOUQUETS FROM FIELD AND GARDEN.

Our contemporary The Garden, in discussing the arrangement of bouquets, states that the excessive formality of the present orthodox form of presentation or ballroom bouquets exhibits a kind of close packing, in which the delicate graces of flower form are entirely submerged in consequence of this close, even tight, juxtaposition. The end sought in this kind of grouping appears to be a method of packing together (according to price) an abundance of rare and, consequently, expensive flowers, all of which must be got into the same lump. This system, of course, necessitates the use of such flowers as are more or less rare, and there is, perhaps, no other way of making up a bouquet that shall be fairly worth, in intrinsic value, from \$1 to \$25. The cut flowers of which the bouquet is composed are, probably, worth all the money, at their respective market prices; and for certain occasions, bouquets so manufactured may be deemed appropriate, even necessary; but as works of art they are

combined with a selection, at any season, of flowering branchlets from the shrubbery or common garden border, and a freehanded and tasteful grouping, without crowding, and with a well balanced proportion of natural foliage, may be made to form a composition such as a painter might desire to transfer to his canvas, while he assuredly could never wish to dip brush in color for one of the expensive bouquets of the cauliflower shape. Such haslong been a favorite theory of the writer in the matter of flower grouping; and the other day he found it gracefully exemplified on the drawing room table of a friend, by a graceful half wild bouquet from field and garden, formed with the free grace and uncrowded arrangement which, as nearly as may be, illustrated his views. It is needless to state that a lady's fingers and a lady's taste were the joint authors of the composition. In the arrangement, each flower and grass of the gathering had been made to find its seemingly proper place, unjostled by its neighbor, and so freely and easily located in its basket work receptacle, supported on three slender canes of bamboo, that even its foliage had room to display its graces and modes of growth. With the permission of the lady flower grouper herself, a drawing was at once made, a reproduction of which, in the form of a careful wood engraving, and for which we are indebted to our valuable contemporary, will be found on this

The central object was a small spray of guelder rose, with two or three of its spherical masses of snowy flowers, surrounded and supported by their own leaves. There was also a rose, perhaps one of the first of the season in the garden where it was gathered; and there were some smaller Scotch roses, accompanied by sprays of their miniature foliage. There was also, it will be seen, a flower of white pink, with buds, and with leaves which have room to display their delicately slender forms and the pale glaucous hue of their dainty green. A common corn flag towered in the center; and on the left was a single iris, backed by its blade-like leaves. Grasses of several kinds shot upward, crowned by their feather-like inflorescence, which added a pleasing lightness and careless grace to the composition.

The effect was hightened as regards color by two sprays, not more, of pelargonium flowers, gathered with their leaves, and by two or three kinds of fern, one gracefully weeping frond being allowed to droop negligently to the table, the slender extremity of which curled itself fantastically, as with a set declaration against primness, trimness, or any kind of slavish formality.

The value of grasses for arrangements of this kind is well shown in this case. Ferns themselves cannot show so airy a grace or such delicacy of form, Many graceful wild grasses may be gathered in the fields, and many beautiful hardy grasses are as easily grown in any cottage garden as the hardy flowers of which this charming bouquet was composed.

M. Jamin describes experiments which support these three propositions: (1) The number of elementary magnetic threads. and so the quantity of magnetism a magnet may contain, depend only on the middle section. (2) The opening (epanouissement) of the poles of these threads, or the distribution of intensities, is regulated by the form and extent of the exterior surfaces of the magnet. (3) If the surfaces diminish, the tension increases till they become insufficient to allow of the elementary poles opening out, and a portion of the two contrary magnetisms disappears, reproducing the neutral state.

On combining 22 magnetized plates (each 0 04 inch long, 0.04 inch thick, and 2 inches broad) in a bundle, with pasteboard 0 032 inch thick between adjacent plates, each plate lost magnetism, and so the bundle, the loss of the latter being 50 per cent, which is less than in the case (first experimented on) of superposition without intervals; the loss was then 66 per cent. In this first mode all the magnetism retained was carried to the exterior; there was none, or almost none, between the plates. In the other mode the quantity remaining (151.1) was divided into two portions:—(1), 85.5, which was expanded on the exterior; and (2), 65.6, which remained eleven inches of water fell—one third of the annual fall.

n the intervals. With wider intervals the exterior magnetism is diminished, the interior increased; and gradually the plates act as if they were independent.

Carbon in Cast Iron and Steel,

M. Boussingault contends that in cast iron, and in certain steels, the carbon is in two states—(1) combined with the iron and therefore invisible; (2) disseminated in the metal, either as an amorphous black powder or in brilliant crystaline laminæ, constituting the graphite of mineralogists. There is reason to believe that when cast iron is in fusion all the carbon is combined and is invisible, but that a portion becomes free on cooling. On acting upon a carburetted iron with acids, the state of the carbon is at once made known. The free carbon remains mixed with the insoluble residue. If no graphite is present, but merely combined carbon, there is no carbonaceous residue. The carbon is eliminated during solution, imparting a characteristic fetid odor to the hydrogen gas givutterly valueless. A few elegant grasses from the meadow, en off, due to volatile oily matters. This oily matter was we shall now conduct our readers, in order that they may



A JUNE BOUQUET OF GRASSES AND HARDY FLOWERS.

noticed by Proust in 1799. M. Chevreul remarked that in this | great, this necessary quality, is secured is as simple as it is case chemical forces give rise to compounds analogous to those formed by vegetable organisms. More recent researches have established that these compounds are not merely analogous but identical. The author does not believe that a steel exists absolutely free from carbon.

Ex-Commissioner of Patents S. S. Fisher.

With the deepest regret we record the death, by drowning, on August 15, of Samuel S. Fisher, Esq., of Cincinnati, O. formerly Commissioner of Patents, the duties of which important post he performed with the most distinguished ability till the end of the year 1870, when he resigned. The accident which terminated this useful life was truly calamitous, as Mr. Fisher's son was drowned at the same time. They left Elmira, N. Y., on a sammer boating excursion, intending to float down the Susquehanna to Havre de Grace, and enjoy the wonderful scenery which that river presents. The boat was unfortunately capsized in the Conewago Rapids fourteen miles below Harrisburg.

The record of Commissioner Fisher will long survive him. His learning and practical good sense, accompanied by great force of character, gave him more than customary authority over the important department in which he presided, and enabled him to carry out many salutary reforms in the administration of the Patent Office. As a patent lawyer, he was widely renowned, and many of the most important litigations were entrusted to him, and some very heavy cases were in his office at the time of his death.

Commissioner Fisher served his country in the late war, as Colonel of an Obio regiment, was President of the Board of Education in Cincinnati, and has filled many other important public positions.

RECENTLY, at New Haven, Conn., and vicinity, there was continuous rain for nearly forty hours, during which period

Sword Manufacture in Birmingham.

The manufacture of swords is one requiring great skill in all its departments. Success in this work depends upon the acquired skill, the long experience, the educated eye, and the manipulative power which seem to require many generations of workmen before they are attained in their higher excellence. The slightest mistake in working would make a sword blade useless, and this applies to each of the three great processes through which it has to pass-forging, tem. pering, and grinding. From the necessity of all the work being skilled work, each part of a sword—the blade, the grip, the hilt, the scabbard—is made by hand, and the witnessing of the manufacture is thereby rendered especially interesting. For the excellence of his swords, and for the skill displayed in every part of the work, no name in the history of the trade surpasses, and few if any rival, that of Mr. C. Reeves, of Birmingham, Eng., over whose works, w.th such efficient guides as Mr. Reeves and his son, says Iron,

witness the making of a sword under the most favorable circumstances.

FORGING THE BLADE.

The first process is the forging of the blade. The steel comes from Sheffield in double molds, (the length of two blades), as it is called, and is the best steel, and is in strips, each strip being the length of two swords. The workman takes the strip and first breaks or cuts it across the middle. The handle end of the blade is of iron, as this metal bears more knocking about and can be used in a manner that would be fatal to steel. The iron end is then put in the fire, and the tang, or part to fit into the hilt, is forged. The blade is then passed through the fire a large number of times, and beaten out on the anvil in order to distribute the metal equally in every part. At the same time the furrow is worked up the center of the blade, wide or narrow according to the pattern and size required. In those known as Scotch blades two furrows are beaten. This is a work requiring great care and skill. The future worth of the blade depends upon the skill of the forger. The slightest defect or inequality in the distribution of the metal makes the blade to that extent imperfect. With a skillful workman this is, of course, of rare occurrence. He knows precisely the amount of hammering required. It may be noted here that every blade passes through the fire no fewer than twenty-five times before it is completely forged.

TEMPERING THE SWORD BLADES. After forging follows the most delicate and important part in making a sword blade-tempering. On this process depends the perfection of the weapon, and it is quite pleasant to listen to Mr. Reeves while he descants on this part of the work. The object of tempering being, of course, to give the steel the required elasticity, it must not be too hard or it will break, and it must not be too soft or it will bend: but must be so equally tempered that, when its point is pressed on the ground, the blade will, when free, at once take its natural shape without hurt or detriment in the slightest degree. The mode by which this

effective. Before the blade can be tempered it must be made extremely hard; this is done by first passing it through the fire, and then, while hot, it is plunged into water. The first plunge hardens the blade to such an extreme hardness that it is as brittle as glass, and if thrown down would break into pieces. Again it is passed through the fire and then beaten straight, for the effect of the action of the water on the hot metal is to make it of all shapes. Just at the point at which the blade takes a particular color, known at once to the practiced eye, it is again plunged into the water which, in technical language, "prevents it going down lower," and is tempered. It can now be bent backwards and forwards without any fear of its breaking, and is ready for the grinder.

GRINDING THE SWORDS.

The grinding is done on the best Leeds stones, the blade being placed in a frame of wood, and its surface pressed on the stone until the work is done. This also depends upon the skill and the eye of the workman. In grinding the furrows, a stone of a peculiar construction is used. The face is cut into raised flutings of the size and shape of the furrows of different swords, and on these the blade is pressed, and the furrow effectually ground. This is called the hollowing stone. Each blade takes from an hour and a half to two or three hours grinding, according to its quality. We saw one blade ground, and also some matchets, a kind of scimitar knife used for cutting down sugar canes, etc, in India.

SWORD POLISHING.

The blade is now ready for polishing. This is done on lathes worked by steam. Different sized wheels are fitted on the spindle, and lard oil and double washed emery are used in the operation. The blade is often put into lime dust during the process; and on the lathe brush used, a crocus dust, of deep purple tint and ground very fine, is thrown over the brush, and a most brilliant polish is the result. Scab-

bards and hilts, and other ornamental parts of the sword, are also polished in much the same manner. In the case of scabbards, a larger wheel is used instead of the ordinary lathe brushes. When polished, the blade is ready for the hilt and scabbard; so we will now see how these are made. And first for the scabbard.

MAKING THE SWORD SCABBARDS.

In making a scabbard, the workman takes a piece of flat steel cut to the required size. He first places it on the top of an open vise, and beats it with a wedge-shaped wooden mallet, bringing the two edges closer together each time it passes along the vise. It is then beaten on both sides until they almost meet; a mandrel is then put down it, and the steel beaten close round the mandrel, both edges being hammered over. The edges are then soldered. It is next beaten on an anvil all round, the mandrel is withdrawn, and the scabbard is ready for the drag, which is a piece of iron fitted to, and fastened on, the bottom of the scabbard. The bands are then put on, and the scabbard, after being filed and smoothed, is ready to be polished.

MAKING THE SWORD GRIPS.

The making of the grips is also a very interesting bit of work. These are the handles by which the sword is gripped, hence the name. A grip at first is a bit of walnut, oblong in shape, but narrower at the end than the top. The back, which is made of metal, is placed on it, and the wood is worked into the required shape by files. A large number of different shapes, sizes, and cutting powers are used in this work. When the top has been cut, the grip shaped, and the tenon for the ferrule made, it is then "balled." For this purpose it is fastened in a vise, a three-sided file cuts a deep indention at regular intervals, each division is rounded or balled by a file, and the indentions connected by slanting interstices cut by a handsaw. The grip is then drilled through in a lathe, for the purpose of receiving the tang. When this has been done, a piece of the skin of a dog fish, which has been a long time soaked in water, is cut off. Every bit of flesh on the inside of the skin is then carefully cut off, and a piece of pure skin is left. This is put round the grip, a piece of string or wire is fixed by a loop to a piece of steel fastened in the vise, and the workman binds the skin tightly round the grip by winding the string or wire round the space between each ball. It is then filed and the back fitted on again. In making a grip, it passes through the workman's hands no fewer than thirteen times.

DRESSING THE HILTS.

A hilt is at first a flat bit of metal of a peculiar shape, and may be cut to any pattern. A large number of these are used, which are all made to a regulation size. The pattern used is placed on the metal, which is then marked. They are then filed and cut by hand, beaten on blocks and knobs into the shape of the hand, and afterwards polished, and made ready to be fixed to the sword.

This is called mounting. In the cheaper swords, the blade is bought from one person, the hilt from another, the scabbard from a third, and so on. But in this manufactory every part is made in the works, and each piece is prepared to suit and fit the other parts, so that when fitted together the sword is firm and sound; and the parts never give way or become loose, as they do when stuck on to the tang of a blade without any reference to their weight or suitability for each other and the blade to which they are attached. In such cases the parts with little wear become loose and rickety, and depend only upon the small rivet at the top for their security. In ordinary swords the blades and hilts, after having been ground, filed, and polished, are taken into the mounting shop. There the tang is placed in the grip. The hilt is fastened on by passing a rivet into the top of the grip, and fastening it to the tang. The hilt is drawn over this rivet, which passes through a hole at the top. It is then filed and broken off at a short distance from the hilt. The rivet is then welted by being filed, and smoothed until it has the appearance of an ornamental knob, forming an in tegral part of the hilt. These swords are now complete. In the mounting of best work, great care and skill are required. In the mounting shop, a very ingenious tool is used, called a float. It is a long bit of steel, shaped almost like a tang, with a series of blades along its surface. The grip is worked to and-fro on the float until it is cut to the exact size and shape of the tang on which it is to be fixed. Great skill is required in this delicate operation. In this mounting room the swords are proved. This is done by placing the point of the blade on the floor, and bending it backwards and forwards. After it has stood this test, it is subject to another. The workman strikes the blade strongly on a wooden block, both on the edge and back, and can tell by the ring whether it is of true and perfect quality. By these tests the slightest fault or flaw would be detected, for a very small fault, indeed, would cause the blade to break.

The scabbards are lined. In the ordinary sword, two thin strips of wood of the shape of the scabbard are placed on either side, and they must fit so accurately that neither in drawing nor in sheathing the sword must the slightest obstruction be perceptible. In the better swords, leather is used in lining.

In the mounting and ornamenting of swords, any amount of artistic work can be employed either on the blade, the hilt, or the scabbard. The rank of the officer is indicated in this manner, and naval swords are ornamented differently to military. The work put on presentation swords is often most elaborate and expensive.

A NEW PAVEMENT, by Charles Pennington, of London, consists of a bed of concrete covered with an elastic layer. such as tar and tan bark. On this layer the blocks of stone are set, the crevices being filled with concrete.

A NEW SCIENTIFIC MUSEUM.

Operations have begun for the erection of the Peabody Museum in New Haven, which, when completed, will contain some of the largest and richest zöological, geological, and mineralogical collections in the world. The institution is founded under a bequest of \$150,000 from the late George Peabody, and is designed to bear the same relation to Yale College as the present Museum of Comparative Zöology does to Harvard.

The building will consist of a central edifice and two wings. For the present, only one of the latter is to be erected, with a frontage of 115 feet on one street and 100 feet on an other. It will cost \$160,000, be built of brick with stone trimmings, fireproof, and contain, including basement four available stories.

The fourth story is assigned to archeology and ethnology, the third to zöology, the second to geology, the first to lecture rooms and mineralogical collections, and the basement to working apartments and a large class of heavy specimens, showing fossils, foot prints, etc.

The Brazilian Telegraph.

The great ocean cable between Lisbon, Portugal, viá the Azores, and Rio Janeiro, Brazil, is now complete and open for business. The charges from New York to Rio Janeiro are about \$2.50 per word. The message goes vid England, and through some eight thousand miles of submerged cables. Complimentary messages have been exchanged between President Grant, the Emperor of Brazil, the President of the Argentine Republic, and the President of Uruguay.

Last year the section of the above cable between Lisbon and Madeira was broken, and so remained until the present summer, when the two ends were fished up, joined, and relaid. The depth of water at the place of fracture was 2,500 fathoms, or about 2½ miles deep, and the successful finding, raising, and joining of the broken ends at sea, shows the great perfection of mechanism and skill that has been acquired in ocean telegraph engineering.

Fast Trotting.

At the Buffalo, N. Y., races, August 7, the famous horse Goldsmith Maid" trotted the mile in 2m. 151s. After the race, the Maid was stripped and led in front of the judges' stand. when the immense crowd arose and greeted her with deafening cheers. Her driver, Budd Doble, was ordered on the judges' stand, where he received a becoming ovation. In 1867, the racer "Ethan Allen" trotted a mile in 2m. 15s. But both these performances were surpassed by one of "Goldsmith Maid's" three one mile heats at Rochester, N.Y., on August 12, which was trotted in 2m. 143s.

Running horses make much quicker time than trotters. In 1850, the English horse "Black Doctor" is reported to have run the mile in 1m. 40s.

The Chassepot as Altered.

Two years ago, the French government decided to adopt the metallic cartridge in its military equipments, and an official commission was appointed to ascertain the best plan for altering the Chassepot rifles, one million or more in number, so as to receive the new ammunition. The commission has just decided to adopt the plan of alteration proposed by M. Gras, Captain of Artillery. The altered Chassepots will have a range of from one and a half to two miles. At a range of one and a half miles, the bullet has force enough to flatten against an iron plate. The accuracy of fire is very satisfactory.

The August Meteoric Shower.

In the vicinity of New York, clouds obscured the heavens on the evening of August 10, and few observations of meteors were made. But we learn from a correspondent at Martha's Vineyard, Mass., that, near Edgartown, many beautiful meteors were seen.

DECISIONS OF THE COURTS.

United States Circuit Court .--- District of Massachu setts.

ROTTLE FASTENER.—PATENT OF H. W. PUTNAM, GRANTED WARCH 15, 1859 AND EXTEDED FOR SEVEN YEARS, FROM MARCH 15, 1873.—HENRY W. PUTNAM 28. EPHRAIM D. WEATHERBER. et al.

[Heard at Portland, Me., July 10, 1874.] Shepley, Judge .

In the view which I take of the first claim of this patent, which is "form-g the fastener at the part that comes over the cork of a piece of wire of U In the view which I take of the first claim of this patent, which is "forming the fastener at the part that comes over the cork of a piece of wire of U form, with the ends returned and connected to the bottle, in order that the pressure on the cork or stopper may cause the fastener to hold more security, as specified," considering it is connection with the specification in the patent, its not necessary that the wire which forms the U should be returned upon liself in a direction directly the reverse of that in which it is before the turn-but it is as similaring the connection with the first claim of that nat patent if the wire, instead of being returned in a reverse direction from that which it had before, is returned at right angles, or approximately so, so as to be connected with the wire which encircles the neck of the bottle in the manner specified in the patent. In the construction which I give to this first claim there can be no question that the detendant's contrivance is an infringement. The only question, therefore, for consideration is whether the first claim of this patent be or be not a valid claim, and that question is one of significance, principally in its restion to the Allender contrivance. The Allender contrivance was considered by the Commissioner of Patents when this natent was granted. The disclaimer of the patent. It has since been sustained by the adjudications of several of the federal courts, it has been in existence along time, and thate patent. It has since been sustained by the adjudications of several of the federal courts, it has been in existence along time, and it has been renewed by the Patent Office after the explication of the original term. Under these circumstances I think this is a clear case, in which the patent is shown the patent will be maintained would be to destroy the validity of the plaintiffs patent; and I think, when the patent has been in existence so long, has been renewed after a contest, and has been adjudicated in favor of the patentee by the courts, he is en

United States Circuit Court, Southern District of Ohio.

PATENT BOILER FURNACE. - GIDEON BANTZ &S. JACOB ELSAS et al. [In equity.—Before Swing, J.—Decided June, 1874.]

Swing, Judge.

The bill in this case alleges that the complainant was the original and first inventor of an "improvement in boiler furnaces for burning wet fuel," for which he received a patent, June 22, 1853; that he surrendered said letters patent February 6, 1872, and obtained new letters patent february 6, 1872, and pay over the profits of the infringement, and may be enjoised from making, verding, or in anywise using the patented improvement.

It is claimed, by respondents, that there is no infringement, because the combustion chamber or reservoir of the complainant is one having a cymarreersa bottom, with narrow throat, whereas the combustion chamber or reservoir of the respondents has not the cymarreersa bottom, but has one which is flat and set inclined, and has a wide throat instead of a narrow one.*

I think, however, that the leading idea of the combiations with the free chamber and boiler, for a particular purpose, rather than in the particular form of the back or throat of such chamber or reservoir.

Decree for complainant.

[John E. Hatch and Fisher & Duncan, for complainant. Jacob Schroder, for defendants.]

United States Circuit Court--District of Massachusetts, PATENT TABLE TRAY.—LUCY A. DOHERTY, ADMINISTRATRIX, vs. JAMES G. HAYNES.

[In equity.-Before Clifford, Judge.-Decided May 29, 1874.] CLIFFORD, Judge.

CLIFFORD, Judge.

Letters patent were granted to Nathaniel Waterman, on May 12, 1863, for an invention consisting of an improved table tray or waiter, as fuely describer in the specification, and the record shows that the original letters patent were subsequently surrendered and reissued, as alleged in the bill of complaint, and that the complainant is the sole owner of the described invention, as secured in the relssued patent on which the suit is founded. Various detenses are set up in the answer, of which the following are the only ones which require to be noticed:

First. That the invention is not batentable.

Second. That the preson named in the original patent, as the patentee, was not the original and first inventor of the improvement.

Third. That the reissued letters patent were fraudulently obtained in violation of the rights of the respondent, and that the patent as reissued "covers more that was contained" in the original patent.

Decree for complainant.

[A. A. Ranney, for complainant. C. D. Wright, for defendant.]

NEW BOOKS AND PUBLICATIONS.

AN ILLUMINATED HISTORY OF THE WORLD.

We have lately received an educational novelty, which, after examination, we can recommend to the notice of teachers and students as a valua ble and useful aid to study. It is a chart, handsomely mounted and printed in colors, and in dimensions twenty-two feet long by thirty inches wide. Its aim is to teach the history of the world, biblical, ancient, mediæval, and modern, ranging over the entire period of human knowledge, from 4004 B.C. to 1874 A.D., or 5,878 years of historic time. The plan adopted, which is a very ingenious one, is to represent the progress of time by a continuous black line, which is divided into centuries, decades, and years. Parallel with this are other lines, or streams, representing nations, and the division or flowing together of these indicates conquests, foundations of new States, and similar events. The arrangement of the map is such that the student sees at a glance exactly the condition of the world at any given date; and by the aid of colors, pictures, and similar helps, he is given an idea of the progress of arts, names and succession of rulers, and similar facts important to be remembered. We need not point out the obvious utility of this remarkable production, since it is well known that, while a person may readily master the history of one people, he frequently, in taking up that of another nation, is at a loss to connect contemporaneous events, and hence the various records remain detached in his mind, instead of uniting to form a single and detailed history of mankind. With the chart under review, such a difficulty need not be encountered, since the student, while at work upon the history of a single nation, need only glance at the map to be informed at once as to what the rest of the world was doing during the periods passed over. The execution of the work is excellent, and indicates an immense amount of labor and research on the part of the author, which should not go unrewarded. The length of the map necessitates its mounting upon rollers and arrangement in a neat frame, in which it is hung against the wall so as not to occupy more than three feet of space, suitable cranks on the ends of the rollers allowing the chart to be unwound like a panorama. The author is Mr. S. C. Adams, of Cincinnati, Ohio. The price

MANUAL OF PATENT LAW, with an Appendix upon the Sale of Patents. By William Edgar Simonds, Counsellor in Patent Cases. Hartford, Conn.: Published by the Au-

 \boldsymbol{A} concise and useful little book, explanatory of the patent law and practice.

Inventions Patented in England by Americans. [Compiled from the Commissioners of Patents' Journal.]

From July 22 to July 30, 1874, inclusive. Corset Clasp .- J. P. McLean, Brooklyn, N.Y.

ELECTRIC TELEGRAPH.—R. K Boyle, New York city.
ELECTRO-MAGNETIC GOVERNOR.—J. M. Bradford, Portland, Me. FASSENING SEAMS.—J. W. Davis et al., San Francisco, Cal.

FAUCET.-F. Roach, Boston, Mass. MATTRESS.-G. N. Torrance (of Philadelphia, Pa.), London, England.

NEEDLE-THREADING HOOK .- H. Wells, Woburn, Mass. OIL FROM PETROLEUM.-H. W. C. Tweddle (of N. Y. city), London, Eng.

PACKING FOR BOTTLES, ETC.—O. Long, Boston, Mass. REAPING MACHINE.-W. A. Wood Company, Hoosick Falls, N. Y.

SAFETY LAMP .- B. Tappan, Steubenville, Ohio.

SOLAR COMPASS.—C. T. Pierson, Ramapo, N. Y. SPECULUM.-E. D. Pape, New York city.

STEAM PUMP.-W. Atkinson, Gardner, 111.

STEEL MANUFACTURE .- T. S. Blair, Pittsburgh, Pa. TAPE WEAVING MACHINE .- F. F. Burlock, Birmingham, Conn.

TRANSMITTING MUSIC BY ELECTRICITY.-E. Gray, Chicago, Ill.

Recent American and Loreign Latents.

Frederic J. Hoyt, Batavia, N. Y .- The object of this invention is to render the roofs of buildings in blocks, or where built close to one another, not only waterproof but fireproof. The ordinary flat roof is built on an incline from front to rear, and is covered with a waterproof composition. The front wall is extended a foot or more above the roof. walls and rear wall are brought to a level with the front wall, leaving spaces in the side walls near the top, for fitting in joists three feet apart, on which, from front to rear, strips of wood are fastened on edgewise, one fourth inch apart. This is covered with a waterproof composition.on top of which is placed two to three inches of loose gravel, screened so that none will pass through the openings into the lower roof. The water passing through this upper roof falls on the lower roof, and runs off by conductors arranged through the wall and into the lower roof in the ordinary manner, which also serve as air holes to ventilate the space between the two roofs.

Improved Lantern.

Daniel Lordon, Fremont Center, Mich.-The bottom of the lantern is made double, with a series of holes connecting with a hollow space for purposes of ventilation, a chamber beneath the wick chamber, and a tube. connected therewith, which passes upward through the globe. An oil tube on the globe connects the oil chamber with the wick chamber. A wick in the end of the oil tube may be adjusted to allow the oil to flow to the wick chamber fast or slow. There is an inverted funnel over an opening through the oil chamber connected with the tube by which heat is conducted down beneath the wick chamber. A strong current of heated air passes up through the opening, and is caught by the inverted funnel. The oil in the wick chamber is thus soon heated, and the burners consequently afford a clear and bright flame.

Improved Expansible Wedge.

Robert Nesbitt, Franklin, Pa., assignor to himself and J. E. Tikiob, same place.-This wedge is composed of two tapering pieces, triangular in cross section, having the outer edge of each piece serrated to prevent withdrawal. A tapering screw engages with a tapering female screw, cut between the two parts of the wedge, and, when driven down, expands the

Improved Machine for Perforating Paper

Lyman A. Upson, Enfield, Coun.-This invention consists of a serial punching machine, for parforating duplicate sets of pattern cards for jacquard or figured weaving, and for perforating figures or designs for other purposes, in which the punches are arranged so that, for making different patterns, some of them may be permitted to rise and not perforate, while others are hold so as to perforate, the material to be perforated being moved against the punches. A perforated sexagon beam, termed a card cylinder, working the pattern cards of the pattern to be perforated, is combined with the punching machine, and is so contrived that the pattern eards of the pattern to be perforated or duplicated move keys (which act as stops to punches) from over the punches which are not to act, and allow them to rise and allow other keys to remain over those punches which are to act, and retain those in their working position; or the operation may be the reverse of this, moving keys over punches which are to act, and allowing the keys for punches which are not to act to remain stationary. After each operation, there is a plate so combined with the working of the per forated cylinder, and keys which act as stops to the punches, as to return all the keys to their first position for the selection from the whole by the next pattern card, and thus cause the perforation to be made in accordance with the pattern to be duplicated or perforated, whatever it may be

Improved Sad Iron.

Charles R. Rathbun and Henry Shaw, Worcester, Mass.-The iron has two holes bored in it close together, near the center of the top, in its longitudinal axis, said holes being slightly inclined from each other from the top downward. The standards are jointed together, and below the joint have the vertical portion fitted to enter the holes. Above the joint they branch apart wide enough to receive a wood handle, which has a rod extending through it, with a screw-threaded projection at one end screwing into one standard, and a square and round projection at the other end passing through a square hole in the standard, and having the cam pivoted to its end. The cam is arranged to press the standards toward the handle when turned downward, so as to cause the parts to bind in the holes, and thus make the handle fast to the iron. By releasing the cam, and shifting the round part of the rod into the hole of the standard, the rod may be turned to adjust the handle for holes, more or less distant from each other, or of different sizes, and to regulate the binding pressure.

Improved Earth Auger.

Dexter Page, Monticello, Iowa.—The sand auger is provided with valves. which take up the locse substances fed by the cutters of the suger. A cylindrical bucket fits tightly to a rim of the auger, and slides by means of its conical top part on the auger shaft, to which it is firmly applied by a set screw. The conical top prevents the bucket from catching under the curb when working inside or under it. The load of the bucket is readily discharged at the top of the well by loosening the set screw and raising the bucket, the sand flowing instantly out between the auger and the lower end of the bucket. When the bucket is filled with muddy water the sediment closes every crevice in the bottom and makes the bucket therefore watertight.

Device for Keeping Steam Boilers Clear of Scale and Sediment

William O'Brien, Mattoon, Ill.-The scraping frame is composed of longitudical bars, having cross bars firmly riveted or bolted to them. The two cross bars at the ends of the frame are provided with eyes. Stationary rods are attached to the sides of the boiler, which support the frame by means of these eyes. The frame, as a whole, is an arc of a circle of a diameter corresponding with the boiler. Scrapers are attached to the bottom of each cross bar, which, as the frame is moved back and forth, are placed so as to just clear the bottom of the boiler and scrape therefrom any sediment or scale which may settle on the bottom. This frame is operated from the front of the boiler by means of a rod, which passes through the head.

Improved Riding Plow.

John H. Pavton, Rautoul, Ill.—This is an improved riding or sulky plow so constructed that it may be readily adjusted to plow deep or shallow, of to turn a wide or a narrow furrow, and may be easily raised from and lowered into the ground. The cutter is rigidly connected with the axle, so a to be entirely independent of the plow, and so as to be held firmly to its

Improved Gang Plow.

Finler R. Crothers, Sparts, Ill.-This improved gang plow is so con structed that the plows may be readily adjusted to cut wide or narrower furrows. The tongue may be moved toward either side, to adjust it for three horses while keeping it parallel with the line of draft, and without moving the line of draft from the center of the machine

Improved Car Coupling.

Theo. T. Snotwell, Osage, Iowa.-This invention relates to mean whereby great simplicity, efficiency, and economy are imparted to the ordinary car coupling, by dispensing entirely with the complication of parts now in use and combining a coupling pin and crank shaft so that the former is held up by a weight or spring, yields to the pressure of an incoming link, and rises to lock the link as soon as the latter has ceased to bear upon it.

Improved Bolt Heading Machine.

James and John Kennedy, Plainville. Conn.-This invention consists in several important changes in the ordinary machines for making square necked bolts, whereby the machinery is simplified and rendered less liable to accident, while much greater uniformity and excellence in the manufac

Improved Car Coupling.

Daily S. Moore, Chicago, Ill.—This invention relates to that particular class of car couplings wherein each drawhead is provided with a horn over which the link is passed. The invention consists in novel means for automatically coupling with such a device, and also in means whereby the drawhead may be better adapted to this mode of coupling.

Improved Churn.

Nathaniel Ewing, Houston, Texas.-This invention relates to means whereby the dishers of plunge churns may be speedily, conveniently, and at any one time and also whereby a detachable churn itself may be easily and securely fastened to a frame just previous to the commencement of the churning operation.

Surfacing Sheet Iron to Resemble Russia Iron.
John Stackhouse, Alleghenv, Pa.—The sheets of ordinary iron of good quality are placed in packs of four sheets, and immersed in a solution of oxalic acid and water. When the iron is heated, the water evaporates, leaving a slight film on the surface of each sheet of iron, which is con verted into carbonic acid gas. This gas combines with the iron, and hardens the surface. The surface of the iron is, consequently, left clean, and takes a high polish when sheets are rolled, the iron resembling the best quality of Russia sheet iron.

Improved Water Wheel.

John W. Ross, Delphos, Ohio.-This invention relates to a turbine wheel in which the buckets are arranged to admit the water at an angle of ninety degrees, bot ween a horizontal and a vertical line. The buckets are formed at the upper end on the inner curve of this dome-shaped chute rim, and they are concaved in cross section on a radius a little smaller than their breadth at the ton. From the ton they widen downward, so that from the quarter circle of the top they increase to nearly three quarters at the lower end, where, by their spiral curve, they come to the form of an unright trough, from which they discharge the water directly downward. By this curved or dome-shaped form of the chute rim and the upper end of the backets, combined with the concave shape of the body of the buckets, the water is delivered to the wheel, flowing direct and in solid columns, in which it is most effective.

Improved Corn Dropper.
Richard Peter Montague, Whitley's Point, Ill.—The frame of the device consists of two side bars and two cross bars framed to each other. To the axle is attached a cylinder, in which is formed a zigzag groove, the sides co which are concaved to receive the ball pivot, which revolves upon a bolt attached to the end of a lever, so that the said lever may be oscillated by the advance of the machine. The lever oscillates upon a long bolt, upon which is placed a coiled spring, which holds the said lever down to its place, and the elasticity of which allows the lever to move up and down upon the bolt as the device changes its position in passing over uneven ground. The forward end of the lever is pivoted to the dropping slide of

Improved Harrow and Cultivator Teeth.

Stephen J. Nason, South Berwick Junction, Me.—This invention consists in a double harrow tooth, pivoted so as to be self-adjusting and self-sharp The teeth are made double, and the working parts are made in th shape of right angled triangles, placed with their inclined sides forward. The triangular parts are parallel with each other, and are connected at their upper edges by a place, which is pivoted at its forward part to the

Improved Damper.

Matthew Howles, Hamilton, Canada.—This invention consists of damper which is weighted at one side, and provided, at the outside of the pipe, with a notched disk keyed to the projecting end of the shaft. A sliding bar is guided in a case above the disk, and engages the notches of the same, so that the damper is retained securely in any desired position

Improved Seal Dip.
Benjamin F. Reinmund, Lancaster, Ohio.—This invention relates to and consists in means by which gas may be transferred from the retorts to the condenser or gas main, with great facility, dispatch, and convenience.

Improved Washing Machine.

George A. Newell, Wilmington, and John N. Stallings, Kenansville, N. C.-As the water boils, it is forced up the sides of the boiler and clothe holder, and through holes upon the clothes, which will soon become saturated. The squeezer, as it vibrates, expresses this water, which serves a a vehicle for carrying dirt into the bottom of the chamber, from whence it will flow back, through covered holes, to the boiler. This is continued until all impurities are eliminated from the clothes.

Improved Sewing Machine.

Silas H. Hall. Ottawa, Kan.-The needle has its shank flattened on one side, the socket being of corresponding form; and a notch, in the side receives a slide to hold it from dropping out when the set screw is loosened e detachable head holds the needle so as to oscillate it a little, to adjus and line the eye properly. A set screw, for fastening the needle in the head. passes through a slot in a spring, hanging down from the needle bar, and prevents the head from turning too far. There is a clamp and a thumb screw, for fastening the presser to the presser bar by securing a stud on the presser in the eye of the bar, so that the presser may be changed without the use of a screw driver. There is a horizontal slide in a groove, in the side of the stationary arm, with a stud pin, which enters a curved came slot and operates the needle arm. The slide is worked by a crank on the top of a vertical shaft, which is to be turned by a disk running against the driving wheel, to be turned by friction.

Improved Center Piece and Cover for Cooking Stoves

Mary L. Melville and John S. Kidd, Brooklyn, N. Y .- It is proposed to onstruct pot holes in the top plate in clusters with one or more straigh sides, according to the number of pots to be clustered together, and thus adjust them so that the whole of the middle portion over the hottest part of the fire will be covered by the pots, having flat sides and standing close together, and all of the available portion of the heat thereof will be util ized. The invention also relates to hinging covers to the stove, so that they may be turned up and rest on the edge by the side of the pot, and thus save the labor of lifting them off and on the stove. The joints of hinges will be on the straight side; and where two or more holes are used the covers will be jointed to the cross pieces, so as to swing up between the

Improved Wheel and Axle for Vehicles. Sylvester H. Dailey, Olcott, N. Y.—The wheels which revolve upon the axle are made with wide rims projecting upon the outer sides, and having gear teeth formed upon their inner surfaces. The journals of the axic project upon the outer sides of the wheels, and are squared off close to the body of the said wheels, to fit into square holes in the center of bars which are placed in vertical positions, and to the arms of which are at tached gudgeons, upon which revolve gear wheels of a diameter equal to about one third the diameter of the wheels. The teeth of the lower whee mesh into a gear wheel which runs upon the journal of the axle, and is formed with a sleeve which extends out nearly to the end of the journal of the axle. Upon the sleeve, close to the wheel, is placed a gear wheel, the teeth of which mesh into the teeth of the upper gear wheel. A spring is coiled around the outer part of the sleeve. By this construction, as the vehicle is drawn forward, the draft applied to the axle will act upon the upper part of the wheels, so that less power will be required to draw the machine than would be necessary were the wheels constructed in the usual way.

Improved Feed Gage for Printing Presses.

John H. Pinks, Woodstock, Vt.-This invention consists of a pair of registering gages for receiving and holding the paper sheets to be printed mounted on jointed arms which are pivoted to the tympan clamp, and so contrived that they can be shifted to hold paper of any size that can be printed in the press.

Improved Clothes Dryer.

Dennis L. Huff, Bay City, Mich .- There is a disk to which the arms are attached so as to radiate from the center, and by which they are mounted on the top of the post, to revolve horizontally. The said disk is provided with a spindle. This disk covers the socket in the post, and prevents it from filling with snow and water, by which the spindle would otherwise freeze fast in cold weather. To occure the arms to this disk, the ears on the upper side at the edge and the boss at the center are provided, and a hole is made through the ears and others through the boss, coinciding with them radially, descending from the ears to the center of the boss. On the under side of the disk are strengthening ribs, which unite in the spindle at the center. The post has strengthening ribs and a strengthening collar around it at the bottom of the socket, where it is subject to the greatest strain by the spindle.

Improved Cotton Press.

John Gramelspacher, Jasper, Ind.—The follower is attached to the cross nead, and both are worked by rods. The latter are operated by levers and cramping pawls. There are also griping pawls for holding the rods while the griping pawls let go. The cramping pawls are connected to the levers by a yoke, and they have a spring under them for throwing them up, so as to release the gripe on the rod; also to raise them for taking hold again as soon as the levers let go. The pawls are coupled to the frame by the link and held by a spring, so as to gripe the rods and hold them against going back. A yoke is provided with each griping pawl to hold it down against its spring and prevent it from griping when it is desired to raise the follower. Bars are attached to the two sides of the press case, with holes at the slots in the sides of the case, to introduce rods above a quantity of pressed material, not enough for a complete bale, to prevent it from springing up while the follower is raised to press in another portion.

Improved Barrel Head.

Owen Judge, Carbondale. Pa.-The head of this barrel consists of four pieces: two principal pieces which are so much less than semicircles that they may be crowded from the middle to the right and left into the croze, and two short pieces of sufficient width to complete the head, but connect ing and lapping at the center. The inner edges of the principal parts are beveled. The smaller pieces are beveled to fit this space, so that When their outer ends are placed in the croze, and they are forced down by the central bolt, they act like a wedge to press the parts laterally, while making tight joints with them in the middle of the head. A nut plate is firmly attached to the center of an anchor piece. Into this a lock is screwed which forces down the pieces to a level and forms a tight head.

Improved Gas Regulator.

Jules Anselme Crété, Corbeil, near Paris, France.—This is a regulator for gas and other fluids, in which a ball is confined in a tube, through which the fluid passes, and rises or falls as the pressure is greater or less, thus obstructing the delivery. The apparatus consists of a chamber fitted on the gas burger, the water pipe, etc., and formed at its upper part with a central channel of definite section, on the inner surface of which grooves or recesses are formed, which increase the sectional surface thereof. The number and section of these grooves or recesses is so calculated that, supposing the central channel to be obstructed, there will pass through the grooves (which constitute so many distinct passages leading to the burner proper, or to the water outlet) only a desired quantity of gas or water; or, in other words, the regular delivery. The lower part of the central channel is conical, and the body of the regulator is so set that when the delivery of gas or water is shut up, a small sphere rests on a seat at a certain distance beneath the cylindrical portion of the channel or passage. The seat consists of two or three pins, which retain the sphere above the center of the inlet pipe without closing it completely, leaving around the same free passages, while the space between said seat and the grooved channel forms a case or chamber, into which the sphere can rise. The operation is as follows: The delivery cock being shut, the sphere stands resting on its seat. If, now, the cock is opened, and the pressure is superior to two fifths of an inch, the sphere then will rise, and, getting near to the conical part of the central channel, will give access to the burner of only the quantity of gas passing through the grooves in said channel and the annular section existing between said sphere and the channel surface. Should the pressure increase, then the sphere will narrow more and more the annular space, so far as to completely annul it. and the gas will then escape only through the grooves, which are adapted for delivery of a volume of gas sufficient for the normal consumption of the burner. When the pressure subsides, the inverse effect will be produced, the sphere lowering and thus increasing the escape section. When the pressure gets beneath two fifths of an inch, the sphere will drop again to its seat, and the gas will escape through the entire channel and its grooves

Improved Pocket Book.

Daniel M. Read, New York city.—This invention consists in an improved fastening for pocket books, etc., in which a part of the main plate is mova ble, and has teeth formed upon its inner edge to take hold of the catch attached to the flap of the pocket book. The sliding part has an arm, the ends of which overlap the plate to keep the said part in place. The sliding part is moved back by a knob to unfasten the catch, and is connected with the end of the arm by a pin which passes through a slot in the plate. The sliding part is held forward by a spring.

Improved Artificial Stone.

Ernest L. Ransome, San Francisco, Cal.-This is an improved process for indurating and removing the excess of moisture from artificial stones by the aid of heat and moisture. If the stone contains soluble silics, it is first Immersed in a solution of any of the compound silicates. The maximum temperature of the solution should be about 212° Fah. When the stone has been subjected a sufficient length of time to the action of this bath. the stones are removed and placed in a separate vessel. The stones are next surrounded with an atmosphere of about their own temperature, which is moistened by steam, the object being to obtain a greater quantity of moisture in the atmosphere surrounding the stone than would result from the conversion of the moisture in the stone to steam. After maintaining this moist atmosphere at a temperature long enough to convert the moisture in the stone to steam, the amount of moisture is gradually reduced, while carefully regulating the temperature. Artificial stone which does not contain soluble silica need not be subjected to the hot bath, but will be seasoned and indurated by being subjected to the moist atmosphere and subsequent dry heat. By the above described process the surface of the stone s speedily indurated, while heat and moisture are conveniently conveyed to the mass, and by the use of the atmospheric treatment the obnoxious surface cracks, consequent upon variable shrinkage of the mass, and so frequently met with in artificial cement stones, are prevented.

Transparent Fluid Compound for Engraving Purposes.

Frederick Diffany, Newark, N. J.-This compound is used for engraving with the sand blast when a large surface is required to be cut away, such as in bracelets, watch cases, etc., for example. When it is desired to ornsment a bracelet, the pattern is drawn with the compound, and such portions covered as may require to be left untouched by the action of acids or the sand blast. The piece of metal thus prepared is set aside for a few hours until the compound stiff ins, when it is ready to be treated with the sand blast, which will rapidly cut away all such parts left uncovered. The comound is composed of benzive, ether, spirits of turpentine, india ru bber shellac, dragon's blood, mastic gum, and alkanet.

Improved Medical Compound or Salve,

James W. Miller, Leesburg, Tenn.—This invention consists of a com-pound composed of slippery elm bark, the plant known as life everlasting, mullein tops, and pure spring water. These ingredients are boiled down then beef tallow, mutton tallow, English rosin, beeswax, and neat's foot oil are added. By this method a healing salve is produced, which is a remedy for all descriptions of sores, wounds, bruises, etc.

Improved Piano Sto of.

♦corge A. Ramseyer, New York city.—The styn dard, which is supported at the ends in the cross bars of the stand, has the nut fitted on it. The nut is provided with the branching arms, which extend above the upper cross bar and support the seat sufficiently above it to allow the necessary play for it to be adjusted to vary the hight. A friction pand holds the seat, by binding the nut on the standard, and is so arranged that the downward pressure on it by the standard causes it to gripe the standard and bind it fast. By lifting the seat up, the gripe of the pawl is destroyed, and the seat may be raised without manipulating the pawl, but to lower the seat the pawl has to be held away from the standard. The sent may thus beadjusted much quicker than with a screw, and without revolving it.

Improved Manufacture of Friction Matches.

José J. Machado, Havana, Cuba. - This invention consists of the preparation of the matches with a composition not liable to ignition, except on a prepared surface of amorphous phosphorus, in such a manner that part of the match is covered with a slower burning composition, while the point orend is prepared with greater affinity to the surface for more rapid ignition. The combustible composition is made entirely waterproof by dipping it into a solution of alcohol and tannic acid.

Improved Driving Rein.

on consists of reins or ws, Chaska, Minn.-T a cord connected to them, arranged through the bit ring, around the bit and under the under jaw, from one side to the other, so that the strain tends to gripe the law very firmly between the bit and the part passing under the jaw. By this means a powerful effect is produced on the horse, greatly interfering with his running. It is also proposed to connect the reins to the bit ring by other safety straps, to come into action in case the aforesaid cord breaks

Improved Grain Separator.

Frank Johnson, Fredericksburgh, Mo.-To the upper forward part of he shoe is attached a board upon which the straw and grain are received from the thrasher. The upper part of the receiving board is stationary, and the lower part may be hinged to said upper part. The lower edge of the lower part is secured adjustably to the shoe. To the adjustable board are attached fingers about three inches apart, and two feet in length. along which the straw slides while the grain drops through. To the shoe' below the fingers, is attached a frame, to which are attached short tongues. which enter grooves in the side boards of the shoe, so that the forward end of said frame may be adjusted higher or lower by shifting it from one to another of said grooves. The rear end of the frame is supported by bolts, which pass through the shoe. To the side bars of the frame are attached cross slats, which are arranged one inch apart, and the forward edge of each rear slat one balf an inch below the rear edge of the next forward slat. To their rear edges are attached wires about one quarter of an inch apart, and which project about four inches. The forward edges of the slats are made thicker and are beveled off, so as to allow the grain to pass through, and also to give the blast of air a proper direction to blow off the chaff.

Business and Lersonal.

The Charge for Insertion under this head is \$1 a Line

Annealer Wanted-To take charge of the give reference, and state where and how long he has been engaged in the business. Address John H. Thomas & Co., Dayton, Ohio.

Wanted Address-Maker of coal convever Sam'ı M. Van Clief, 27 Rose St , New York

Old Battery Zinc Bought—7c. per pound paid for old zinc battery plates. Parties out of town will please send the above stock C. O. D., and it will receive prompt attention. Thos. Binns, 343 Leonard St. Williamsburgh, New York.

Manufacturers of Scroll Saws, send circulars to J. A. Fie d, P. O. Box 802, Racine, Wis.

Compound Propeller Pumps, for Mines, Quaries, Canals, and Irrigating purposes. Circulars on application to Hydrostatic and Hydraulic Company, 913 Ridge Avenue, Philadelphia, Pa

To Manufacturers and Amateurs—Solutions for covering all kinds of metals with different metal, either by Electro Plating or chemical process, always on hand, with reliable direction for use. Address Alb. Lovie, 222 N. 4th St., Philadelphia, Pa

The Taper-Sleeve Belt Pulley cannot be thrown out of balance—has no keys or key seats to man hubs or injure shafting-no set-screws to catch clothing or belting, or, in slipping, to ring shafting. One Pulley sent on trial to any part of the U.S. A. B. Cook & Co.

A cheap and efficient receipt, and plain directions for removing scale from Boilers, and keeping them free, will be sent for 50 cents, by H. F. Henry, Box 323, Pittsburgh, Pa.

A Stationary Engineer wants a Situation; will take charge of one or more Engines. Can give the best of reference. Address E. F. Shaw, 117 South Second St., Philadelphia, Pa.

Wanted—Agents to sell territory for Hoyt's Fire and Water Proof Roof, noticed in this week's List of Patents. Address, with stamp, F. J. Hoyt, Bata-

Architects and Builders, send to Charles K. Bill, 753 Broadway, for Catalogue of Photographs of New York City and Central Park.

For Sale, Cheap—Second hand Machinist's Tools. D. Frishle & Co., New Haven, Conn.

Pattern Letters and Figures, to put on patterns of castings, all sizes. II. W.Knight, Seneca Falls, N.Y.

We make to Order Iron and Steel Drop Forgiags of every description. R. A. Belden & Co.,

Wanted Agents Asbestos Felting Co., 316

A machine that actually pays its cost in 30 days! Made by Hamphrey Machine Co., Keene, N. H. 8 H.P. Baxter Engine, Allen's variable Cutoff, 11x24, Todd & Rafferty 18x42, 45 others, new and 2d hand, with Upright and Horizontal Boilers, Steam Pumps. &c., each fully warranted. Wilson & Roake, Water and Dover Sts., N. Y.

A few copies of the Manual of Power for sale. Price \$3. Address Sam'i Webber, Manchester, N. H.

For Sale—Lathes, Drills, lot of Machine and Botter Tools, W. McCollum, 333 Pearl St., N. Y. For Solid Wrought-iron Beams, etc., see adverdisement. Address Union Iron Mills, Pittsburgh, Pa., for lithograph, etc.

Steam Air Pump Wanted—A good Second-Hand Steam Air Pump, capable of a pressure of at least 40 pounds. Address J.Barnard, 23 So. 3d st..Camden, N.J.

Button-Hole Worker—Patent for Sale—Sample worker sent for 75c. A. W. Webster, Ansonia, Ct Wanted-Circulars and Price Lists from Makers of small Water Motors, suitable for running light machinery. Address Porter Blanchard's Sons Concord, N. H.

Safe Investment.—For Sale—Big Muddy Coal, Timber, and Farm Lands. The whole or one inter est in 135% Acres of the Big Muddy Smelting Coal Lands, in Jackson County, Illinois. Vein 3 and 6 feet in 80 feet from surface; five improved Farms, with 236 acres under fences; Timber, such as White and Eurr Oak, Walnut Poplar, Ash; being 500 acres. The Timber alone will pay for the land. The St. Louis and Cairo Railroad runs through said lands, two miles from Murphysboro, the county seat of Jackson County, Ill. Will sell the whole for \$75 per acre, and take half or one third interest Address Dobschutz & Abend, Owners of three Mines in St. Clair Co., Illinois, Belleville, St. Clair Co., Ills.

Deane's Patent Steam Pump—for all pur poses-Strictly first class and reliable. Send for circular W. L. Chase & Co., 95 & 97 Liberty St., New York.

Spinning Rings of a Superior Quality—Whitinsville Spinning Iong Co., Whitinsville, Mass

Send for sample and price list.

Wanted—The Manufacture of "Specialties"

made mostly of Wood. Sayer & Co., Meadville, Pa. The Pickering Governor, Portland, Conn.

Portable Engines 2d hand, thoroughly over-hauled, at & Cost. I.H. Shearman, 45 Cortlandt St., N.Y. The Improved Hoadley Cut-off Engine—The Cheapest, Best, and Most Economical steam-power in the United States. Send for circular. W. L. Chase & Co., 95 & 97 Liberty St., New York.

Mechanical Expert in Patent Cases. T. D. Stetson, 23 Muray St., New York.

Gas and Water Pipe. Wrought Iron. Send for price list to Balley, Farrell & Co., Pittsburgh, Pa.

Forges-(Fan Blast), Portable and Station Roilers and Engines, Second Hand. Egbert Watson, 42 Cliff St., New York.

The "Scientific American" Office, New York, is fitted with the Miniature Electric Telegraph. By touching little buttons on the desks of the managers, signals are sent to persons in the various departments

of the establishment. Cheap and effective. Splendid for shops, offices, dwellings. Works for any distance. Price \$5. F. C. Beach & Co., 263 Broadway, New York, Makers. Send for free illustrated Catalogue. All Fruit-can Tools. Ferracute. Bridgeton. N. J.

Brown's Coalyard Quarry & Contractor's Apparatus for hoisting and conveying materials by iron cable. W. D. Andrews & Bro., 414 Water St., New York.

For Solid Emery Wheels and Machinery send to the Union Stone Co., Boston, Mass., for circular Lathes, Planers, Drills, Milling and Index achines. Geo. S. Lincoln & Co., Hartford, Conn.

Hydraulic Presses and Jacks, new and sec ond hand. E. Lyon, 470 Grand Street, New York,

Electric Bells for Dwellings, Hotels, &c Most reliable and cheapest Hotel Annunciator. telegraph outfits for learners. Ins'ts for Private Lines, Gas Lighting Apparatus, etc. J.H.Hessin, Sc. Cleveland, O. Engines, Boilers, Pumps, Portable Engines

For best Presses, Dies and Fruit Can Tools, liss & Williams. cor. of Plymouth & Jay, Brooklyn, N.Y. Price only three dollars—The Tom Thumb Electric Telegraph. A compact working Telegraph apparatus, for sending messages, making magnets, the electric light, giving alarms, and various other purposes Can be put in operation by any lad. Includes battery, key and wires. Neatly packed and sent to all parts of

the world on receipt of price. F. C. Beach & Co., 263 Broadway, New York. Rue's "Little Giant" Injectors, Cheapest and Best Boller Feeder in the market. W. L. Chase & Cr. 98, 95, 97 Liberty Street, New York.

For Surface Planers, small size, and for Box Corner Grooving Machines, send to A. Davis, Lowell, Mass.

Diamond Carbon, of all sizes and shapes, for drilling rock, sawing stone, and turning emery wheels; also Glaziers' Diamonds. J.Dickinson, & Nassau St.N.Y. Peck's Patent Drop Press. For circulars, address Milo, Peck & Co., New Haven, Conn

Small Tools and Gear Wheels for Models, List free. Goodnow & Wightman,23 Cornhill, Boston, Ms

The French Files of Limet & Co. are pronounced superior to all other brands by all who use them. Decided excellence and moderate costhave mad these goods popular. Homer Foot & Co., Sole Agents or America, 20 Platt Street, New York.

Mining, Wrecking, Pumping, Drainage, or Irrigating Machinery, for sale or rent. See advertisement. Andrew's Patent, inside page.

Automatic Wire Rope R. R. conveys Coal Ore, &c., without Trestle Work. No. 34 Dey street, N. Y

A F. Havens Lights Towns, Factories, Holls, and Dwellings with Gas. 34 Dey street, New York Beat Philadelphia Oak Belting and Monitor Stitched. C. W. Arny, Manufacturer, 301 & 303 Cherry St.. Philadelphia, Pa. Send for circular.

Temples & Oilcans. Draper, Hopedale, Mass Buy Boult's Paneling, Moulding, and Dove tailing Machine. Send for circular and sample B. C. Mach'y Co., Battle Creek, Mich., Box 227.



G. X. D. will find directions for removing stains from cloth on p. 171, vol. 30 .- C, N. F. will find directions for preparing sumach on p. 71, vol. 30.—G.F. will find a recipe for printer's ink on p. 154, vol. 30, and directions for galvanizing sheet iron on p. 59, vol. 24 .-M. W. C. will find a recipe for gelatin (isinglass) cemen on p. 27, vol. 30, and for cleaning brass on p. 102, vol. 25

J. S. asks: How small a circle can a small locomotive turn on without causing iriction enough to overcome the power of 2 one inch cylinders? The driv ing wheels are 4 inches in diameter and 6 loches between each driver from center to center, and 14 inches from the hack driver to the forward truck wheel. The truck wheels are 4 inches from center to center. A. It wil depend upon the play of the wheels on the track. You can strike arcs with different radii, and determine the question after a few trials. By making the intermediate wheels without flanges, you can turn the locomotive in a very sharp curve.

R. M. says: The present method for sawing marble is with sand and water, acted upon by a soft fron blade. 1. Can the teeth of a steel blade be hardened enough to saw marble and stand the wear for any time? A. It has not been found practicable. 2. If this would not answer, how would it do to use the steel blade instead of the iron, as we could put a great deal more pressure on it, and naturally do more sawing? A. There would not be any advantage, in our cpinion. We believe the diamonds are the only cutters that are prac-

J. B. F. R. asks: How long do you suppose a vacuum could be maintained if formed in an airtigh cylinder with a rubber leather piston? A. For ever, if the cylinder were perfectly airtight.

J. H. A. asks: What is the rule for calculating the blow of a steam hammer? We have a 300 lbs. steam hammer with a 5 inch cylinder and 12 inches stroke, working at a pressure of 100 lbs. to the square inch. What is the weight of the blow with the hammer working at full stroke? A. We do not know of any rule by which you can calculate this.

R. G. R. asks: Can you inform me of a cheap method of consuming the smoke, or part of it, from soft coal, in a furnace under two tubular bollers 42 inches by 12 feet each? A. A common plan, which is frequently successful, is to admit air to the products of combustion, after they leave the furnace. Others admitair to the furnace, above the fire. You will find a great deal of interest, in this connection, in Mr.Charles Wye Williams' works.

V. A. says: I have lately had an argument with a friend on the subject of the ball dropped down a hole through the carth's diameter. The subject, be ing conjectural, cannot of course be submitted to ex perimental research; but inasmuch as some of the well known principles of matter may be involved, we have agreed to abide by your opinion. He asserts that the ball, on arriving at the earth's center and losing its without passing the earth's center. disagree with him on the ground that his assertion is at variance with the theory of conservation of force, and am of the opinion that the ball will oscillate for ever from end to end of the diameter, provided that frictional orretarding media, such as air, etc., be excluded. Your opinion is respectfully sought on the question. A. We incline to your opinion.

W. S. B. asks: 1. Is the use of tobacco by smoking it injurious to the teeth? A. Yes. 2. If so whatpart of the tooth does it first affect? A. It affects the upper part of the teeth, near the gums. 3. What effect does it have on the brain, if any? A. There is no doubt that the use of tobacco has an injurious effect up on the brain. "Tobacco smoking excites an abundan secretion of saliva; hence some persons maintain tha tobacco smoking aids digestion. Smoking acts on the intestines as a slight purgative, and no doubt a pipe or cigar smoked after breakfast is beneficial to some per sons. Smoking to excess is no doubt a very harmful habit; it disorders digestion, greatly lessens the appetite, produces much restlessness at night, and weakens both mind and body. Chronic pharyngitis, and chronic dyspepsia in some instances, may be clearly traced to smoking in excess. Even amaurosis is said to be some times produced by excessive smoking. Kölliker teaches that nicotine quickly paralyzes the brain and destroys voluntary movement."—(Ringer.)

L. C. T. asks: With what tasteless composition can I coat the inside of a keg to make it air and gas tight? I have tried rosin 8 parts to 3 of beeswax melted and poured in, but without any good effect. think that the heat from the composition causes shrink ing of the staves, which cannot be tightened after the composition sets or cools. A. Take an aqueous solu-tion of gelatin, about 1 quart of gelatin to 3 quarts of water. Heat the barrel and pour in the gelatin solution boiling hot. Revolve the casks several times until you are satisfied that the gelatin has reached every part of the cask. Draw off the remainder. Allow the cask to become cold. Then pour a solution of tannin in water into the cask, in the same manner as the gelatin, except that during this process everything must be cool. Draw off the taunin solution and allow the cask to remain undisturbed for two or three hours, when you have a solid coating, upon the inside of the cask, of tannate of gel

How can I make root beer? To make root beer, take 3 gallons of molasses, add 10 gallons of water at 60° Fah. Let this stand 2 hours, then pour into a barrel, and add nowdered or bruised sassafras and wintergreen bark. each ½ 15., bruised sarsaparilla root ½ 15., yeast 1 pint water enough to fill the barrel, say 25 gallons. Ferment for 12 hours and bottle.

J. T. P. asks: 1. How much greater would be the heat in a box, filled with steam through a perior ated pipe, with the pressure in the boiler at 40 lbs. than at 20? A. Temperature at 40 lbs. would be 287° Fah. at 20lbs., 259° Fah. 2. Is there any instrument for measuring the heat in such a box? A. The temperature can be measured with a thermometer.

J. B. R. asks: What is the best method of extracting tannic acid from new white oak wine casks so as to make them perfectly wine clean? A. Ether is the best solvent, but being expensive you can use alco holinits place. The alcohol can be used again, if purifled by distillation.

L. G. D. asks: How can I prevent the bodies of butterfiles and moths from becoming oily, and secure those that are already oily from becoming more so? I do not wish to cut out the intestines, as that makes the body look unnatural. A. Soak the insect in benzine by dropping the liquid upon its thorax, continuing this until the insect is thoroughly impregnated even to the tips of its wings; then dry in the wind. Pin the insect under a window raised a few inches, or any other place where a sufficient draft of air can be obtained. The moth should be placed with its head pointing inside, so that the inrushing air may blow up the feathers of the insect and prevent them from becoming plastered or stuck to each other.

S. L. asks: Can you give me a simple process for making bone black or animal charcoal, used in the manufacture of blacking? A. Put clean bones in a crucible, close, and expose to strong heat till calcined. Cool the crucible, remove and powder the contents washthem in warm water, and dry.

G. H. asks: What is the process of staining glass, such as is used for church windows, etc.? A. The different compounds for painting on glass are glass es of easy fusion, colored with ground metallic oxide and laid on the glass with spirits of turpentine.

Will light, in passing through such glass, assume its color and transmit it to any object upon which it may be reflected? Will liquids so transmit their colors? A Yes.in both cases.

G. K. asks: How can I mix a cement that will harden under fresh or salt water, in 24 hours or less and be of a hard and durable nature? A. You do not state what use you want to make of the cement. There are several hydraulic cements; the following is one Powdered clay 3 lbs., oxide of iron 1 lb., boiled oil to form a stiff paste.

P. J. K. asks: I do not quite understand how it is proved that the earth is round, by viewing a ship on the ocean. The geography books say that the first part of a ship that is seen is the tip of the mast. How can this be, as water cannot be round, as it always seeks its level? A. Your idea as to water "finding its level" is erroneous. Water, by gravity, assumes the spherical form on the earth's surface; and the rotundity of the earth can be demonstrated by the means ou describe as well at sea as on land.

R. S .- The phosphorus light you mention is well known, and has been described in our columns.

C. W. says: On August 3 a brilliant star was seen in the west, immediately after sunset; it was as bright as the sun, and gradually faded away till no thing could be seen of it. What was it? A. Probably one of the meteors which are so very numerous during this month.

J. C. S. says: I wish to make some marine glue; in your excellent book of "Instructions for Obtaining Patents" you give directions for making the same, namely: Gum shellac 3 parts, caoutchouc 1 part dissolve in separate vessels in ether free from alcohol applying a gentle heat. An encyclopædia says, respecting ether: "Its odor is peculiarly powerful and pene trating if inhaled, producing insensibility to pain, etc. Great care should be taken not to pour it out with flame below it, otherwise an explosion of a dangerous character might ensue. Mixed with certain proportions of air, it forms a highly explosive compound. confess that, in the face of the above, I should be afraid to use ether for making glue until I hear further about it. A. If proper care be taken, the danger is small the necessity of pouring the ether out with a flame be neath it.

W. A. P. says: Please give me a recipe for glue that will be tough and strong, to fasten emery to leather. A. Marine glue, made of shellac and indirubberdissolved in naphtha, will probably answer well It is recommended by some to add a little milk to ordi nary glue, in securing emery to leather.

H. W. N. asks: Which goes the fastest, a shell boat pulled by two persons, using two oars apiece 10 feetlong, or one pulled by two persons using one oat apiece, 12 feet long, weights being equal? A. This is carcely a matter of theory, but is one of those ques tions which should be decided by direct experiment.

C. E. H. asks: Can a belt be laced so that same time be strong enough to hold from pulling out on a belt that has to be so tight as to be stretched on to the pulley by clamps? A. We think it is better for the

C. M. P. asks: How can I keep metal boxes from getting loose? Is there anything you can put on the iron before you run the metal that will make the latter stick? A. The iron should be recessed or provided with holes to retain the Babbitt metal in posi-

C. H. H. asks: What is wire drawing in a steam by contracting the opening through which it

By tapping the boiler gently with a light hammer, and udging by the sound whether the iron has deterior

B. asks: Is not an asymptote a line which, approaching a circle, continues to infinity without touching it? A. An asymptote is a straight line which continually approaches nearer to a curve, but neve neets it. The straight line is continually dividing the distance between itself and the curve, so that, between two successive equal lengths of the straight line, the distance between the curve and the straight line is only a fraction as great as it was before; but as there will always be some distance to divide, the two lines will never meet.

Can two bodies approach each other from opposite directions in the same line, without meeting? A. The possibility of the two balls continually approaching, and never meeting, might be conceived. Imagine them to be subject to a law by which the space through which they moved in one second was always half the distance between them at the commencement of that second. Then if the distance between them at any given point were 2 feet, it would be after 1 second, 1 foot; after 2 seconds. % foot: after 3 seconds. % foot: after 4 secnds, % foot, and so on; and if the law were unchanged the balls would never meet.

L. B. asks: Will a common cotton boat, ually called in South Carolina a mountain boat, propelled by an engine instead of poles, be subjected to United States inspection, and be required to have a li-censed engineer aboard? A. Yes.

A. W. S. asks: Having run an engine for two years, I want to learn to be an engineer. Can you tell me where to go to learn more of the business? A. Younced shop experience and education. Cornell Uni versity furnishes both. You could enter a machine shop and employ your spare time in study.

J. H. N. asks: What horse power steam engine is necessary to perform work on a farm, such as grinding. sawing, etc. ? A. From 3 to 5 horse power.

What is the capacity, in the indicated horse power of a steam engine, of a two horse tread power, elevated and driven by horses, in the mauner usually done by threshers? The horses are to be of medium size and capacity. A. From 3 to 4 horse power.

I. asks: A friend of mine affirmed that the revolutions of a wheel could be indefinitely increased by the use of a number of multiplying wheels, without increasing the motor power. I averred that this could not be done without increasing the motor power, for the weight of the wheels would counterbalance the rapidity of the motion; and that finally the mechanism would become so heavy that the number of revolutions would no longer be increased. Who is right? A. Every additional connection would require some power to drive it, and therefore your friend is in

J. R. S. asks: Is it a fact that ice houses take fire by epontaneous combustion? If so, I would like a scientific explanation of the matter. I have noticed that there have been quite a number of ice houses burned this season, and that the cause was attributed to spontaneous combustion. One was burned in Massachusetts on the night of July 31. The building was 40x30 feet, with 20 foot posts made as tight as possible, with no means of ventilation; it was filled to the plates with ice packed in fine sawdust. The parties owning the ice had a quantity in another building packed in small hay: after using the ice that was packed in hay, they dried the hay and spread it upon the ice in the ice house. Four days after the building was discovered on fire, the fire bursting from the roof. A. We are not aware of any other case in which the origin of a fire in an ice house has been attributed to spontaneous combustion, although the barning of ice houses is a somewhat frequent event. Workmen so commonly smoke pipes about their work that we would be inclined to attribute the origin of these unfortunate disasters more to this cause than to any other. We would be pleased, however, to receive from our correspondents any addi-tional facts bearing upon the subject. As to providing special means of ventilation for ice houses, we understand that it is considered by many essential to the proper preservation of the ice to do so,

S.E.J.says: If we have a plane surface containing a square foot or yard, how much more pressure will there be onit when it is placed so that the wind can blow square against it, than when it is placed at an angle of 20°, 30° or 45° to the wind? A. Experiments have not been sufficiently extended to enable this question to be answered exactly. Robins and Borda's experiments, however, seem to show that the pressure on oblique surfaces varies nearly as the sine of the angle of incidence.

C. D. says: Please give me the number of figures that it requires to make a billion. A friend says that 3.750 340,240 stand for three billion, seven hundred and fifty million, three hundred and forty thousand, two hundred and forty; and by consulting the arithmetic I find that he is right; but when I go to Webster, I find that it requires a million of millions to make a billion, which would be 1,000,000 000,000, or 13 figures. A. In French numeration, commonly employed in this country, a billion is a thousand millions. In the English millions; and the first example, read by the English numeration, would be three thousand seven hundred and fifty millions, three hundred and forty thousand, two hundred and forty.

A. L. K. asks: What are the three and five cent pieces (now in use) composed of? A. Three fourths copper and one fourth nickel. The five cent piece weighs 77 16 grains; and the three cent, 30 grains.

G. A. says: J. S. S. says that he runs one pair of turrs (or rocks, as he calls them) on 40 lbs. of steam. I should like to know the size of his boiler and engine, also the size of stones, and kind and quality of ork done. I have a tubular boiler, 10 feet long and 4 feet in diameter, with 72 two inch tubes, with a grate surface of 16 square feet. The engine has two cylinders, 5% inches here x 12 inches stroke, running 105 revolutions per minute, cutting off at 1/2 stroke. We cannot run with 40 lbs. of steam; with 60 lbs., we cannot grind over 100 bushels of cornin 10 hours into feed meal. I think we have a good boiler. The engine will not give us the amount of power we want. Will you give us your opinion, and will J. S. S. further explain his case? It might be well to run your engine faster. A good engineer could readily ascertain whether the machinery is doing as well as it should. We should be glad to hear again from J. S. S., in answer to the present corres pondent's inquiries.

- C. J. W. asks: 1. Given a set of four boilers, placed side of side; the steam is taken from each through a linch pipe which is carried directly to the front and connected with a 6 inch pipe running parallel with the fronts. From about midway between the ends of this last, a 6 inch pipe is taken to the engine. The total distance from the boilers to the engine is about 70 feet, and in this distance there are four right angles. The steam drums and pipe are all exposed to the air. Is there greater condensation on account of the right angles? It so, is the appreciably greater? A. Yes, to both queries. 2. Is the condensation probably much greater on account of exposed condition of drums and pine? A. Yes.
- M. C. H. asks: As to the relative properties of air and steam, which is the most comor essible, that is, the most clastic? If two boilers were charged, one with steam and the other with air, each compressed to a pressure of 100 lbs. to the square inch, and one of two engines of the same size be attached to each boiler, which would give the greater number of revolutions, everything else being equal? A. If utilized to the best advantage, the steam would give the greatest number of revolutions, since it can be condensed, while air is a permanent gas.
- O S. asks: Suppose a bottle, weighted with shot and so adjusted as to submerge it one inchbelow the surface of the water, he made perfectly tight, would the bottle continue to sink, until it reached the bottom: regardless of the depth, or would it find its equilibrium, and remain suspended between the bottom and surface? A. The bottle would continue to sink as long asits weight was greater than that of an equal volume of water; when the two became equal, then the bottle would come to rest.
- S. S. says: I have two wells, 4:36 feet apart. Which is the cheapest way to arrange a windmill to pump the water of both wells with one pump? One well is 20, the other 25 feet deep. A. About midway between the two wells, but far enough away from the center, towards the deepest well, to compensate for the greater lift.
- R. H. F. says: On p. 101 of your current volume, the following passage occurs, in reference to making screw dies: "Make an allowance for shrinkage in hardening, for all holes shrink in hardening." This I believe to be erroseous. Let some of your young readers test it; it may help to teach them methods of careful investigation. Take good steel, soft, and drill a hole accurately in it; take the same steel in the same condition (not having heated it meantime) and fit closely and very accurately the hole thus made, harden the steel with the hole in it, and apply the round steel in the hole; if it will not enter at ail, it is clear that the metal containing it has expanded inwardly; if it enters as before, otherwise. Now harden the steel that has been fitted in the hole, and it will be found not to enter the hole, whether the metal of the latter be hard or soft. Suppose that steel of proper dimensions be given an even and flussed surface, and a true and delicate circle be drawn thereon; then let the steel be hardened and the diameter of the circle be remeasured. The result, no doubt, would be an enlarged diameter, and that in consequence of the tension of the metal within the ctrcle. I believe that, if no metal were there, the circle would be unchanged: otherwise, if the circle were diminished, it would be contraction of the metal about the margin of the hole, not expansion in hardening. A. If an inch hole be bored in a piece of soft iron or steel, and the iron or steel be then hardened, the hole will be less than an inch. If a piece of round iron or with test than an inch. It a piece of the steel, an inch in diameter and 6 inches long when soft, is hardened, it becomes more than an inch in diameter and more than 6 inches long. A circle described on a solid face would enlarge from hardening; but if the metal were cut awayround the inside of the circle,'t will then become smaller. It is obvious that in the one case the metal inside the circle expands and forces the circle outwards, therefore enlarging it; while in the other case there being no obstacle to the metal finding room to ex pand inwards, it does so.
- E. H. M. says: I have in daily use twelve tanks (or, more properly, casks), holding about six hundred gallons each. They are built of best Michigan two inch oak, and are usedfor receiving spirits, about proof n strength. They often times leak. What is your opinion of an application of parailin outside, and what method would you suggest for an inside application, to be put on without taking end or head out? Would a satisfactory result be reached by placing sufficient parailin in at the bung and rolling the cask about till the insterial is wholly taken up? If any remain in the cask, would the parailin combine with the spirit or give it any flivor? Is it solld or liquid? If the former, how shall I manage for the purpose named? A. Paraflin arordinary temperature is a solid. It melts at 45° to 66°. We think it would be best for you to try an outside coating of paraflin on the parts which leak. It would be difficult to line the inside without taking out the head To apply the paraflin, nicht it in an iron vessel and pour on the parts to be treated; then use a hot piece of iron to rub the cooled parailin down smooth.
- E. L. S. asks: Why does the German student lamp fitcker, even with a new wick? A. You do not use the best of kerosene. These lamps absolutely require it.
- J.C. E. asks: Is it beneficial to a heavy rubber belt to keep it well coated with paint? A. I will be decidedly injurious, causing the belt to crack and eventually to tear.
- G. B. S. asks: What is the principle of the lactometer? Is it anything like the hydrometer? If not, in what respect does it differ? A. Hydrometer are of two classes. 1, of constant volume but variable weights; 2, of constant weights but variable volume. Hydrometers of the first class are used to determine specific gravity. Hydrometers of the second class (or which the lactometer is one) do not determine the specific gravity, but merely show whether a liquid is more or less concentrated. Pure milk is liable to greathanges in strength (owing to change of food, wet, damp weather, etc.), so that the lactometer is not to be relied upon to detect adulterations.
- J. M. T. asks: 1. Are resonators made as an article of trade? A. No, not in this country; they can be obtained at Munich. 2. Have they any definite form? A. They generally have a globular shape, resembling the heir external form a small mortar. 3. Should they constructed of any particular suostance? A. Helmholtz' resonators, one of which may be seen at the Stevens Institute, Hoboken, are made of plaster of Paris. 4. Is it the mass of air contained or the column that causes resonance? A. The enclosed air is the sonorous bedy and the substance of the globe has scarcely any influence on the tone. It is the volume of air which causes resonance. 5. Should the opening be of any specific size? A. The opening should have a definite size

- M. A. W. says: There are several marks on my face, the result of scratching while having the smallpox at the age of 7. My age now is 19. I have outgrown many of the marks, but the remaining ones give my face a somewhat rough appearance. Is there any possible way of removing them? A. Age is the only remedy.
- R. H. P. says: If I dissolve 1 lb. of Malaccatin in muriatic acid, and then precipitate the tin with zinc, how can I recover or bring back the precipitant to metallic tin? Can it be done in a lead crucible, and at what temperature? A. Precipitated tin can be reduced in a graphite crucible by mixing it with cyanide of potassium and a little carbonate of soda, and covering the charge with a layer of common sait. The freshould be a bright red and the crucible should be left in 20 to 30 minutes. The sample sent is not precipitated tin. Two assays of the sample were made, and failed to obtain tin; but instead, obtained iron. Are you sure about its being Malaccatin?
- W. H. K. Jr. asks: What ought to be the thickness at top and bottom of two square brick stacks respectively 100 feet and 140 feet high, each having an 8 feet square flue for the entire hight? A. For the 100 feet stack, make the walls 3 feet thick at bottom and 16 inches thick at top; and for the 140 feet stack 3 feet 8 inches thick at bottom and 16 inches thick at top, the brickwork being of hard brick and cement mortar. IT-18 answer was incorrectly given in our last issue.
- J. W. M. asks: How can I fasten ornamental center pieces, made of plaster of Paris, on to plastering? A. Stucco center pieces and ornaments of all kinds are put up after the second or brown coat of plastering—and sometimes the fluishing coat—is put on. Make a number of holes in the plastering down to the lath, and then fill them with white mortar, gaged or tempered with plaster of Paris; wet the ceiling well, and ornaments, at bottom; you can then stick them on with the gaged mortar as you please; and if well bedded into it, they will adhere. Clean off all loose mortar with a plasterer's brush and plenty of clean water, after they are set.

How can I polish plastering, when the last or white coat is of lime and plaster of Paris? A. In hard finishing walls, plasterers use an oleaginous substance called "elbow grease," by which they imply that the polish is put on mainly by much and hard troweling. Use cleax washed white beach sand in your finishing coat of lime and plaster; take your brush in one hand and your trowel in the other; first apply clean water and then follow it with the trowel, and repeat until the plaster sets and shows a polish.

- J. P. asks: Has a common underground clstern, well secured with the best of hydraulic cement, ever been tried as a receptacle for wine? When the cement is well set, would it be detrimental to the wine or the wine to the cement? A. We are not aware of any instance of the kind, and would not advise you to try it. The value of wine depending so much upon a certain delicacy of flavor, it would not be safe to subject it to the action of the crude materials of which such a receptacle would be made.
- W. G. R. asks: How can I test the effect of frost upon samples of artificial stone? Can I do it with sulphate of soda? A. Experiments of the kind referred to have been made by Professor C. F. Chandler, of the School of Mines, whom you may address at East 49th street, corner Fourth avenue, in this city.
- C. M. M. asks: 1. How truch power will it take to run a 24 inch plane: ? A. It depends a great deal on the speed at which you wish to run the machinery, and the depth of cut. It would be well to allow at least 10 horse power. 2. How much power is required to run a common wood lathe for turning table and bedstead turnings of walnut and maple? A. Allow 2 horse power. 3. How muca power is required for running a 16 inch circular saw for ripping 2 inch white oak plank? A. Allow 15 horse power. Of course, you can use a great deal more or less, as you desire, in each
- W. P. asks. What size and power of boiler would it take to heat with steam 4 rooms of 7,000 cubic feetesch? Are 2½ feet radiating surface sufficient per hundred cubic feet of room? A. Under ordinary ircumstances, a boiler that will evaporate from 1½ to 1½ cubic feet of water per hour ought to be large
- F. H. asks: 1. On a tramway, 1,400 feet long, will a full wagon, weighing 10,000 lbs., have sufficient tractile force to pull up the empty one, weighing 2,000 lbs., if the incline is only 1 in 400? A. Yes, if properly arranged. 2. What power of engine would be required to convey (by means of endless wire ropes) these full wagons, bringing them on the return, empty? A. About 10 horse power. Your other questions are of our elypersonal interest, and you should apply for an swers to manufacturers and dealers.
- H. B. asks: How many cubic feet gas would be required to lift one pound weight? A. Taking it forgranted that hydrogen gas is meant, it will require about 11 feet of nearly pure gas, as from the action of zinc upon actidulated water. Of common street gas (carburetted hydrogen), it would require about 30 feet to lift one pound weight.
- What would have to be the size of a vessel to contain 20 cubic feet? A. A spherical vessel (balloon) about 3 feet 4 inches in diameter will hold about 30 feet.
- F. Y. asks: What will remove tan from the face, hands, and other portions of the body without injury to the skin? A. Take of corrosive sublimate; grains, muriatic acid 30 drops, lump sugar 1 oz., alcohologos, rosewater? ozs.; agitate together till all is dissolved. Apply night and morning.
- M. S. H. asks: In boiling (or in keeping in hot water below boiling point) thoned articles in lywwater to removerosin. etc., the tinning sometimes becomes colored or stained dark, like lead. Can this be prevented by anything in solution in the lye water (that will not stain silver), or is there any simple way of brightening up the tinning. otherwise than by polishing? Could the darkened parts be varnished by some bright colored lacquer that would give it a nice appear nace? A. We have tried the experiment of boiling the tin with rosin in lye water; but the tin was not discolored. We cannot say, without having suitable specinens of the discolored tin, what would remove the stains in the way you desire.
- J. F. asks: Is there any agent except pervide of hydrogen (which I cannot obtain) by the apsitionation of which the whites of paintings (particular is water colors) which have been blackened by sulphurstred hydrogen gas may be restored without lipitry to the material on which they are painted, or to those pigments with which the white lead is associated? A. Peroxide of hydrogen is the only thing we have seen recommended for the purpose.

- C. G. B. fays: Please give me a full description of Robinson's ane_nometer, the size of wheels and number of teeth and pinions, also the size of cups as used in the United States signal service. A. Robinson's anemometer consists of 4 metallic cups in the form of hemispheres, on 4 arms at right angles. They are supported so as to turn freely about a vertical axis. The plane of the base of each cup is perpendicular. The action on the convex surface is less than on the concave surface, hence motion is produced. Making no allow-ance for friction, the center of each hemisphere moves with ½ of the velocity of the wind. An endless screw on the vertical axis gives motion to a series of wheels waich_can register the wind's progress to 1,000 miles Tie anemometer used by the United States signal ser vice is essentially Robinson's, but the special arrange ment of the wheels, etc., is a patented improvement.
- C. F. C. asks: 1. What are the proportions ised to sensitize the collodion for taking photograph: by the new method, without using the sliver bath, and also the best developer and fixing solution? A. The following are the proportions of the materials as given by Colonel Stuart Wortley in his new dry plate process, wherein the usual bath is dispensed with: Plair grains, nitrate of uranium 30 grains, nitrate of silver 15 grains. To purify the nitrate of uranium: Dissolve one part in two parts of ether, and let stand for some hours The water of crystalization in the uranium will fall to the bottom, leaving a top layer of pure uranium, and it is this top layer which is used for the preparation of the emulsion. It is desirable that this purified uraniun should have an acid reaction; and if it has not, add to i aminim or two of acid per ounce. Nitric acid is to be preferred, taking great care not to use too much. A strong alkaline developer is to be preferred. If very sensitive negatives are required, or very rapid develop ment, use bromide in the developer in minimum quan tity; if, on the contrary, you wish to be slow and sure use plenty of bromide and take time for development The light in the room must be as orange as possible more so than for the wet process. The following is the composition of the developer: Carbonate of ammonium olution (ninety-six to the ounce) forty drops; bromide of potassium (same strength) ten drops; pyrogalliacti colution, alcohol (same strength) twenty drops water, one ounce. 2. I am at a loss to produce good sensitive paper; please to tell me how it is albumenized and how to fume it. A. To albumenize paper: Take chlorideof ammonium 200 grains, water 5 fluid ozs., albumen 15 fluid ozs. Take the albumen from nearly fresh eggs, taking care not to break the yolk. Mix the ingredients and beat into a froth. Skim off the froth as ingrequents and beat into a rroth. Saim on the froth as the forms and place in a flat dish to subside. When the froth has partially subsided, transfer it to a tall and narrow jar, and allow to stand for several hours, that the membranous shreds may settle to the bottom. Then pour off the upper clear portion, which will be fit for pour of the upper clear portion, which will be fit for use. To apply albumen, pour a portion of the solution into a flat dish to the depth of 1/2 inch. Then take a sheet of paper by the two corners, bend it into a curved form, convexity downwards, and lay it upon the albuments. men, lowering the corners. The upper side remains dry Allow the sneet to remain one minute and a half, the raise Itana pla up to dry. To render the paper sensi-tive: Take bitrate of allver 90 grains, distilled water 1 Lay the sheet upon the solution in the same way as described for albumen : 3 minutes is sufficient con tact for thin paper, and 4 to 5 minutes for thick. Final ly hang up todry. 3. Can positive pictures be taken on the glass with the same process as negatives? 1 would not trouble you with these questions, but, living in the Sandwich Islands, I am so far removed from civilization hat it is difficult to obtain books, and the Scientific AMERICAN is my constant companion. A. Collodion positives, taken directly, need an image which is feeble though distinct. Iodide of silver is substituted for chloride, and a developing agent is employed. The sur face of the reduced metal must be whitened as much as possible. The developer should consist of sulphate of fron. To produce a dead white tint, use with acetic acid. The addition of nitric acid to sulphate of iron modifies the development, making it more slow and gradual. Too muchacid must not be used. It is best hat the nitrate bith should be additled by nitric acid instead of acetic acid. It should be tolerably concentrated. In regard to the collodion, if it is the ordinary lodized collodion, it should have some bromide added to The operator must be guided by the aspect of the developed image as to the necessary quantity of bro mide to be added. If the high lights appear too dense, more bromide must be added. If, however, the positive
- s gray and feeble, and this is not due to over exposure he proportion of bromide may be reduced. A correspondent sends us the following recipe: Blacking consists of a black coloring matter, generally bone black, and substances which acquire sglo-sby friction, such assugar and oil. The usual way asses; a little vinegar is then well stirred in, and strong sulphuric acid is gradually added. The acid, act ing on the salts of lime in the bone black, produces sul phate of lime and a soluble acid phosphate; the sul onate forms a tenacious paste with the other ingredi-en's, which can bespreadvery smoothly; the oils erves to render the leather pliable. This forms a liquid black-ing: paste blacking contains less vinegar. According to Liebig, in Germany blacking is made as follows: The bone black is mixed with one half its weight of molasses, and one eighth its weight of good olive oil; to which are afterwards added one half its weight of vdrochloric acid and one fourth its weight of strong ulphuric acid, mixed up with water to an unctuous paste." He asks: Is not the acid bad for the leather? A. Bone black consists of carbon 10 parts, phosphate of lime 84 parts, carbonate of lime 6 parts. Assuming the oone black to equal 100 parts, the hydrochloric acid 50 parts, the sulphuric acid 25 parts; there will remain 5 parts of acidnot taken up by the bone black. These 5 parts will be held in solution by 50 parts of molasses. and 12:5 parts of ollve oil, and water enough to make an unctuous paste. By this great dilution, the acid loses all power to damage the leather.
- W. H. S. asks: 1. How can I make white linen or cotten waterproof without discoloring the fabric or covering the texture? A. Pass the linen through a hot solution of weak glue and alum (1 oz. of alum to 2 qts) with a few pieces of soap added. 2. How can I make an adhesive substance that will not discolor white linen? A. Use white zlue. 3. What kind of varnish or other transparent substance will give linen a durable and finishing polish? A. A little paraffin added to starch will give it a brilliant gloss.
- M. S. says: I have a 12 inch belt (double thickness) connecting shafts 40 feet from center to renter, with an idler 4 feet 8 inches from the driven shaft. What amount of power will I gain by putting the idler half way between the two shafts? A. Unless the belt is very stiff and unyielding, we do not imagine that there will be any appreciable gain.

- H. P. asks: Do you think the moon has anything to do with rain? A. We have no conclusive vidence that the moon has anything to do with rain or in any way affects the weather except perhaps in cending to cause the disappearance of clouds under columns.
- Is there any danger in testing a boiler by filling it full of water and then slowly heating it? A. This is a method that we have frequently recommended.

What is the best color for painting the cylinder and steam chest of an engine? A. There is a black varnish made from mineral oil that seems to answer very well.

- L. B. asks: Which way will a moving railroad car be brought to a standstill the quickest, by applying the brake tight, allowing the wheels to revolve orby applying the brake so that the wheels will stop revolving and slide along on the rails? A. The former way.
 - G. P. S. asks: Are there any self-switching ngines in use? A. Not that we know of.

Is water compressible by freezing? A Itexpands. What is the velocity of a gale at an elevation of 100 feet above the surrounding country, and what is the pressure persquare foot? A. Velocity about 50 miles anhour, and force more than 12 lbs. per square foot. Are there any self-running solar cameras in use? A.

C. A. asks: What is the highest speed ever attained by any locomotive or train in the United States? A. Probably not much more than 60 miles an nour, though there are accounts of much greater speed. Is the dummy engine used to a great extent throughout the State of Pennsylvania, and what is the usua speed? A. It is not very extensively used. The speed is from 13 to 15 miles per hour.

Is thereany difference in the speed of the locomotives of this country and Europe? A. The average peed of express trains in England is, we believe, greater than in the United States.

- J. R. F. asks: In conversing about the Catfline process for making wrought fron, practiced in Northern New York, I was told that the workmen befleved that the fron necessarily contained sliver; and that if the sliver were extracted by means of a loadstone, the fron was thereby rendered worthless. What is the origin for such a belief? A. We never heard of this theory before.
- S. L. W. asks: I was once operating a plain slide valve engine, with pendalum governors. I would sometimes check up the speed, which then would run so slow that the governor would not have any effect on the engine. Having one cylinder cock open, the steam would rush out of it at intervals and the speed would increase as if the governor valve were in motion. Was this caused by the eccentric valve not being set correctly? A. This is very common with many governors which are not seensitive enough to provide for great and sudden variations in work. There does not seem, from your account, to be anything reconstructions of the setting of the side valve.

wrong in the setting of the slide valve.

Is there any such a thing as a Chinese sensitive leaf or plant? A. There is a sensitive plant, occurring principally in the tropics of America. Any flower raiser sould doubtless procure one for you.

1. How many m lesper hour will a 10 horsepower portable engine propel a flat boat, 60 feet long, 25 feet wide, with side wheel and breakwater? The boiler is to carry 100 lbs, steam, and the paddie wheels are to be driven with a belt from the engine. What would be the tunnage of such a boat, and how much water would she draw when loaded? A. Probably about two miles per hour. You can readily calculate the tunnage and draft by allowing 35 cubic feet displacement for each tun weight of the vessel and cargo. 2. This boat being my own property and carrying freight for the public, would the steamboat law compelmeto have licensed officers, and also to have my boat inspected? A. Yes.

- F.H.L.asks: What is the process by which brass is tempered? A. It is done by hammering or rolling.
- C. M. B. says: I made me an engine last winter with a cylinder 2x3½ inches, which I am using to run a small wood-turning lathe; the boiler is 12x30 inches and 1-16 of an inch thick. I am working steam at 50 lbs., and a friend tells me that my boiler will explode, for the iron should be as thick for a holler 1 foot in diameter as for one 4 feet in diameter, the steam pressure being the same in both cases. Is he right, and am I working my boiler at an unsafe pressure? It is strongly made with doubly riveted joints. A. Your friend is in error. A boiler four feet in diameter would only safely sustain one fourth of the pressure that could be maintained in one similarly constructed but only one foot in diameter. The pressure of 50 lbs. is not excessive, if the material and construction of your boiler are first class.

Would it not be advisable to galvanize the sheets for boilers to prevent rusting, and why is it not done, especially in small boilers that are only used occasionally? A. Small house boilers are frequently galvanized. It would probablybe difficult to do the work thoroughly enough, in the case of stationary and marine boilers, to ensure protection.

Inlooking over some back volumes of the Scientific American, I find (on p. 110, vol. 6) an answer to F. N.B. Is the 250 lbs. correct? A. Yes.

- G. T. P. says: How do you find the length of the chord of an are when the radius and the length of the arc are given, being 15 and 11 781 inches respectively? A. First find the circumference of the circle. It will be radius ×2×3°1416=94°2478 inches. Then the angle at the center of the circle, subtended by the given are, will be $\frac{11731}{94^22478} \times 3600 = 45°$. And the
- by the given are, will be $94\cdot2478 \times 360\circ = 45\circ$. And the required chord will be $4\cdot2\times(15)^2 2\times(15)^2 \times \cos(45\circ = 11\cdot45)$ inches, nearly. To generalize this method: Let R = radius of circle, a = length of arc, C = length of chord, A = $4\times360\circ$

angle at center, $\Lambda = \frac{8 \times 6007}{2 \times 31416 \times R}$ $C = \sqrt{2R^2 - 2R^2 \times 608 \Lambda}$

- J. S. asks: What metals are used to make white metal and what are the proportions of each? A. Tin 211bs., copper 04 ib., antimony 1-2 ib. 2. What will make a suitable metal for handles and mountings? A. Tin 141bs., copper 0-2 lb., antimony 0.5 ib. 3. What are the proportions of type metal? A. Lead 9 los., anti-
- H. P. M. says, in reply to H. B., who asks for a solution to remove the sand or scale from castings: The following will do it and is more simple than the one you gave: One part vitriol to four of water The castings need only be wetted either by dipping them in or pouring it on. In 12 hours, the scale withoroughly removed. They should then be w

MINERALS, ETC .- Specimens have been received from the following correspondents, and examined with the results stated:

A. K .- It is a sample of spiegeleisen. It is a valuable product, produced by smelting, in a blast furnace with charcoal, a spathic iron ore containing a large percentage of manganese.-W. H. R.-Your supposed animated horsehair is a species of the genus gordius, frequently found in still water; it is not thicker than a horsebair, and is popularly considered to be a hair of that description in the act of being transformed into an eel. Linnaus calls it gord us aquaticus.—J. P.—It is galena, an ore of lead.—A. B. C.—It is a sample of a fine quality of clay. Shale has the property (which clays hav) of capability of being kneeded up with water and (ashioned like paste by the hand; but it is a much stronger and firmer clay than the sample sent.— A. H.-It is magnetite, inclosing granules of apatite or phosphate of lime. All minerals are reported upon in the week in which they are received, except such few as require a longer period for analysis. The last have not altogether exceeded a dozen in number.

W. J. B. says: I have constructed two large sliding doors 10 feet high, 5 feet wide, and 2% inches thick. They run on a round track on the bottom, with small pulleys on the top. I have weighted them so that they will open themselves as soon as unlocked. and I want a device that will shut them after they have been open 2 or 3 minutes. Can any of your readers inform me of one?-D. W. asks: 1. How can I make a cheap sealing wax of a violet color? 2. How can I make a good indelible ink, to be used with a stencil plate, for marking clothing?

COMMUNICATIONS RECEIVED.

The Editor of the SCIENTIFIC AMERICAN acknowledges, with much pleasure, the receipt of original papers and contributions apon the following subjects:

On Popular Fallacies. By A. D. F. H, On the Cardiff Giant. By E. X.

P On the Movements of a Gum Ball. By

On the Philosophy of Thunderstorms. By J. H. G.

On Swimming with the Clothes On. By W. A. H.

On a Remarkable Prescription. By Z.T.D. On Strained Honey. By H. W. S. On a Family killed by Lightning. By P.D R.

HINTS TO CORRESPONDENTS.

Correspondents whose inquiries fail to appear should repeat them. If not then published, they may conclude that, for good reasons, the Editor declines them. The address of the writer should always be given.

Enquiries relating to patents, or to the patentability of inventions, assignments, etc., will not be published here. All such questions, when initials only are given, are thrown into the waste basket, as it would fill half of our paper to print them all; but we generally take pleasure in answering briefly by mail, if the writer's address is given.

Hundreds of enquiries analogous to the following are sent: "Please to inform me where I can buy sheet lead, and the price? Where can I purchase a good brick machine? Whose steam engine and boiler would you recommend? Which churn is considered the best? Who makes the best mucilage? Where can I buy the best style of windmills?" All such personal enquiries are printed, as will be observed, in the column of "Business and Personal," which is specially set apart for that purpose, subject to the charge mentioned at the head of that column. Almost any desired information can in this way be expeditiously obtained.

OFFICIAL.

Index of Inventions

FOR WHICH

Letters Patent of the United States WERE GRANTED IN THE WEEK ENDING July 28, 1874,

AND EACH BEARING THAT DATE.

(Those marked (r) are reissued patents.] Adding machine, F. S. Baldwin................................ 153,522

21dding macmino, t. D. Daidwill	100,000
Air motor, J. Laubercau	
Air to beer barrels, etc, D. and W. L. Adams	153 512
Amalgamator, J. Tunbridge	153,505
Anthracene, preparation of, Caro et al	153,536
Auger, carta, D. A. Hanks	153,484
Axle skein, J. J. Hutchins	153,569
Bag fastener, W. T. Johnston	153,572
Bag for guano, etc., B. R. Croasdale	158,477
Bag tie, S. A. Bartlett	153,472
Bale tie, cotton, Y. F. Wright	153,469
Bark, etc., grinding, J. Moulton	153,492
Bed lounge, McClellan & King	153,589
Bedstead fastening, A. F. Stowe	153,465
Billiard cue tip fastener, T. Fuller	
Binder, temporary, B. J. Beck	
Botler flue cleaner, H. Lehmann	153,441
Beiler, was'ı, E. A. Osborne	153,495
Bolting reel, M. French	153,558
Boot sole edges, turning, L. M. Baker	
Boots, tacking, Thompson & Bergh	153,467
Boot toe protector, T. Cook	158,541
Box for packing teasels, H. Thurlow	153,635
Braiding and embroidering, E. Cornely	
Brick machine, S. H. Daddow	
Bridge, truss, S. Conklin	

		_
Bridges, iron support for, Hammond & Adler Bridles, headstall for, D. Angelo Brush, paint, J. L. Whiting (r)		
Button, sleeve, L. S. Beals	153,535 153,608	
Can, oil, O. N. and A. S. Perkins	153,554	
Car buffer frame, railt oad, H. B. King	153,491 153,435	
Car coupling, J. Rancevan	153,623	
Car wheel, I. Dripps	153,446	
Carriage and wagon, F. H. Davis	153,545 153,€29	
Carriage wrench, H. Cutler	153,478	-
Chimney cap, D. Boyd	153,530 153,518	1
Clamp, flooring, H. Chilson	153,551	
Copying book, C. R. Miller Corset, C. A. Baldwin	153,59 5 153,521	
Cotton, etc., hoisting, J. B. Wendel	135,647	:
Cultivator, J. D. Lynch	153,586 153.620	
Cutter, selvage and twine, C. W. Collyer Dam, movable, B. Cottle Derrick, E. O. Long:	153,424	
Diamonds, machine for cutting, C. M. Field Door plate and letter box bell, J. J. Rose	153,555	
Door pull, A. D. Judd	15 3,503	
Engine, electromagnetic, H. M. Paine Engine, steam, F. Latta (r)	153,456 5,985	
Engines, slide for steam, Smith & Beggs Envelope, C. W. Smith Fare boxes, A. C. Goodell, Jr 153,480,	153,463	
Fifth wheel for carriages, W. A. Johnson Filter, N. J. Cable	153,571 153,535	
Firearm, breech-loading, F. W. Freund Firearm, breech-loading, A. E. Whitmore	153,432 153,509	•
Fire extinguisher, S. Hodkinson Flowers, artificial, P. Knorpp Furnace, hot air, C. Clark	153,575	
Furnace, portable, Roney & Eichbaum Furnace, tyre heating, J. D. Vanderkarr	153,457 15 3,640	
Game apparatus, P. H. Sessons	155,506	
Gas machine, carbureting, R. L. Cohen Gases, purifying, J. A. Miller	153,538 153,453	
Generator, steam, W. E. HaxtunGlass melting pot, M. SweeneyGlass or tumbler, jelly, M. J. Bennett	153,486 153,631 153,529	
Grain dryer, F. H. C. Mey	153,592 153,534	
Hand rest, H. Willard	153 653 153,445	
Harvester binder, D. A. Glenn	153,562	
Harvester reel, Shafer & Mauck		
Hearth plate, R. J. King	153,574 1 5 3,5 5 6	
Hinge, lock, D. C. Serrin	153,524	ŀ
Hydrant spout, P. Lipos	153,462 153.558	l
Lamp, street, C. L. Lochman	153,493	
Lead castings, testing, J. A. Lowe Leather, stuffing, G. H. Williams	153,583 153,654	
Leather, ctc., imitation, W. Bell	153,610	Ì
Lock, combination, A. M. Smith Loom let-off mechanism, D. Arthur	1 5 ⁻ 3,501 1 5 3,516	l
Mains, tapping, G. F. Plimley	153,499	
Matches, igniting safety, L. O. P. Meyer Medical compound, E. A. Butts	153,451 153,421	
Medical compound, H. D. Torbit	153,439	
Musical game apparatus, S. Turney Nail, picture, F. J. Seymour	158,639 1 5 3,500	
Nut lock, S. Brunson	,1 5 3,651	١
Ordnance, N. Thompson	153,614	l
Paper bag machine, A. Müller	153,502	١
Pendulum scales, H. F. and G. F. Shaw	153,460 153,577	۱
Picture frames, molding, J. Nonnenbacher (r) 5,98 Pipes, joint for water, J. H. Yocum Planter and cultivator, Davis & Hemmingway	158,511	
Planter, corn and bean, G. B. Smith	153,622 153,646	l
Plow and cultivator, Skaggs & True	153,489	l
Pot, coffee, T. J. McKalip	153,5±0 153,627	
Press, cotton, W. A. Salmon Press, hay and cotton, Lupher & Munger	153,496	
Pump, rotary, H. L. Houghton	153,566 153,454	
Quickellver, condensing, Fiedler & Randol Railroad signal, A. C. Harvey Railroad signal, electric, W. Robinson	153,485	
Railroad speed recorder, W. W. Wythe Rake teeth, pointing, J. & E. J. Sugden	153,470 153,466	
Range, bottom plate, H. C. Garwood	153,551	
Rosette, J. LetchworthRubber goods, soft, L. O.P. Meyer	153,442 153,447	
Rubber with cloth, hard, L. O. P. Meyer153,449, Rubber, soft, L. O. P. Meyer	153,448	
Sash balance, A. C. Jenkins		

1	Sawing machine, J. M. Linnell	
	Scaffold for builders, O. P. Ambrosiusen	
ı	Scraper, road, P. C. Post	
ı	Seed dropper, H. Koeller	
ı	Seeding machine, C. O. Gardiner	
i	Sewing machine cutter, Tobey and Bryant	153 504
ı	Sewing machine table, J. T. Jones	
ı	Sewing shoes, machine for, W. Duchemin	
ł	Sewing stand, A. Tostevin	
I	Shirt bosom, W. Hay	
ı	Shirt bosom support, J. M. Maurer	
ı	Shutter fastener, Z. F. Bryant	
Į	Sieve, C. B. Grahl	
1	Signal light, J. C. McMullin	153,591
1	Signaling apparatus, electric, W. H. Sawyer	
ı	Shate, roller, O. F. Bowen	153,474
ı	Skylight, burglar proof, M. T. Williams	
ı	Sleigh, Seigfred & Borden	
ł	Stalk cutter, Babcock & Stilson	
Ì	Stamp, perforating, C. Schortau	
I	Stand, reading and copying, C. E. Wells Steamer and boiler, food, L. S. Bunker	
I	Still, oil, E. Schalk (r)	5,988
I	Stone dressing machine, J. D. Husbands, Jr	
ı	Stove, coal oil, J. H. Thorp (r)	5,989
I	Stove, cooking, D. E. Paris	
1	Stove grate, M. A. Withers	153,655
ı	Stove, heating, D. E. Paris	153,602
ı	Stove lid lifter and stand, S. Hill	153,488
ı	Stove, parlor cook, D. E. Paris	153,603
ı	Stove, reservoir cooking, F. Warriner	153,641
I	Stump extractor, R. P. Cory	
ı	Sugar, manufacturing hard, C. Spreckels	
ı	Table, drawing or writing, J. A. Knight (r)	
ı	Tachometer, R. H. Elliott	153,550
ı	Tanning composition, Stockton & Ward Tanning process, C. J. Tinnerholm	
ı	Telegraph register and sounder, H. Middleton	
ı	Telescope, Nystrom & Young	
i	Thill coupling, E. Brick	153,531
ı	Thrashing machine, Blymyer & Dull	153,419
ı	Ticket, A. Shiland	
ł	Ticket, C. H. Waite	
ı	Ticket case, O. P. Beck	153,527
	Toy block, H. B. Owen	
	Toy pistol, C. Nelson	
	Toy trundle, C. E. Hicks	
	Trunk, W. J. Large	
	Umbrella, S. R. Pinckney	
	Valve, piston, G. H. Gibbs (r) Valve, relief, G. C. Sweett	5,984
	Valve, stop, R. S. Gillespie	
	Vehicle dash rail, L, W. Everett	153,552
	Vehicle, hand, J. M. & J. L. Jones (r)	5,992
	Vehicle seat, D. V. Miller	153,594
	Vehicle spring. J. D. Richardson	153,612
	Vehicle wheel, J. Curtis	
	Vehicle wheel, J. Fredenburgh	153,557
	Vehicle wheel, M. B. Wever	153,644
	Velocipede, A. Cooke	153,423
	Vessel for holding liquids, E. B. Requa	
	Vise, T. L. Bayiles	153,418
	Wash bench, Norris & Woods	153 508
	Washing macsine, C. Bagnall	153 519
	Washing machine, W.E. Banzett	153.523
	Washing machine, T. Hairis	153,434
	Watch case bezel, C. L. Thiery	153,633
	Water meter, R. C. Gray	153,482
	Whiffletree clip, W. N. Santee	153 497
	Whip, Avery & Pratt	153,517
	Window shades, weaving, J. Baldwin, Jr	153,417
	Wood, preserving, R. W. Archer	150,515
	Wrench, O. T. Bedell Yoke, neck, M. S. Trowbridge.	153,528
	- ONO, MOCK, Mr. S. IIOW OFIUE C	133,038
	APPLICATIONS FOR EXTENSION	8.
	Applications have been duly filed and are now pe	
	for the extension of the following Letters Patent.	Hear.
	ings upon the respective applications are appointe	d for

the days hereinafter mentioned:

30,536.—Gas Fitting Finishing Maching.—J. W.Lyon. October 14.

30.987.—OILING SPINDLES.—E. N. Steere. December 2.

EXTENSIONS GRANTED.

29,374.—Thrashing and Cleaning Machine.—I. Hart. 29,409.—RAILWAY CATTLE CARS.—G. W. Chambers.

DISCLAIMER.

133,376.-GLOVE.-J. F. Mason

DESIGNS PATENTED.

7,589 to 7,595.—CARPETS.—R. Allan, Yonkers, N. Y. 7,596.—PEN RACK.—B. Brower, New York city.
7,597.—INKSTAND BASE.—B. Brower, New York city. 7,598.—BADGE.—R. D. Green, Lowndes county, Miss. 7,599.—URN AND PEDESTAL.—H. E. Wesché, Phila., Pa. 7,600.—GLASS BOTTLES.—C.C. Woodworth.Rochester, N. Y 7,601.—CHILD'S CARRIAGE.—A. Shoeninger, Chicago, Ill.

TRADE MARKS REGISTERED.

1,899.-MEDICAL COMPOUND.-E.A. Butts, Wash'ton, D.C. 1.900.-MILK PANS.-C. A. Douglas, Franklin, N. Y. 1,901.—PICKLES, ETC.—Du Vivier & Co., New York city. 1,902.—Coffee Extract.—G. W. Earhart, Columbus, O. 1,903 .- THERMOMETERS, ETC .- J. S. F. Huddleston, Bos

1,904. -GIN. - Wellington & Co., New York city. 1,905.-WINE.-Wellington & Co., New York city. 1,906.-MEDICAL COMPOUND.-E. K. Al Burtis, Ridge-

1,907.-SAUCE.-Lea & Perrins, Worcester, England, 1,908.—Cotton Gins.—Sanborn Machine Company, Mys. tic River, Conn.

1,909 & 1910.-KNIT GOODS.-American Hostery Company New Britain, Conn.

SCHEDULE OF PATENT FEES.

	On each Caveat	810
1	On each Trade Mark	.825
ı	On filing each application for a Patent (17 years).	\$15
	On issuing each original Patent	820
	On appeal to Examiners-in-Chief	\$10
	On appeal to Commissioner of Patents	820
	On application for Reissue	.830
I	On application for Extension of Patent	.850
	On granting the Extension	.850
	On filing a Disclaimer	.810
	On an application for Design (31/2 years)	810
	Onapplication for Design (7 years)	
	On application for Design (14 years)	

CANADIAN PATENTS.

LIST OF PATENTS GRANTED IN CANADA

JULY 31, 1874.

3,694.-E.M. Davis, Allegheny, Allegheny county, Pa., ty, Pa., U. S. Improvements on curtain fixtures.called "The Davies & Rebbeck Curtain Fixtures." July 81

1874. 8,695.—P. Griffin, Cork, Cork county, Ireland. limprove-

ment on the manufacture of spirits, called "Griffin's Purified Spirits." July 31, 1874.

8,696.—D. Forbes, Cambridge, Middlesex county, Mass., U.S., assignee of H. Wells, Woburn, Middlesex county, Mass. ty, Mass., U.S. Improvements on needle threading hooks, called "The Magic Needle Threader." July 81,

3,697.-N. E. Wheeler, London, Ont., assignee of C. D. Blinn, Port Huron, St. Clair county, Mich., U.S. provements on window blinds or shades.called "A Lap Window Shade." July 31, 1874. 3,698.—A. Lorrain, Bord-à-Piouffe, Lavalle county. P. Q.

Improvement on wheel horse powers, called "Lor-rain's Horse Power Wheel." July 31, 1874. 3.699.-F. M. Snively, Bellaire, Belmont county, O., U. S.

Improvement on trace fastenings, called 'Snively's improved Trace Fastening," July 31, 1874.

3,700.—H. Ing, Hamilton, Wentwirth county, Ont. A gas regulator, called "Ing's Improved Gas Regulator," July 31, 1874.

3,01.-C. H. White, White's Station, Calhoun councy, Mich., U.S. Improvements on railway switches and frogs, called "White's Safety Railway Switch." July

5,702 - W. Vahey, Forest Village, Lambton county, Ont. Improvement on machines for blocking norse collars, called 'Vahey's Collar Blocking Machine." July 31, 1874.

3,703.—W. Murphy, Petitcodiac, New Brunswick. Improvements on organ blow pedals, called "Murphy's Reversible Organ Blow Pedals." July 31, 1874.

3,704.-G. Webster and J. F. Webster, Hamilton, Wentworth county, Ont. Improvements in sewing machines, called "The Webster Hand Shuttle Machine." July 31, 1574.

3,705.-J. Dwyer and J. V. Carter, Detroit, Wayne county, Mich., U. S. Improvements in base-burning heating stoves, called "The Crown Jewel Stove." July 31,

3,705.—W. Craig, Nunda, Livingston county, N. Y., U. S., assignee of H. C. Grover, same place. on washing machines, called 'Grover's Improved Washing Machine." July 51, 1874.

3,707.—D. N. B. Coffin, Jr., Newton, Middlesex county, U. S. Improvements on capstans and windlasses, called 'Coffin's Capstans and Windlasses,' July 31, 1874.

A certain india-rubber compound presenting a surface against which what are known as safety matches can be ignited, called "Meyer's Igniting Rubber." July 31, 1874.

3,709.-D. C. Kellam, Pontiac, Oakland county, Mich., U. S., and R. and A. Hayes, Detroit, Wayne county, Mich., U. S. Improvement on window screen trames, called 'Kellam's Aujustable Window Screen." July 31, 1874.

3,710.-B. Tappan, Steubenville, Jefferson county, O., U. S. Improvement in miners' lanterns, called 'Tappan's Miner's Lantern." July 31, 1874.
1,711.- H. Whiteside, Jr., Ottawa, Carleton county,

Ont. Improvements on spring stats for beds, called "Whiteside's Improved Spring Stat." July 31, 1871.

3,712.-H. Behning, New York city, U. S., and J. Diehl, same place. Improvements in planotories, called "Benning & Diehl's Improved Agraile for Pianofortes."
July 31, 1874.

3,713.-E. S. Waterman, Hamilton, Wentworth county, Ont. Improvement in bed bottoms, called "Water-man's Superior Strap Steel Spring Bed Bottom." July 31, 1874.

3,714.-W. T. Redding, New York city, U. S. Improvements on metallic or other boxes for blacking or analogous uses, called "The Reading Improved Box." July 31, 1874.

3,715.-W. Morehouse, Buffalo, Eric county, N. Y., U. S. Improvements on ship knees, called "Morenouse's Im-

proved Ship Knee." July 31, 1-71.
,716.-W. B. Hall, Lancaster, Lancaster county, Pa. U. S. Improvements in cartridge-creasing and load ing implements for breech-loading firearms, called "W. B. Hall's Cartridge Creaser." July 31, 1874.

,717.—W. H. Becke t, Chelmsford, Essex county, Eng. Improvements in valve apparatus for controlling the flow or passage of fluids, called "Dennis & co.'s Patent H. P. Valve." July 31, 1874.

718.—W. M. Watson, Tonica, La Salle county, Ill., U.S. Improvements on nut locks, called "Watson's Im-proved Nut Lock." Juny 31, 1874.

719.-C. Comstock, New Canaan, Fairneld county, Conn., U. S. Combined hot air and hot water furnace, called 'Comstock's Ventilating Steam Heater." July

Advertisements.

inside Page - - - - - 75 cents a line. ngravings may head advertisements at the same rate per

une, by measurement, as the letter press. Advertisements must be received at publication office as early as Friday morning to appear in next issue.

WANTED—In every Southern State, N.Y.
Pa, and Cal., a purchaser for the entire right to
m abutacture and seil HA WKE'S SELF-HE ATING SOLD
BERING IRON, CAN OPENER AND LAMP, one of the
most popular recent inventions of the day. Thot sold,
with beliet on Royalty, WENDELL & FRANCIS, 53 N.
10th St., Philadelphia, Pa.

WORCESTER FREE INSTITUTE.

or Applied Science - For catalogue, adoress Prof. C. O. THOMPSON, Worcester, Mass. \$70 A WEEK TO AGENTS-Sure. Fournew Patents. J. D. NESSITT, Foxooro', Mass.

PATENTS F. T. H. RAMSDEN, Bryan Block, Sold and Chicago, Ill. Mechanical Engineer and Introduced. Manufacturers' Agent.

LOY-

EMP- | Pleasant and Profitable Employment in selling "GOOD BJOKS FOR ALL." "How to do it." Send stamp for facts to SAMUEL R. WELLS, 589 Broad way MNT. facts to SA. New York.

MASON'S PATT FRICTION CLUTCHES A are manufactured by Volney W. Mason & Co., Providence, R. I. Agents, L. B. BROOKS, & Unit street, New York: TAPLIN, RIUE & CO., Akron, Onto.

New York: TAPLIN, RICE & CO. Ascon. Onto.

PRINTING MACHINERY—Agent wanted for the United States, for the sate of inst class and the control of the United States, for the sate of inst class and the control of the Country of the Cou

Fifth and Last Gift Concert IN AID OF THE

Public Library of Kentucky,

POSTPONED TO

November 30, 1874.

DRAWING CERTAIN AT THAT DATE.

LIST OF GIFTS,
One Grand Cash Gift\$250,000
One Grand Cash Gift 100,000
One Grand Cash Gift 75,000
One Grand Cash Gift 50,000
One Grand Cash Gift 25,000
5 Cash Gifts, \$20,000 each 100,000
10 Cash Gifts, 14,000 each 140,000
15 Cash Gifts, 10,000 each 150,000
20 Cash Gifts, 5,000 each 100,000
25 Cash Gifts, 4,000 each 100,000
30 Cash Gitts, 3,000 each 90,000
50 Cash Gifts, 2,000 each 100,000
100 Cash Gifts, 1,000 each 100,000
210 Cash Gifts, 500 each 120.000
500 Cash Gifts, 100 each 50,000
19,000 Cash Gifts, 50 each950,000
GrandTotal,20,000 Gifts,all cash,2,500,000

PRICE OF TICKETS.
Whole Tickets \$50 00
Halves
Tenths, or each Coupon 5 00
11 Whole Tickets for 500 00
22 1-2 Tickets for 1,000 00
For Tickets or information, Address
THO. E. BRAMLETTE.

Agent and Manager. Public Library Building, Louisville, Ky. OF THOMAS H. HAYS & CO., EASTERN AGENTS 609 Broadway, N. Y.

MACHINERY Send for Circular. CHAS. PLACE & CO. 60 Vesey st., New York.





HUSSEY'S NATIONAL Cottage Architecture.

New and Original Designs, Working Scale Drawings, and Details for all Styles of low-priced Houses, with Specifications and Cost. Just Published. Royal quarto. Post-paid, \$6.

WOODWARD'S
NATIONAL
ARCHITECT

| 1,000 WORKING DRAWINGS Plans, Details,
Specifications & Estimates
TWELVE DOLLARS, postpaid.

MONCKTON'S NATIONAL SIX Dollars, post STAIR-BUILDER. | paid. |

A Set of 12 Steel Lathe Dogs.

From \$\fo4\text{ to 4\text{ inch.}}\$\tag{\$11.30}\$\tag{\$11.30}\$\tag{\$11.30}\$\tag{\$15.00}\$\tag{\$15

" Iron \$10.00 inches, &c. W. LE COUNT, South Norwalk, Conn. for Circular.

Send to C. W. LE COUNT, South Norwaik, Conn. for Circular.


THE CHAMPION SILVER-STEEL SPRING MATTRESS, now greatly improved, has been before the public for several years, and continues to orcupy its unrivailed position in the trade, as the send of the service o

IVIL AND MECHANICAL ENGINEERING AT THE RENSSELAER POLYTECHNIC INSTITUTE, TROY
N.Y Instruction very practical. Advantages unsurpassed in this country. Graduates obtain excellent position
R--opens Sept. 16th. For the Annual Register, contain
ing improved Course of Study, and full particular
address Prof. CHARLES DROWNE, Director.

The Chilian Exposition

Packages for this Exposition can be shipped at the Pacific Mail S. S. Co's Office, foot of Canal St., New York, and from the Pacific ports touched at by the Stramers of this Company. One dollar, gold, for each package weighing not more than 2000 pounds, or measurig not more than 20 cubic feet, is the only cost of ocean transportation to Chili. Heavier or larger packages may be shipped per same line at low rates under special courtract. Applications for room at the Exposition must reach Chili by Janusry I. 1875. I 'Articulars may be obtained by addressing any one of the United States Commissioners for the Exposition, any Chilian Consul in the United States, or A. VILLAROEL, Corresponding Agent, 52 Pine St., New York.

\$475 A MONTH TO AGENTS. Address C. M, LININGTON & BRO., New York or Chicago



TRADE ENGINE.

Noiseless in operation—Perfect in workmanship—all light parts of Cast Steel.
Every Engine indicated, and valve corrected to give the highest attainable results.
Warranted superior to any semi-portable Engine in the market.
Send for Price List and Circular.

Cular.
HERRMAN & HERCHEL-RODE M'F'G CO., Dayton, Ohio

MAHOGANY

WALNUT, ROSE, SATIN, HOLLY, SPANISH & RED CEDAR, and all kinds of HARD-WOODS, in Logs, Plank, Boards and Venecis.

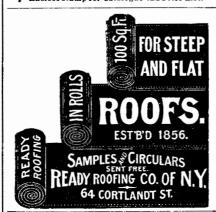
Extra choice Birds Eye and Curly Maple, French and American Walnut, and Ash Burl Veneers just received.

Geo. W. Read & Co.,

Mill & Yard 186 to 200 Lewis St., foot 5th & 6th Sts., E. R. New York.

Orders by mail promptly and faithfully executed.

** Enclose stamp for Catalogue and Price List.



BLAKE'S STEAM PUMP Send for illustrated ca talogue, 79 & St. Liberty st., N.Y.

A DVERTISERS! Send twenty nve cents to GEO. P. ROWELL & CO., 4: Park Row, New York, fortheir Pamphlet of one hundred pages, containing lists of 3,000 newspapers, and estimates snowing cost of advertising.

MAGNETS-Permanent Steel Magnets of any form or size, made to order by F. C. BEACH & Cu., 283 Broadway, New York. Makers of the celebrated Tom Thumb and Miniatu e Telegraph Instruments.

SAMPLES OF MACHINES, TOOLS, and IMPLEMENTS, received, exhibited, and orders taken. A. M. PAXTON & CO., Vicksburg, Miss.

\$2400 Yearly to Agenta. 54 new articles and the best Family Paper in America, with two \$4 Chromos. Family Journal, 300 Br way, N. Y.

The Toll-Gate! Prize Picture sent free! An address. with stamp, E. C. ABIEY, Buffalo, N.Y.

PATENT

Pluning and Matching and Molding Machines, Gray & Wood's Planers, Self-oiling Saw Arbors, and other wood working machinery.

8. A. WOODS MACHINE CO., (91Liberty st., N. Y.: Send for Circulars, etc.) [67 Sudbury st. Boston

THIS MONTH A WELL KNOWN FIRM of Engineers and Machinery Agents, with large connections at home and abroad, will open a ground-floor Warehouse, having windows fronting Queen Victoria Street and Cannon Street, City, London, England. The firm is prepared to accept the agency for special machinery, tools, etc., and to exhibit a choice selection of these and of working models. Advertizers' travelers cauvass Great Britain and the whole of Europe. For terms, apply to W. P., Box 778, New York City.

OR LEGAL ADVICE CONCERNING Infringements and Patents, consult R. B. McMAS-TER, Counsellor at Law, 9 & 11 Nassau st., Room 26, New York. Counsellor and Advocate in Patent Cases.

DISON'S INDUCTORIUM—A powerful electrical induction-coil for giving shocks. Useful for medical purposes and amusement. Price only SIX DOLLARS. Sent, C.O.D., by express Send for Circular. EDISON & MURRAY, N.J. 10 & 12 Ward St., Newark, N.J.



\$10 to \$1000 Invested in Stocks & Gold pay particulars. Tumbridge & Co., Bankers, 2 Wall St., N. Y.

PORGING & FINISHING MACHINERY, Fixtures and Tools complete for making guns, sewing machines, etc., io model, furnished to order by THE PRATT & WHITNEY CO., Hartford, Conn.



BLAKE'S PATENT

Stone and Ore Breaker Crushes all hard and brittle substances to any required size. Also, any kind of STONE for HOADS and for CONORETE, &c. Address BLAKE CRUSHER CO., New Haven, Conn.

FORTUNE FOR ALL in the Rubber Stamp Business. Address DORMAN'S STENCIL AND STAMP WORKS, Baltimore, Md.



The American Turbine Water Wheel, Recently improved and submitted to thorough scientific tests by James Emerson, showing the following use-ful effect of the power of the water utilized, being the highest results ev-er known.

erknown.
Percentage of Part Gate: %, 50.08
%, 69.64; %, 78.73; %, 82.53; %, 82.90.
Per cent. of Whole Gate: 83.14.
A full report may be obtained of
STOUT, MILLS & TEMPLE, Dayton, Ohlo.

To Electro-Platers.

BATTERIES, CHEMICALS, AND MATE RIALS, in sets or single, with books of instruction manufactured and soldby THOMAS HALL, Manufature, ing Electrician, 198romfield Street, Boston, Mass. Illustrated catalogue sent tree on application.

STEAM BOILERS for sale cheap—15, 25, 35 40 H.P. S. C. HILLE, 51 Courtlandt St., New York

HINGLE AND BARREL MACHINERY,—
Improved Law's Patent Shingle and Heading Machine, simplest and best in use. Also, Shingle Heading and Stave Jointers, Stave Equalizers, Heading Planers Turners, &c. Address TREVOR & Co. Lockport, N. Y.

PORTABLE STEAM ENGINES, COMBINing the maximum of efficiency, darability and economy, with the minimum of weight and price. They are widely and favorably known, more than 1,000 being in use. All warranted satisfactory or no sale. Descriptive circulars sent on application. Address
THE J. C. HOADLEY CO. Lawrence. Mass.

RON BRIDGES—CLARKE, REEVES & Co., PHENIXVILLE BRIDGE WORKS. Office, 410 Walnut Street, Philadelphia, Pa. Specialties—Accurate Workmanship—Phænix columns—Use of double refined fron. No welds. All work done on the premises, from ore to finished bridges. Illustrated Album mailed on receipt of 75 cents.

Machinery,

Wood and Iron Working of every kind. Leather and Rubber Belting, Emery Wheels, Babbitt Metal, &c. Sturtevant Blowers.

Of every size and description, constantly on nand. Cold Rolled Shafting.

Best and most perfect Shafting ever made, constantly on hand in large quantities, furnished in any lengths up to 24 ft. Also, Pat. Coupling and Self-oiling adjustable Hangers, pulleys, etc. GEORGE PLACE & CO., 121 Chambers Street, & 103 Reade Street, New York.

Niagara Steam Pump. CHAS. B. HARDICK, 25 Adams st., Brooklyn, N. Y.

THE JOHN HARDICK Niagara Steam Pump. HUBBARD & ALLER, Brooklyn, N.Y.

римснійс

UNCHING
AND
DROP PRESSES.

For the Best and Chengest Address THE STILES
PARKER PRESS CO.
MIDDLETOWN, CONN.

WOOD-WORKING MACHINERY GENerally. Specialities, Woodworth Planers and Richardson's Patient Improved Tenon Machines.
Central, corner Union at., Worcester, Mass.
WITHERBY RUGG & RICHARDSON.

\$5 a \$20 per day at home. Terms Free. Address

BEAMS & GIRDERS

THE Union Iron Mills, Fittsburgh, Ps.
The attention of Engineers and arcaitects is called to our improved Wrought-iron Beams and Girders (patented), in which the compound welds between the stem and finnees, which have proved so objectionable in the old mode of manufacturing, are entirely avoided, we are prepared to furnish all sizes at terms as favorable as can be obtained elsewhere. For descriptive lithograph address Carnegie, Klomas & Co. Union Iron Mills, Pittsburgh, Pa.



Small Tools of all kinds; also GEAR WHEELS, parts of MODELS, and materials of all kinds. Castings of Small Lathes, Engines, Silde Rests. &c. Catalogues free. GOODNOW & WIGHTMAN, 23 Cornnill, Boston, Mass.

BANKRUPT'S SALE OF HORIZONTAL and vertical Steam Engines. Also, new and second hand Mac' inlat's Tools. Send for circulars at THE YALE IRON WORKS, New Haven, Conn.

\$10 A DAY. Employment for all. Patent Nove ties. GEO. L. FELTON, 119 Nassau St., N.Y.

SHINGLE & BARREL MACHINERY
EVART'S IMP. HEADING AND SHINGLE SAW,
STAVE CUTTERS, JOINTERS, EQUALIZERS, AND
HEADING TURNERS.
BAILEY GAUGE LATHE—For turning all kinds hen
dles and cabinet work. Simplest and best in use. We
manufacture a full line of Wood and Iron Working
Machinery, Steam Engines, &c. Address
T. R. BAILEY & VAIL, Lockport, N. Y.

RISDON'S IMPROVED TURBINE. Hisbon's Improved 10 Kbine.

Has the tightest gate and most durable has yielded the hignest percentage of any wheel tested at Holyoke or clse where. 1873, Dec. 19—36 in wheel full gate 90 per cent, seven eighths '93, three quarters '82, 1874, Apr. 28—43 in, wheel full gate 91 per cent, seven eighths '89, three quarters '88, five eighths '76.

Additional information sent upon application to T. H. RISDON, TYLER & CO., Mount Holly, N. J.

E. M. MAYO'S PAT. BOLT CUTTER.

SCHENCK'S PATENT. WOODWORTH PLANERS And Re-Sawing Machines, Wood and Iron Working Machinery, Engines, Bollers, etc. JOHN B. SCHENCE'S 50NS Matteawan, N. Y. and 118 Liberty St., New York.

D ROL

trength, a finer finish, and is truer to gage, than any sined in use, renders it undoubtedly the most economical. We are also the sole manufacturers of the Celebrated Collins Part. Coupling, and furnish Pulleys, Hangers, etc. of the most approved styles. Price lists mailed on application to

Try street, 2d and 3d avenues, Pittsburgh, Pa.

190 S. Canal st., Chicago.

190 S. Canal st., Chicago.

FULLER, DANA & FITZ. Boston, Mass.

GEO.PLACE & CO., 121 Chambers street, N. Y.

PIERCE & WHALING, Milwankee, Wis.

Machinery.

OTIS, BROS. & CO., NO. 348 BROADWAY NEW YORK.



WOOD WORKING MACHINERY ForPlaning Mills, Car Shops, Sash, Blind and Door Makers, &c., &c. Send for Illustrated Catalogue and price list. Factory, at Worcester, Mass. Salesroom, at 121 Chambers & 10° Reade Sts., New York.

P. BLAISDELL & CO.,

Manufacturers of the Blaisdell Patent Upright Drills and other first-class Machinists' Tools.

NEW & IMPROVED PATTERNS.—MA-CHINISTS TOOLS—all sizes—at low prices. E. GOULD, 97 to 118 N. J. R. Ave., Newark, N. J

Andrew's Patents.

Moiseless, Friction Grooved, or Geared Hoist ers, auited to every want.
Safety Store Klevators. Prevent Accident, Rope, Belt, and Engine break.
Smoke-Burning Safety Bollers.
Oscilating Engines, Double and Single, 1-2 100-Horse power.
Centringal Pumps, 100 to 100,000 Gallons per Minute, Best Pumps in the World, pass Mud, Sand, Gravel, Coal, Grain, etc., without injury.
All Light, Simple, Durable, and Economical.
Send for Unculars.
41 Waler Street, New York.

LASS MOULDS for Fruit Jars, Lamps.
Bottles, White And Critics and by H. BROOKE
15 years Cor. White And Critics amound (o die).
Franticular attention paid to MOULDS for INVENTORS. Send model or drawing: Inclose stamp

RICHARDSON, MERIAM & CO.

Manufacturers of the latest improved Patent Danels' and Woodworth Planing Machines, Matching, Sash and molding, Tenoning, Mortising, Boring, Shaping, Vertical, and Circular Re-sawing Machines, Saw Mills, Saw Arbors, Scroll Saws, Rallway, Cut-off, and Rip-saw Machines, Spoke and Wood Turning Lathes, and various other kinds of Wood-working Machinery. Catalogues and price lists sent on application. Manufactory, Worcester, Mass. Warehouse 107 Liberty st. New York. 17

FOR SALE—AN UNFINISHED IRON, TWIN SCHEW STEAM VESSEL, having double bottom and water-tight compartments.

Length between Perpendiculars...... 390 feet. Breadth of Beam..... ENGINES. Two pairs, each pair driving one Screw.

Diameter of Steam Cylinder...... 72 inches.
 Stroke of Piston
 45
 "

 Surface Condensers, area
 12,560 sq. ft.
 Diameter..... BOILERS.

Grate Surface.....

Ten in number; Ordinary Horizontal Fire

Total Heating Surface...... 28,000 sq. ft

Tubular Type.

R. H. THURSTON, Consulting Engineer to the Commission, Hoboken, New Jersey,

United States of America. TONE SAWING MACHINERY. Merriman's Patent. Also, Hand and Steam

UDERRICKS & TRAVELLERS. THOMAS ROSS, Rutland, Vt.

An deutsche Erfinder.

Diefe große und thatige Claffe unfrer Bebolferung machen wir besonders darauf aufmertfam, daß unfre Firma durch ihre Berbindung mit Beihington und ben europäischen Bauptstädten, besondere Bortheile gur Erlangung bon in- und ausländischen Batenten bietet.

Beber Erfinder, gleichviel welcher Nationalitat angehörig, ift burch die liberalen Batentgeiete der Bereinigten Staaten jum Patentichut tür Erfindungen berechtigt. Unfre Firma ift bereit, geftütt auf 26jahrige Erfahrung, beutiche Erfinder jeder Zeit zu berathen und zu mäßigen Preisen raich und punttlich Patente zu erlangen.

Die Deutsche Section ift in den Sanden fähiger beutscher Ingenieure, weiche in ber Office perfonlich mit Erfindern verfehren

Der "Scientific American" wird in feinen Spalten bie bedeutenberen Erfindungen be-

Torrespondeng erbeten und prompt beantwortet. Pamphlete in beutichee Sprache merben auf Berlangen franco zugesondt

Mbreffire:

Munn & Co.,

"Scientific American" Patent Agentur, 37 Part Row,

New York City

Advertisements.

Back Page - - - - - \$1.00 a line.
Inside Page - - - - - 75 cents a line.
Engravings may head advertisements at the same rate per ine, by measurement. as the letter press. Advertisements must be received at publication office as early as Friday morning to appear in next issue.

BLIND SLAT REGULATOR



A useful and ornamental invention for regulating the slats on window blinds. Holds the slats securely in any position, and prevents them from rattling or falling down. Old or loose blinds made perfect, by simply fitting one Regulator to each section of a blind, which can be easily accomplished by any one. No blind is perfect without it. Price per dozen: Brass, \$2.25; Eronzed, \$2.50; Nickei Plated, \$3. Sec d for some. Agents wanted, Sanables 25c. Circulars. J. T. O'DONOGHUE, 48 Pine Street, New York.

UR COVERING FOR BOILERS AND OUR FELT, CEMENT, AND PAINT FOR ROOFS is the best in the market.

Asbestos Felting Co., 316--322 Front St., N. Y.

FOR SALE-2nd hand Portable and Stationary Engines and Bollers, good as new, at half of Original Cost. For description, address
BINGHAM & RICH, Oil City, Pa.

The Pants' Stretcher,

(CAVEAT SECURED.)

A new device for taking out knee forms and wrin-kl-s from pantaloons. Every gentleman with this article can have his panta slways smoothly pressed and in proper shape. No trouble—Sim-ple—Convenient—and gives great satisfaction, Prics \$2. Liberal discount to the trade. Creat inducements to agents. Circulars free, P. DEL VALLE HALSEY, 122 Church St., New York.


TANNATE OF SODA.

BOILER SCALE PREVENTIVE—JOS. G ROGERS & Co., Mudison. Ind. Agenc ex. R. H. Lre, Titusville, Pa., towns, Lane & Dver Machine Co., St. Louis, Mo.; Whitman & Burrell, Little Falls, N. T.; Warden, McLelland & Co., Cincinnati, O.; H. H. Harrison, Nashville, Tenn.; Sinzich, Rankin & Co., Evansville, Ind.; H. Dudley Co. eman. New Orlears, La.



BUY A Shutting, Good Part Gate Turbine ever made. Pries of small wheels to suit the times. Send address to

A. M. SWAIN. North Chelmsford, Mass.



Cooper's Engine & Mill Works, MANUFACTURERS OF

First-Class Stationary Engines,

First — With single slide valve cut-off by lap at % stroke.

Second—With indexed cut-off valves arranged to close at any part of stroke.

Third — Steam jack ted cylinders, fitted with patent automatic cut-off valve gear and governor, guaranteed to run on 3 lbs. of coai per indicated horse power, or to make 80 barrels from i ton coal.

PORTABLE ENGINES, of 8, 10, 20, and 25 Horse Power.

PORTA BLE ENGINES, of S, 10, 20, and 25
Horse Power.
IMPRIVED HANGERS, COUPLINGS, FOUNTAIN
BOXES AND SHAFTING.
FRENCH BURR SPRING GRIST MILLS AND BOLTING APPARATUS.
CIRCULAR SAW MILLS AND FIXTURES, BOILERS,
MILL, MACHINKY, CASTINGS, ETC.

State what is wanted and Circulars free.
Address in full.

Address in full,

THE JOHN COOPER ENGINE MFG CO.,

Mount Vernon, O.

acted as solicitors of patents in the United States and foreign countries for more than a quarter of a century. More than FIFTY THOUSAND inventors have availed themselves of their services. All patents secured through this agency receive a special notice in the SCIENTIFIC AMERICAN, which frequently attracts purchasers for the patent.

Inventions examined, and advice as to patentability free Patents obtained in the best manner, and with as lit-

tle delay as possible.

Caveats prepared from either model or drawings, and

fied in the Patent Office at short notice.

Special examinations as to the patentability of invenone made at the Patent Office on receipt drawing and description; cost for this search and re port, \$5.

Trade Marks.—The necessary papers for securing protection to manufacturers and merchants in this country and abroad are prepared at this office.

Design Patents, for protecting artists and designers of any new ornaments work, are quickly and cheaply obtained through this office.

Copyrights obtained. Foreign Patents are solicited in all countries where patent laws exist. Pamphlets, containing the cost and full particulars, mailed on application.

Canada Patents.-Canada is one of the best countries for patents. The cost depends upon the length of time for which a patent is desired. Full particulars by mai on application.

We shall be happy to confer with inventors, examine

their models and drawings, and advise with them as to obtaining patents without consultation fee. Every kind of information pertaining to patents, at home or abroad cheerfully given.

Send for pamphlet, 110 pages, containing laws and full directions for obtaining patents. Address

MUNN & CO.,

Publishers SCIENTIFIC AMERICAN, 37 Park Row, N. Y.
Brance Office-Corner F and 7th Streets,
Washington, D. C.

Highest Premium (Medal) Awarded by AMERICAN INSTITUTE.

ASBESTOS PAINTS, ROOF COATING, CEMENTS, BOILER FELTING, SHEATHING, and GENERAL MATE RIALS FOR ROOFING, STRUCTURAL AND OTHER PURPOSES. These materials are prepared reacy for use, can be easily applied be any one, and are put up for shipment to all parts of the world. LIBERAL INDUCEMENTS TO GENERAL MERCHANTS AND DEALERS Price Lists, etc

Patentee and Sole Manufacturer, H. W. JOHNS, 87 Maiden Lane, N. Y.

MACHINIST'S TOOLS,

EXTRA HEAVY AND IMPROVED PATTERNS.
LUCIUS W. POND. MANUFACTURER,
Worcester. M. S.
WAREROUMS, 98 LIBERTY ST., N. Y.
To Lathes, Planers, Boring Mills, Drills and Gear Cutters a Specialty.

AMERICAN SAW CO. TRENTON, N. J.

GREAT REDUCTION IN PRICES

MOVABLE-TOOTHED CIRCULAR SAWS. JULY 1st, 1874.
Send for new Price List.

PLAIN, ENCAUSTIC,
AND MAJOLICA.
ANDERSON, MERCHAN 2
6 CO., 244 Pearl St., N. Y.

Circular furnished free

NOYE'S Mill Furnishing Works

are the largest in the United States. They make Burr Millstones, Portable Mills, Smut Machines, Packers, Mill Picks, Water Wheels, Pulleys and Gearing, specially adapted to flour mills. Send for catalogue. J. T. NOYE & SON Buffale, N. Y.

PORTLAND CEMENT,

From the best London Manufacturers. For sale by JAMES BRAND, 55 Cliff St., N. Y. A Practical Treatise on Cement furnished for 25 cents.



THE AMERICAN TWIST DRILL CO., Woonsocket, R. I., are now the sole owners and manufacturers of the celebrated DIAMOND SOLID EMERY WHEELS.

Fillustrated Catalogue of Emery Wheels, Machinery, and Tools Fried Fried Coe, Agent, 17 New Church st., New York.

TO INVENTORS AND MANUFACTURERS

The Managers of the 48d Exhibition of the American Institute, of the City of New York, beg to announce, that the Exhibition Buildings on 2d and 3d Avenues and 68d and 64b Streets, will be open for the reception of heavy Machinery August 17th and for other articles, August 31st, 1874. The Exhibition will be formally opened September 9th.

For particulars, address "General Superintendent, American Institute, New York."

IRON PLANERS, ENGINE LATHES, DRILLS, &c. Send for Price List NEW HAVEN MANUFACTURING CO., New Haven, Conn.

John W. Mason & Co.. 43 Broadway, New York.



Machinists' TOOLS, OFALL KINDS. ADDRESS: N.Y. Steam Engine Co.

98 Chambers St.

McHaffie Direct Steel Castings Co. STEEL CASTINGS,
Solid and Homogeneous, guaranteed to stand a Tensile
Strain of 25 Tous per Square Inch. An invaluable Substitute for Expensive WROUGHT IRON FORGINGS
or for Iron Castings, where great strength is required.
OFFICE—COR. EVELINA AND LEVANT STREETS, PHILor for Iron Castings, where great strength is required of FICE—Cor. Evelina and Levant Streets, Pladelphia. To Send for Circular, Price List, &c.


K IDDER'S PASTILES—A Sure Relief for Asthma. STOWELL & CO. Charlestown. Mass.

SEE EMERSONS INSERTED T:00THED ARE SAME PRICE OF SOLID TOOTHED WE WARRANT THEM SUPERIOR TO ALL OTHER SEND TO EMERSON FORD & CORE BEAVER FALLS PAFOR A CIRCULAR OF OUR

ROGINES AND BOILERS, New and Section, address GOODWIN & WHITE, Oil City, Pa.

Printing Press Men. Agents or Salesmen, having had experience with Rotary Presses, please address F. A. HOLL, Danbury, Ct.

TURBINE Water Wheels.



More than four times as many of James Leffel's Improved Double Turbine Water Wheels in operation than any other kind. 24 sizes made, ranging from 5½ to 96 inches diameter, under heads from 1 to 240 feet. Successful for every purpose. Large new pamphlet, the finest ever published, containing 160 pages and over 30 fine illustrations, sent free to parties intergently of the supplied of the supplied

DAMPER REGULATORS BEST GAGE CCCKS.
MURRILL & KEIZER, 44 Holliday St. Balt.



GREATEST INVENTION of the AGE. ELECTRIC & VAPOR CHAIR.

See engraving and description in the "Scientific American" of March 7. The greatest known cure for rheumatism and sciatica. No physician should be without one. Send for circular.

Medical Institute, 168 Cumberland St., Brooklyn, N. Y.

\$200 A MONTH TO AGENTS to sell the IMPROVED "HOME SHUTTLE" SEWING MACHINE, the only practical, low-priced "Lock Stitch" Sewing Machine ever invented. Address Johnson, CLARK & Co., Boston, Mass.; New York City; Pittsburgh, & Co., Boston, Mass.; New York City; Pittsburgh, Pa.; Chicago, Ill.; Louisville, Ey., or St. Louis, Mo.

HOUSTON'S PATENT TURBINE WATER WHEEL



est, Chenpest, Best.

In the test at Holyoke, in 1872, the Houston gave the highest percentage ever shown in a reliable test and the highest average results ever obtained. In practical use it is everywhere demonstrating its superiority over all others. Emereon's full report furnished on application. Send for Circular.

lar.

MERRILL & HOUSTON
IRON WORKS,

Balait Wisconsin

Working Models And Experimental Machinery, Metal, or Wood, made to order by J. F. WERNER. 52 Center st., N. Y.

BESSEMER Steel Wire Ropes

IMPORTED TO ORDER.
One third Stronger than Iron.
PHILIPS. JUSTICE.
14 N. 5th, Philadelphia-42 Cliff, New York.

GEORGE BARNES & CO.,



Manufacturers, Syracuse, N.Y.



S TANDARD BRICK MACHINE—Made by N.Y. The Original Politics of the Control of the N. Y. The Original of all Brick Machines good for anything. Send for Cut and Price List.

THE HEALD & SISCO Patent Centrifugal Pumps,

PAUCHU UCHILIHUSAI FUIIIDS,
VERTICAL & HORIZONTAL.

First Premums at New Orleans, Cincinnati, and New York. "Medal of Special Award," American Institute, 1872.

Ferfect satisfaction guaranteed. The cheapest, most durable, popular and successful Pump known, for Paper Makers, Tanners, Contractors, Brick Makers, Distillers, etc. Pumps with, engine on frame. complete, at low figures, for Wrecking, Bredging, Irngating, etc. Illustrated bamphlet, free, No references to parties actually using the Pump. 21 pages of the strongest possible testimony. Address HEALD, SISCO & Co., Baldwinsville, N.Y.

Rifles, Shot Guns, Revolvers of every kind. Send stamp for Nustrated Price List t Great Westeru GUN WORKs, Pittsburgh, Pa

A Practical Treatise on Cement furnished FREE. 8. L. Merchant & Co. 76 South St., New York

Wheels and Rope for conveying power long distances.

T. V. Carpenter. Advertising Agent. Address Box 773, New York city.

C. HENRYHALL & CO., 20 Cortlandt St., N. Y.City
THE PULSOMETER.

The simplest, most durable and effective STEAM PUMP now in use. Will pump gritty or muddy water without wear or injury to its parts. It cannot get out of order.

Branch Depots:

11 Pemberton Square, Boston, Mass.
1327 Market St., Philadelphia, Pa.
59 Wells Street, Chicago, Ill.
South Western Exposition, New Orlean.
114 & 513 North Second St., St. Louis. Mo.

HARTFORD

STEAM BOILER Inspection & Insurance

COMPANY. W. B. FRANKLIN, V. P't. J. M. ALLEN, Pres't. J. B. PIERCE, Sec. Hartford. Conn.

PRATT'S ASTRAL

Safest and best Oil ever made—burns in any lamp—for sale everywhere.
Established 1770. 108 Fulton street, N. Y.



Stationary and Portable, to 60 H. P., kept in Stock; also, Circular Saw Mills and Power Hammers.
ERIE CITY IRON WORKS, Erie, Pa.

Machinery, Crane Bros. Mfg. Co., CHICAGO.

MPORTANT FOR ALL LARGE CORPORATIONS AND MANUFACTURING CONCERNS.—
Hourk's Watchman's Time Detector, Capacie of Controlling, with an eurmost securacy, the motion of a watchman or patrolman, as the same reaches different stations of his best. Sund for a Circular.

J. E. Buerk, F. U. S v. 1,697, Boston, Mass.

N. B.—This detector is covered by two U. S. Patents.
Parties using or selling these instruments without authority from me with be dealt with seconding to law

Todd & Rafferty Machine Co.

MANUFACTURERS OF
The celebrated Greene Variable Cut-Off Engine; Lowe's
Patent Tubular and Flue Boilers; Plain Slide Valve Statienary, Hoisting, and Portable Engines. Boilers of all
kinds. Steam Pumps, Mill Gearing, Shafting, &c.; Silk,
Tow, Oakum, Bagging, Rope, Flax, and Hemp Machinery.
Agents for the New Haven Manufacturing Co.'s Machinists' Tools; for Judson's Governors and Stop-Valves:
Sturtevant Blowers; and Differential Pulley-Blocks.
WAREROOMS, 10 BARCLAY ST., NEW YORK.
WORKS, PATERSON, NEW JERSEY.



Zero Refrigerator

With Water. Wine, and Milk Cooler. Best Food and Ice Keeper in the World. Send tor Book. A. M. LESLEY, 224 W. 23d St.. New York



SCIENTIFIC AMERICAN. THE BEST MECHANICAL PAPER IN THE WORLD.

TWENTY-NINTH YEAR.

VOLUME XXXI.—NEW SERIES.

The publishers of the SCIENTIFIC AMERICAN be to announce that on the fourth day of July, 1874. new volume commences. It will continue to be the aim of the publishers to render the contents of the new volume more attractive and useful than any of its pre

The SCIENTIFIC AMERICAN is devoted to the inter ests of Popular Science, the Mechanic Arts, Manufactures, Inventions, Agriculture, Commerce, and the indus trial pursuits generally; and it is valuable and instruc-tive not only in the Workshop and Manufactory, but also in the Household, the Library, and the Reading Room.

TERMS.

One copy, six months...... 1.50 One copy, four months......
One copy of Scientific American for one year, and one copy of engraving, "Men of Progress". 10.00 Onecopy of Scientific American for one year, and one copy of "Science Record" for 1874..... 5.00

Remit by postal order, draft or express. The postage on the Scientific American is five cents per quarter, payable at the office where received. Canada subscribers must remit, with subscription, 25 cents extra to pay postage.

Address all letters and make all Post Office orders and

MUNN & CO.,
37 PABK ROW NEW YORK.

THE "Scientific American" is printed with CHAS. ENEU JOHNSON & CO.'S INK. Tenth and Lombard Sta., Philadelphia, and 59 Gold St., New Yorg.