


### A POPULAR ILLUSTRATED WEEKLY OF THE WORLD'S PROGRESS

Vol. CI. No. 9. ESTABLISHED 1845.

NEW YORK, AUGUST 28, 1909.

10 CENTS A COPY \$3.00 A YEAR.



The above illustration shows the "Florida" in the Morse drydock for repairs. The force of the collision flattened thirty feet of the bow, concertina fashion, into a space of five feet.

The wreckage was cut away and a new bow built on in twenty-four days.

#### SCIENTIFIC AMERICAN

ESTABLISHED 1845

MUNN & CO., Inc., - Editors and Proprietors

#### Published Weekly at No. 361 Broadway, New York

CHARLES ALLEN MUNN, President
361 Broadway, New York.
FREDERICK CONVERSE BEACH, Sec'y and Treas.
361 Broadway. New York.

TERMS TO SUBSCRIBERS.	
One copy, one year, for the United States or Mexico	\$3.0
One copy, one year, for Canada	3.7
	4.0
THE SCIENTIFIC AMERICAN PUBLICATIONS.	
Scientific American (established 1845)	a yea
Scientific American Supplement (established 1876)	"
Scientific American Export Edition (established 1878) 3.00	"
The combined subscription rates and rates to foreign countries, in	ıclud
ing Canada, will be furnished upon application.  Remit by postal or express money order, or by bank draft or check	-
MUNN & CO., 361 Broadway, New Yo	ork.

NEW YORK, SATURDAY, AUGUST 28th, 1909.

The Editor is always glad to receive for examination illustrated articles on subjects of timely interest. If the photographs are sharp, the articles short, and the facts authentic, the contributions will receive special attention. Accepted articles will be paid for at regular space rates.

#### ANCHORING DOWN THE FLOOR OF THE GATUN LOCKS.

The magnitude of the problems confronting the engineers who are building the huge locks at Panama, by far the largest work of the kind yet attempted, is shown by the nature of recent experiments which have been carried on at the site of the lock foundations. The object of these experiments is to determine the best way to anchor down the floor of the locks, and prevent it from being lifted bodily by the pressure of the water.

Now, to the average reader the statement that the floor of this huge concrete structure has to be anchored down to the mother rock below, will come very much as a surprise; for it has a uniform thickness of thirteen feet. Moreover, since the locks, when in operation, will be filled with not less than forty-five feet of water, one would imagine that the pressures on the floor would be altogether downward. Yet, as a matter of fact, provision has to be made for maximum upward bending stresses upon the floor, which will occur, not when the locks are full, but when they are unwatered for inspection. This upward thrust might become so great that the weight of the thirteen-foot thickness of concrete, plus its own strength to resist bending and breaking stresses, would not suffice to prevent its being thrust up from below and wrecked.

Now, since the floor of a single lock would weigh over one hundred thousand tons, it can be understood that this upward pressure tending to burst in the floor when the lock is empty, must be of enormous proportions. The question will naturally be asked, What is the character of a force which is capable of lifting up and breaking apart a mass of concrete one thousand feet long, one hundred and ten feet wide, and weighing one hundred and four thousand tons?

The answer is, that water seeping through the surrounding ground, and possibly following along the sides of the lock from the Gatun Lake, and collecting below the floor of the lock, might expose the latter, when the lock was emptied, to a hydraulic pressure equivalent to that exerted by a column of water eighty-seven feet in height; that being the vertical distance or "head" from the under side of the floor of the lock to the level of the water of the Gatun Lake. Those of our readers who are familiar with the principles of hydraulics, will understand that should such a seepage occur, and a film of water gather beneath the lock when it was empty, and should there be a clear connection between this film of water and the body of water in the lake, a hydrostatic pressure acting vertically against the under side of the floor of the lock would be established.

The engineers have guarded against such seepage of water by sinking a deep curtain wall through the ground beneath the entrance to the locks, extending this wall down the full length of the locks against the outside wall, and sinking it everywhere to the impervious underlying rock. The possibility of seepage past this wall is very remote; but such is the extraordinary care which has been taken to render the Panama Canal absolutely secure against disaster, that it has been decided to consider the floor of the locks as liable to this seepage and this upward pressure, and take special steps for anchoring the floor down to the rock below. Experiments have been made to determine the effect of anchoring steel bars in the rock underlying the floor, for the purpose of ascertaining to what extent they could be trusted to hold the floor down against upward pressure. A number of old French steel rails were sunk in the rock to depths of from five to fifteen feet, and secured therein

by concrete. In the test on a rail put down five feet, the rock began to crack under a pull of 98,250 pounds, and finally gave way under a pull of 136,800 pounds. The second rail anchored ten feet deep resisted all efforts to pull it up, the apparatus breaking under a pull of 237,750 pounds.

The Board of Engineers having the investigation in hand found that the maximum thrust to be resisted above the intermediate gate sill is that due to eighty-seven feet of water. This thrust would occur in case the lock and forebay should be pumped dry for examination, and a full head should develop under the entire area of the floor. It has been decided that this can be resisted by a floor thirteen feet in thickness, anchored down to the rock below by rails spaced six feet apart over the whole floor of the lock, each rail having a resistance of 128,000 pounds. The depth of the anchoring rails in the rock will be increased to fifteen feet in the middle part of the lock floor.

#### FAR-SIGHTED POLICY OF IMPROVEMENT.

When the early railroads of the United States were projected, the scarcity of capital made it necessary to build them on the cheapest possible plan. In locating the new lines, care was taken to interfere with the natural configuration of the ground as little as possible. Deep cuts were avoided. When the engineer encountered a bluff, he located his line around instead of through the obstruction; and if his survey was being made along the flanking hills of a tortuous valley, he made the line conform closely to the configuration of the ground, using many and sharp curves, in the effort to avoid costly work of excavation with pick, shovel, and dynamite.

Sharp curvature and steep grades, however, though they may secure for the railroad company a line that represents but little first cost, involve a very heavy cost of operation. The resistance of sharp curves and grades of two per cent and over limits the number of cars that the individual locomotive can pull. To move a given tonnage of freight or number of passengers over a crooked and hilly road, may call for two or even three times the number of locomotives and train hands that are necessary to haul the same traffic over a road that is fairly straight and reasonably level.

As the years went by, it began to be evident to the railroad companies that it would pay to spend a considerable sum of money in straightening out curves and reducing grades; since the interest on the capital thus invested would be more than offset by the reduced expenses of operating the improved road. Consequently, the railroads, as soon as their finances would permit, began to eliminate the worst features of these hastily and cheaply constructed pioneer roads. The work of revision has been carried on more or less steadily throughout the seventy-five years that our railroad system has been in existence; and during the past two decades, the sums of money that have been spent in relocating and rebuilding the lines have been enormous. The Union Pacific Railroad expended a few years ago between thirty and forty millions of dollars in cutting down grades and straightening the line on its Rocky Mountain division; and more recently the Pennsylvania Railroad has laid out an even greater sum on its crossing over the Alleghany Mountains.

The latest, and in some respects the most striking enterprise of this character, is a cut-off which is being made by the Delaware, Lackawanna & Western Railroad, by which it will shorten a forty-mile stretch of its line between New York and Buffalo by eleven miles; reducing the grades from sixty feet to the mile to a maximum of less than thirty feet, and reducing the total length of the curves from thirteen miles to less than five miles. Yet, although the total length of the cut-off will be only twenty-eight and one-half miles, its construction will cost \$13,000,000, which is equal to an average of about \$450,000 per mile.

The principal object of this cut-off is to enable the railroad to haul its heavy coal traffic by a short and easy route across the divide between and the Passaic and Raritan rivers. The present line runs to the south of a direct line, making a detour of forty miles, in which, as mentioned above, the grades reach sixty feet to the mile, and there are over thirteen miles of curvature. The new line extends from Lake Hopatcong north to Andover and to the Delaware River in an approximately straight line. In order to eliminate curvature and grades, it became necessary to make some of the deepest cuts and the loftiest and longest embankments in existence. One cut through the solid granite is over one hundred and fifty feet deep at the point of greatest maximum depth, and is over a half a mile in length. Out of this cut alone must be blasted over half a million cubic yards of rock. Beyond the cut is being built the greatest railroad fill in this country, if not in the world. It will be over three miles in length, and from seventy-five to one hundred and ten feet in height. Into the embankment, when it is completed, there will have entered over six and one-half million

cubic yards of material. This is about one and onehalf times as much material as was taken out of the two huge excavations in New York city for the new Pennsylvania and New York Terminal stations.

#### THE WRIGHT AEROPLANE INFRINGEMENT SUIT.

A suit in equity has been brought by Orville and Wilbur Wright against the Aeronautic Society of New York, to prevent further exhibition and use of the Curtiss aeroplane owned by the Society, on the ground that the machine is an infringement of the Wright patents. If the suit is brought to a final hearing, it will result in the first complete review of the state of aeroplane art in patent law, and will settle once and for all who should be legally acknowledged as the inventor of the balancing devices which are now employed in many aeroplanes.

Although we have not complete data before us, it is safe to say that the Wrights will undoubtedly base their chief claims for infringement on their method of warping the planes. Whether or not this method is new with them must, of course, be determined by a court. To understand just what warping the wings means, we must first understand something of the principles of an aeroplane's flight. An aeroplane may be defined as a surface propelled horizontally in such a manner that the resulting pressure of air from beneath prevents its falling. Such a plane runs on the air like a skater over thin ice, to employ a simile invented by the late Prof. Samuel P. Langley. The most familiar example of an aeroplane is the kite of our boyhood. We all remember how we kept it elevated even in a light breeze by running with it against the wind. The cord may be regarded as the resultant of two forces acting at right angles—the one the pressure of the wind, the other the weight of the kite. Substitute the pull or the thrust of a propeller for the horizontal component (pressure) and an areoplane flying machine is created. If this were all, the problem of artificial flight would have been solved long ago. There remains the extremely difficult art of balancing the plane so that it will skate on an even keel. Even birds find it hard to maintain this stability. In the constant effort to steady himself, a hawk sways from side to side as he soars, like an acrobat on a tight rope. Occasionally a bird will catch the wind on the top of a wing, with the result that he will capsize and fall some distance before he recovers himself. If the living aeroplanes of nature find the feat of balancing so difficult, it is no wonder that men have been killed in endeavoring to discover their secret.

A sailing canoe in a stiff breeze affords a striking example of what this task of balancing an aeroplane really means. As the pressure of the wind on the sail heels the canoe over, the canoeist must climb out on the outrigger, so that his weight will counterbalance the wind pressure and so that the moment of gravity will counterbalance the moment of air pressure. In a canoe the feat is comparatively easy; in an aeroplane it may demand constant and flashlike shifting of the body, because of the incessant variations of the wind. Otto Lilienthal, a pioneer experimenter with the aeroplane, met a tragic death after he had succeeded in making over two thousand short flights in a gliding machine of his own invention, simply because he was not quick enough in so throwing his weight that the centers of air pressure and gravity coincided. Pilcher, an Englishman, came to a similar violent end for a similar reason. Octave Chanute in the United States continued the work of the ill-fated Lilienthal. Realizing the inherent danger of a glider in which the operator must adapt himself to the changing center of air pressure with acrobatic agility, Octave Chanute devised an apparatus in which the center of air pressure was mechanically controlled, so that there was no longer the perilous necessity of indulging in aerial gymnastics. In his machine, the tips of the planes, when struck by a gust of wind, would fold slightly backward, thus considerably curtailing the tendency of the center of air pressure to shift. The Wright brothers warp the ends of the planes for the same purpose. In his earlier machines Curtiss, instead of warping the ends of the planes, employed wing tips, which were moved up or down. The effect was the same. In the new Curtiss machine acquired by the Aeronautic Society and involved in the present infringement suit, no attempt whatever is made either to provide the main planes with movable tips or to warp them. Instead, the balancing planes are carried between the main supporting planes. These intermediate balancing planes are rotated about horizontal axes, in order to balance the entire machine. The court will therefore be called upon to decide whether or not these intermediate planes of Curtiss, entirely unconnected with the main supporting planes, are the mechanical equivalents of the Wright brothers' plane-warping devices. If they are, the court will further have to pass upon the question whether Chanute's wing tips were an anticipation of the Wright brothers' plane-warping invention.

#### ENGINEERING.

The first National Conservation Congress of the United States will be held on August 26th, 27th, and 28th at the Alaska-Yukon-Pacific Exposition. Invitations have been sent to ten thousand prominent men in the States where conservation is receiving official attention. The Seattle congress will perfect a permanent organization, and will select representatives to attend the World's Conservation Congress at The Hague.

The squadron which Germany will send to the Hudson-Fulton Celebration will consist of Germany's latest armored cruiser, the 11,600-ton 22.5-knot "Gneisenau"; the protected cruisers "Hertha" and "Victoria Louise" of 5,660 tons and 19 knots speed; the "Bremen," 3,250 tons and 23.3 knots, and the "Dresden," one of the new 3,600-ton fast scouts of which Germany is building so many, of 24.5 knots speed.

With the old Metropolitan line, 71 miles in length, and the Metropolitan District line, 28 miles in length, included, the network of London's subways and tubes has a total length of over 145 miles. London was the first city to inaugurate subway travel. The Metropolitan line, which for many decades was operated by steam, was put in operation over half a century ago.

In his testimony before the House Committee, Rear Admiral Mason recently estimated the life of an 8-inch gun at 200 rounds. As first constructed, the 12-inch gun began to deteriorate by erosion at 80 rounds; but by reducing the velocity and using a broader copper rifling band, its life has been extended to about 150 rounds. After 150 rounds it would be necessary to reline the gun at a cost of \$12,000, which is about one-fourth the first cost of the gun.

As one outcome of the experiments and conferences that have been held during the past three years between railway men and rail makers, it was determined to seek the co-operation of the Bureau of Standards of the Department of Commerce and Labor. Director Stratton has entered into hearty co-operation, and experiments looking to the improvement of steel rails will henceforth be made under the joint auspices of the maintenance of way engineers, the managers of the rail mills, and the experts of the Bureau of Standards

The navy collier "Nero," which went ashore on Brenton's Reef on July 2nd, during a dense fog, was successfully floated by the Arbuckle compressed-air method. The deck was made airtight, and by means of powerful compressors the water was gradually expelled from the hull through the rents in the bottom. When the ship had been sufficiently lightened, she was pulled from the rocks by the united efforts of tugs and salvage vessels.

There is now nearing completion a six-foot steel main, which is being built to supplement the masonry conduit which carries the Brooklyn water supply from Nassau County. It is twenty-three miles in length, and will cost over \$2,500,000. The present masonry conduit has a daily capacity of 120,000,000 gallons. The daily consumption of Brooklyn and Queens is 142,000,000 gallons, part of which is drawn from local artesian wells. The new steel main will have a capacity daily of 55,000,000 gallons.

That the illumination of New York city in connection with the Hudson-Fulton Celebration has been planned on a worthy scale is shown by the announcement that it will include 1,500,000 additional incandescent lights, 10,000 arc lights, and two batteries of searchlights, the total capacity of which independently of the city lights and private illumination will be 26,260,000 candle-power. A dramatic feature will be the lighting of twenty immense signal fires upon mountain peaks along the Hudson from New York city to Newburg.

Everyone who admires the stately trees of the old New England towns—and who does not?—will be gratified to know that tree planting is being carried on systematically on the Massachusetts roads. The report of Mr. E. W. Breed, forester of the State Highway Commission, shows that during the year ending November 30th, 1908, 1,184 new trees were planted and 744 old trees were replaced. During the preceding five years, 13,113 trees had been distributed among fifty-five towns. The cost in 1908 of new trees averaged \$1.29 each, and the average cost of maintenance was 20 cents per tree.

By the courtesy of the commandant of the Naval Training Station, the committee which have in charge the Portola Festival, commemorating the discovery of San Francisco Bay by Portola in 1769, have constructed on Yerba Buena Island, San Francisco Bay, what is probably the largest sign ever erected. The sign, which has been cut on the sloping hills of the island, is 1,300 feet long by 135 feet high. The words "Portola Festival, October 19th-23rd," are arranged in two lines, each letter of which occupies a space 45 feet by 45 feet, the outline of the letters being 8 feet in width. The work was done by digging trenches 8 inches in depth and filling them with lime, which shows up clear and white against the green of the hillside.

#### ELECTRICITY.

The eight-track swing bridges across the main channel of the Chicago drainage canal near 31st Street will be operated by electricity.

An interesting article in the August number of the Fine Arts Journal describes the artistic possibilities of electricity both for decorative lighting and more utilitarian purposes of facile hospitality, from electric toast racks to chafing dishes.

The electric railway up Mont Blanc is now open to the public as far as the Col de Voza, 5,495 feet high. The first train took nearly an hour to accomplish the journey of  $4\frac{1}{2}$  miles. There are no tunnels, and the steepest grade is 20 per cent, some magnificent views of Alpine scenery being obtainable from the cars.

The Boston & Maine Railroad has bought the hydroelectric power plant at Eastman Falls on the Pemigewassett River, and concessions for undeveloped water power in the same neighborhood. The company has large shops in the vicinity, and also operates trolley lines, for which this power will be available.

With very little ostentation, the Commercial Cable Company has recently completed what will probably be a very valuable improvement, landing at Manhattan Beach the shore end of a new cable from St. John's, Newfoundland. The new line is 1,300 miles long, and is spliced to the transatlantic line 270 miles east of St. John's. It is expected to greatly accelerate transmission of messages from New York and southern points to Europe.

Few people would imagine that an electrical instrument factory requires a staff of expert jewelers, but the cutting in special forms, polishing, setting, and mounting of diamonds, sapphires, and rubies forms an important part of the work of the General Electric Company's meter factory at Lynn, Mass. Details of the operations involved are described in an interesting article by J. G. Baker in the current Electrical Review.

The increasing use of electrical energy upon a large scale in industrial establishments renders necessary the adoption of numerous precautionary measures, and it is to the credit of the great industrial corporations of this country that they not only recognize this fact, but employ special officials to give effect to the safety regulations adopted. An admirable article on this subject by Mr. R. J. Young, safety inspector of the Illinois Steel Company, appears in the Electrical World of August 12th.

A fire alarm was recently sent to a station ten blocks from the scene of the fire by a route over 200 miles long. A car of coal caught fire at Edwardsville, Ill., the station of which has no telephone. The station agent called Decatur, 100 miles away, by telegraph, where the dispatcher called Poag, the nearest station to Edwardsville having a long-distance telephone. The Poag operator rang up the Edwardsville exchange, where the telephone operator rang the alarm in the fire station, and the engine was on its way only three minutes after the station agent reported the fire.

Rio de Janeiro is one of the first capital cities of the world to be adequately supplied with hydro-generated electric power. The current is transmitted at 88,000 volts from the generating station at a water power 51 miles away to a receiving station in the city, where it is stepped down by transformers to 6,300 volts, at which pressure it is supplied to the general feeders for lighting and power. The general distribution is by means of four-wire three-phase system, giving 120 volts to lamps, etc., between outside wires and neutral—the first time that this system has been tried upon so large a scale.

A patent was granted to Mr. J. H. Cuntz on July 13th for a method of making wireless signals selectively audible by means of acoustic attachments. A tuning fork is magnetically associated with a mechanical interrupter in the sending circuits, by means of which the high-frequency wireless telegraph current is interrupted throughout each signal at a rate corresponding to the pitch of the tuning fork. An identical tuning fork magnetically associated with the receiving circuit gives forth an audible sound when the wireless signals are interrupted at a rate corresponding to its pitch, signals being heard only when the forks at both stations have equal pitches.

The great silver-mining district of Cobalt has been turning its attention to generation of power by water on account of the high cost of power, due to the distance which fuel has to be conveyed. The average cost of power hitherto has been \$175 per horse-power year, some mines even paying as much as \$400. A grant of land has been made at the head of Lake Temiskaming on the Matakichewan River, about 25 miles from Cobalt, where there is a large water power available, and a big hydro-electric power plant is being erected. The current will be conveyed to the mines, and either electricity for other power purposes or compressed air from electrically-driven compressors will be sold to consumers.

#### SCIENCE.

The municipal council of St. Petersburg has decided to name the newly installed municipal laboratory after the celebrated Russian biologist Metchnikoff, who is at present connected with the Pasteur Institute of Paris. It will moreover found an annual prize of 1,000 rubles, this to be known as the Metchnikoff Prize, and it is to be awarded for the best work in biology.

In a recent lecture before the Society of Arts. Evde gave some details concerning the present condition of the manufacture of artificial nitrates at Notodden, where large quantities of calcium nitrates are produced and sold in competition with nitrates from Chile. The annual production of nitrate of soda in Chile is 1,800,000 tons. In 1920 this may be expected to be increased to at least 2,500,000 tons. At the same enoch the Norwegian production will amount to about 300,000 tons, or only 12 per cent of the Chilean. Meanwhile, of course, other factories may be established, which will largely increase the total production of artificial nitrates. Nevertheless, Eyde does not fear competition, in view of the constant increase in demand throughout the world. From experiments made in various countries, it may be concluded that artificial nitrate is as good a fertilizer as Chile saltpeter, and on some lands a better one.

. The age of a fish can be determined with accuracy by inspection of the otoliths, or bony concretions, which are found in the auditory apparatus. These otoliths increase in size during the entire life of the fish, each year adding two layers, a light-colored one formed in summer and a dark one formed in autumn and winter. The alternate layers are sharply contrasted and very distinct, so that there is no difficulty in counting them. The number of pairs of layers is equal to the number of years the fish has lived. By this method Wallace has made an interesting study of the distribution of fishes of the plaice species over various sea bottoms, according to age. In this way the rapidity of growth of fishes and the effect of fisheries on the population of the sea can be determined.

The new German exchange professor for Columbia University is Dr. Karl Runge of Göttingen, Germany. Prof. Runge was born at Bremen in 1856, studied at Munich and Berlin, receiving the degree of doctor of philosophy at the latter institution in 1880. Before his appointment at Göttingen, he was professor in the Technical High School at Hanover. He has an excellent command of English. Dr. Runge's first original work was in pure mathematics, and he early obtained a high position among German mathematicians. Of later years his interest has been more largely in applied mathematics. He has, for instance, made important investigations in spectrum analysis and in astronomical and nautical researches. His most recent specialty, and one upon which he will give a course at Columbia, is the study of graphical methods in physical and technological research.

By using the soundings shown on the Admiralty charts, Prof. Edward Hull has demonstrated that a series of iso-bathic contours can be drawn, showing the form of the ocean bed. In this way we can determine the margin of the continental shelf, which breaks off into deep water near the 100-fathom contour; as also the channels of the submerged river-valleys which traverse it down to depths of about 1,000 fathoms. By this means those of the "English Channel River" and those of the Loire, the Gironde, and the Adour, off the coast of France; also those of the Caneira, Arosa, Lima, Douro, Mondego and Tagus from off the coast of Spain and Portugal, have been determined. The existence of these channels, formed by erosion under land conditions, indicates great changes of level in late Tertiary times, resulting in the climate of the "Gla-

The existence of a rich fauna in the sea proves that the salts contained in potash wastes, if sufficiently diluted, are not injurious to fish. Nevertheless, it has frequently been observed that if strong saline solutions are discharged into streams, the salt is distributed throughout the water very slowly. In some cases, a strong saline current, sharply distinguished from the rest of the stream, persists for several miles, and may destroy either the fish or the organisms upon which they feed. Chemical purification of the waste waters of the potash manufacture has been attempted. In the Mehner methods, the waste water, which contains a large percentage of magnesium chloride, is mixed with lime, which precipitates the magnesia in the form known as Sorel cement. This mass, mixed before setting with inert substances, may be used for filling the voids caused by the extraction of the potash salts, or solutions of magnesium chloride may be concentrated to a strength of four molecules of water, in which condition the salt takes up two additional molecules of water and may, therefore, be used in dehydrating additional quantities of solution, thus producing a pasty mass which is convenient for the filling of voids.

## REPAIRING THE CRUSHED-IN BOW OF THE "FLORIDA."

The extraordinary photograph reproduced on the front page of the present issue shows the result of one of the most tremendous collisions in the history

of ocean navigation. That concertinalike mass of crumpled-up steel plating and framing represents the effect of the blow struck by a steamer weighing seven thousand tons, and moving through the water probably at not less than twelve knots an hour, when it crashed squarely into the side of an even huger vessel, weighing about twenty-five thousand tons and itself moving at a speed somewhat less. The energy of the blow struck by the "Florida" was not expended until thirty feet of her bow had been crushed and jammed tightly together into a space of five feet. But with this dramatic picture before us, telling its own unmistakable story, it is needless to multiply words by way of descrip-

It was during thick weather on January 23rd, 1909, that the steamship "Republic" of the White Star Line was feeling her way past Nantucket lightship, when suddenly out of the fog loomed up the bow of the "Florida," so closely aboard that nothing could be done to avert the collision. The blow was delivered squarely amidships. The "Florida's" bow crushed through the side plating of the "Republic" and entered the engine room, tearing open a gaping vertical hole, which extended from the main deck down to the bilge. The subsequent history of the disaster, including the call for help by wireless and the speedy rescue of the passengers of the "Republic," needs no repetition here. The gradual giving way of the bulkheads of the stricken ship sealed her fate, and she now lies in some four hundred feet of water. Thanks to the staunchness of the construction of her collision bulkhead, the "Florida," although thirty feet of her bow had been smashed in, was able to make her way to New York under her own steam.

To those who went down to the Bush docks in South Brooklyn to take a look at the "Florida," it seemed as though the terrific impact of the collision must have strained the ship so


severely as to necessitate many months of careful cverhauling and repair. Several weeks elapsed indeed before the owners made any call for tenders for the work of repair, which involved the construction of an entirely new bow on the vessel. The contract was let to the Morse Dry Dock and Repair Company, who agreed to cut away the old wreckage and build a com-

pletely new bow, in the extraordinarily short time of twenty-four running days and for the sum of \$39,500. The nearest competitor asked for thirty-four days; while one contractor considered that to complete a job of this magnitude would require fifty-six days, or two and one-third as much time as that in which the job was actually done.

It has been a matter of common belief on the part of the public that American shipyards are unable to turn out work at the speed which obtains in foreign yards. There was a day when this may have been true; but with the increased experience, the better tools and the splendid plants which have been built of late years around our seaboard and on the Great Lakes, the art of shipbuilding has made prodigious strides. It is safe to say that work can be turned out of as high quality and in as short a time in the best of our yards to-day as it can

in those of the European shipbuilders; and of this fact the remarkable job done on the "Florida" affords strong evidence.

Immediately upon the awarding of the contract, workmen armed with pneumatic tools cut through the



The "Florida" with her new bow completed, 24 days after repairs were commenced.

plating and the decks from the rail down to the waterline, the general line of cutting being about two feet aft of the farthest point of damage. Telephone and telegraph were meanwhile busily at work; and while the wreck of the bow was being cut off, the mills were furnishing the new steel frames and plating, and a new steel stem piece was being cast by the New Jersey

Steel Company in New Jersey. The contract time for the latter was six days; but the patterns for the stem piece and the steel casting itself were made, and the latter delivered at the Morse yard, in three and a half days' time. In five days after beginning repairs the

"Florida" was placed in drydock, stern first; and at one o'clock the workmen were cutting through the remaining portion of the hull from the waterline down to the keel. The 300-ton floating derrick "Monarch" was now brought to the open end of the floating dock. Chains were shackled onto the broken bow; and at a quarter past six the same evening the shapeless mass, weighing about one hundred tons, was lifted from the ship. It was subsequently sold as junk for seventy-five dollars.


The next step was to lower the floating dock, float the ship out, turn her around, and float her back into the dock, so that the bow would be near the workshops and convenient for the transport of material. The new stem was immediately placed in position; the new frames erected; the riveting of the plating begun; and so quickly dfd the work proceed, that thirteen days after the lifting off of the old bow, the ship was floated out of the dock with the plating in place, riveted, and painted to some distance above the waterline. Less than two weeks later, the job, as specified by the contract, was completed with the decks, rooms, and all fittings in position. It was done within the contract time of twenty-four days, with a margin of a few hours to spare.

Before closing, reference should be made to the curious fact, as shown by the photograph, that the forecastle deck was not crushed together like the body of the bow below. Evidently, at the time of collision the top deck of the "Florida" stood a few feet higher above the water than the top of the side plating of the "Republic"; and, as the ship crushed into the "Republic," her forecastle deck must have reached out intact above the main deck of the "Republic." When the two ships tore apart, the thirty feet of projecting deck of the "Florida" broke and bent over with its own weight, and hung down in the position shown in the engraving. Our thanks are due to Mr. E. P. Morse,

general manager of the Dry Dock Company, for photographs and data used in the preparation of the present article.

In the early part of the present year the French Academy of Sciences discussed a communication in which it was asserted that the human body emits radi-

> ations which affect photographic plates. In the course of the discussion De Fontenay demonstrated that the effects which had been attributed to radiations could be explained perfectly by the warmth and moisture of the body. Later, an attempt was made to sustain the theory of human radiations by the statement that the Lumière company had been compelled to discharge several employees who fogged the plates that passed through their hands. De Fontenay investigated the matter and found that nothing of the kind had ever occurred at the Lumière factory. Each case of fog was due to accident and to wellknown causes-finger marks, packing strips, lantern fog, etc.—not to any mysterious human radiation. In regard to animal magnetism and other occult agencies, it is bad enough to be assailed with crude experiments and unproved assumptions, without false testimony.



View looking forward, showing after side of the chain-locker bulkhead. This section, representing 30 feet of the bow and weighing 100 tons, was crushed into a mass 5 feet in thickness.

Wrecked bow lifted away from the ship by floating derrick.

REPAIRING THE CRUSHED-IN BOW OF THE "FLORIDA."

#### THE EDISON CONCRETE HOUSE.

Although Mr. Edison has left his mark upon more different developments of the world's progress than perhaps any other living scientist, and is now past the age at which the majority are most productive, he is now giving most of his time to an invention which he himself considers the greatest thing he has ever done.

The name of Edison is associated in the popular mind principally with electricity, the wide range of the inventor's improvements in telegraphy, telephony, and lighting being principally concerned with ingeni-

preparation of the molds, but the designs submitted by architects he had employed did not prove adaptable to the system, and it was found that there was a growing demand for single houses. Mr. Edison therefore set his own engineers. Messrs. H. J. Harms and G. E. Small, to work exclusively upon the development of the concrete house plans, with the result that under their direction an extraordinarily adaptable set of molds has been produced.

The completed "form" for a single house may require as many as five hundred different sectional molds of cast iron bolted together, but the latter are

tric light wires are of wood or metal, making the house not only water-proof and vermin-proof, but practically fire-proof, reducing if not eliminating insurance cost.

The foundation and cellar floor should be laid some days before the weight of the molds is put upon them. The latter are then assembled complete from cellar to roof, and the special concrete is conveyed from large mixers into a distributing tank at the top of the house, whence it flows to every nook and crevice of the molds by gravity until the form is full and the concrete overflows at the top.



Specimen mural decoration cast in concrete.

Mold from which it is cast.

ous cajoling of that mysterious fluid; but his present work is as far removed from delicate electrical devices as monolithic masonry. Even more widely known than his electrical devices are Mr. Edison's inventions of which the principal use is the amusement of the people, the phonograph and the kinetoscope, the former of which, considered by itself apart from its commercial or industrial value, remains perhaps the most wonderful machine of all: but Mr. Edison now goes on from the amusement and recreation of the masses to the amelioration of their material surroundings, and thereby to increasing their self-respect. This, as Mr. Edison says, is surely worth doing, and in its intended effect in the betterment of mankind is truly more a philanthropic than a commercial undertaking.

The ultimate object of the present invention is no less than the provision of a means whereby individual workingmen's homes-artistic, comfortable, sanitary, and not monotonously uniform-may be turned out in such quantity and so cheaply that their rent, including car fare to and from the tenant's work, will not exceed, say, nine dollars a month. Mr. Edison hopes thereby to depopulate the swarming tenements of congested cities, and provide their occupants with surroundings morally, mentally, and physically more healthful.

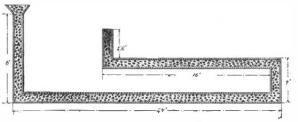
Reinforced concrete is the material adopted; and by Mr. Edison's method, after the erection of suitable molds, an entire house, including walls, floors, roof, molding, cornices, bath and laundry tubs, is "poured" at one operation, much as one might squeeze paint out of a compressible tube and leave it to set.

Rumors of this intention have been in the air for some time, and have been received with more or less incredulity or derision by the technical press, but experiments upon a practical scale have now reached a stage of progress at which Mr. Edison is confident of ultimate success, and permits the present authentic

Mr. Edison's first intention was to build a twofamily house, and considerable work was done in

so designed that a dozen houses in a row may be built on the same cellar plan, the first floor molds being disposable in several different ways, and the second floor molds likewise, so that no two houses of the dozen need be alike, thus avoiding monotonous uniformity of appearance.

The typical house shown in our illustration has a floor plan 25 x 30 feet, intended to be built on lots 40 x 60. The front porch is 8 feet and the back 3 feet wide. On the first floor is a living room 14 x 23 x 9½ feet high, and a kitchen  $14 \times 20 \times 9\frac{1}{2}$  at the back. From the corner of the living room a staircase leads to the second floor, containing two roomy bedrooms and a bathroom 71/2 x 71/2 x 8 feet. The third floor con-



Result of test of gravity flow of concrete.

tains two large low attic rooms, but each room has large windows, providing an abundance of light and fresh air. A cellar 71/21 feet high extends under the whole house, containing boiler, wash tubs, coal bins,


All the moldings and decorations are cast in the concrete, and not appliqué as hitherto in concrete work. Our illustration shows a typical piece of decoration with the mold from which it was cast, such decoration molds being, of course, changeable with each of a row of houses built.

The inside walls require no plaster finish, the special mixture used leaving a perfectly smooth surface, which can be tinted as desired. Only the doors and window frames and the pipes for water, gas, or elec-

The mixture used is much more liquid than usual concrete, in order to obtain free flow, in spite of which there is no segregation of the material or settlement of the heavier aggregate. One of our illustrations shows a wooden form or conduit of only 4 inches square section, which has been completely filled with concrete poured only a bucketful at a time into the highest end. The concrete flowed down 8 feet, horizontally 24 feet, up 4 feet, horizontally again 16 feet, and then up over 2 feet to within a foot of where it entered, entirely by gravity, and, on the board at one side of the form being removed when the concrete had set, showed almost perfect uniformity of the material. This is a much more extreme test of fluidity than the material would be subjected to in the pouring of a house from the top. This result is obtained by the mixture with the concrete of a special colloid, which for the present is Mr. Edison's secret.

The latter thinks it will be possible to assemble the molds complete in four days, to fill the form with concrete in six hours, and, after allowing six days for setting, to remove the molds in another four days. A complete set of molds would therefore be occupied for fourteen days in the building of one house, or would be available for about 21 houses in a year; but owing to the interchangeability of parts, Mr. Edison estimates that with six complete sets of molds, 144 houses may be built in a year.

The greatest care is taken to make all the mold sections interchangeable, a special machine having been designed to plane them uniformly, and all bolt holes in their flanges being drilled to templet. Such are the finish of the molds and the nature of the colloid concrete, that there is absolutely no adherence of the latter to the former. The marks of the joints between the molds are rarely traceable on the finished wall, and the molds may be used over and over again indefinitely. With the present use of wood for forms, it is almost impossible to use the latter over again, owing to breakage and adhesion, and it is cost of the wood that renders the expense of monolithic concrete dwellings prohibitive.



Assembling the cast-iron molds of the "form." Showing form of cellar walls and extension for front stoop



Typical house cast in one piece.

Another great cause served by Mr. Edison's system is therefore that of conservation of natural resources, any extensive use of concrete with wood forms causing an actual waste of wood, and materially assisting the much-talked-of depletion of forest reserves.

One complete set of molds will cost about \$25,000, and the accessory machinery for mixing, conveying, etc., another \$15,000, so that a large capital will be required to build houses in this way; but this Mr. Edison considers an advantage, taking home building out of the hands of irresponsible "jerry" builders looking only toward the quick sale or rental of a house.

Mr. Edison thinks that the cost of such a house as that described will be about \$1,200, including materials, labor, interest on plant, complete ready for occupancy with plumbing, heating, and lighting fittings. This prime cost not merely makes low rentals possible, but places the ownership of a home, at least upon the instalment plan, within the reach of any thrifty workman.

### The Alteration of the Colors of Flowers by Cultivation.

BY PROF. F. HILDEBRAND.

In general, all the flowers of the same species, in the wild state, have the same color. For example, all plants of crowfoot or buttercup and dandelion have yellow flowers. In a few species, different colors are found. For example, the flowers of the milkwort (Polygala vulgaris) may be blue, violet, red, or white. Much greater variation is shown by cultivated plants. In these the variation of color of the flowers appeared long ago, but in recent years, many new colors have been produced which had either not hitherto been observed, or which, if they did appear occasionally, were not selected for preservation and development. The floriculturists of the present day carefully observe and endeavor to fix every new shade, even if it is not particularly beautiful, for the desideratum is novelty, and there is no telling what will please the popular taste. But in these attempts to obtain new colors in flowers, the propagator is entirely dependent upon the innate predisposition of the particular species with which he is working. He can by no means obtain every desired color. In the following sketch will be mentioned, first, a few cases of species in which a color has been obtained, which was formerly considered impossible. Some other examples will be adduced to show that in certain species a great many new colors and shades, but not all colors, have been obtained. Finally, a few other cases will be quoted in which the flowers of a species have shown little or no variation in color during many years of cultivation.

A species of primrose (Primula acaulis) in the wild state, always has lemon yellow flowers which vary only slightly in tint. Cultivation has produced both lighter and darker shades but, until recently, no color but yellow. Hence it was the more surprising when, a few years ago, a pure blue variety was produced, which has since retained its general color but has developed all shades, from the palest sky-blue to the deep blue of the corn-flower. The Chinese primrose (Primula sinensis), when cultivated in the garden, bore until recently only red and white flowers. In this species, also, other colors have lately been produced, not only violet but also blue, though not so pure a blue as that of the species first mentioned. Another example is offered by the gladiolus, which formerly bore only white and red flowers but has recently developed a blue-flowering variety. A case of a somewhat different character is presented by the asters, which have long shown a great variety of colors, but in which recently a great many new shades have been produced, including some which would not at one time have been considered beautiful, for example, copper-

Very numerous, on the other hand, are the species which have long shown great variation in color and have recently developed many new shades, with the exception of blue. Especially conspicuous in this connection is the dahlia, which is now found in every color except blue, although many propagators are making earnest efforts to produce a blue dahlia, which would bring great profit to its originator. A blue carnation would be equally valuable but it has not yet been produced, although the colors of carnations have lately been enriched by many new shades. The new varieties of canna also show great diversity of color, including almost pure white and a beautiful light pink, but a blue canna has not yet appeared. In the begonia not only blue is lacking, but also all shades from red to violet. Finally, we may mention the variety of poppy called the Shirley, which is greatly admired for its play of color. Here, however, the colors range only from white to rose and vermilion. Blue and violet colors are completely wanting and so is yellow, which is very common in the begonia.

Other species which have recently produced many new tones, with the exception of blue, include: Pelargonium, Scahosa, Calceolaria, Antirrhinum, Mirabilis Jalapa (Four O'clock or Marvel of Peru), hollyhocks, immortelles, and some species of Phlox and Godetia. The Gilliflowers, Wallflowers, and Balsams belong in the same category, for the varieties of these three flowers which are described as blue in seedsmen's catalogues are not pure blue, but violet.

It should be observed, furthermore, that among species which have produced many new colors, there are some in which the color yellow is wanting. This is the case with some species of larkspur (Delpinium ajacis and D. consolida), with Dianthus Heddewigii and with the verbenas and Clarkias.

Finally, there are species which, notwithstanding many years of cultivation, have shown little variation in the color of their flowers or have produced only new shades but not new colors. Among these are the fuchsias, which show only various shades of red. A blue or a yellow fuchsia would be a curiosity. Another example is furnished by Cyclamen persicum, in which many years of cultivation have only changed the original color scheme of a dark red throat and a white or pink tip so far as to deepen the red throat to crimson and almost to violet and, on the other hand, to efface it altogether, producing a pure white flower. Quite recently, however, an approximation to a yellow has been obtained by the production of a salmon-pink cyclamen. Similar cases are furnished by the Alpine forget-me-not, in which merely the shade of the original blue color has been slightly altered by cultivation, and by the marigold (Tagetes), the colors of which vary only from yellow and orange to brown.

From the foregoing remarks it is evident that, although very many new colors have recently been produced by cultivation in the flowers of numerous species of plants, the production of these changes is entirely dependent upon the original predisposition to variation possessed by the plant. Without these tendencies to variation, no new color can be produced, either by the gardener or by natural selection, for if there is no variation, selection is impossible.—Translated for the Scientific American from Umschau.

### Decreased Number of British Patent Applications During the Past Year.

Consul Albert Halstead, of Birmingham, reports as follows concerning applications for patents in the United Kingdom in 1908:

According to the report of the Comptroller-General of Patents, patent applications in the United Kingdom in 1908 numbered 28,598, a decrease of 420 from 1907; of the total 572 were from women and 1,459 from abroad, the United States furnishing 572 of that total and Germany coming second with 515.

The greatest number of applications made in 1908 were in connection with locomotion, which, the Comptroller says, was due to the continued interest in motor cars and allied subjects. A great though smaller activity was shown in connection with wheels, efforts being chiefly directed toward the provision of an easily detachable tire-carrying rim, while many applications dealt with valves for internal-combustion engines. Inventions relating to road-tarring machines, compositions for treating the surfaces of roads, and dust-collector fittings for motor cars to abate the dust nuisance showed increased interest, as did tools for the repair of automobiles on journeys. On the contrary, there was some neglect of horse-drawn and railway vehicles.

Many inventors occupied themselves with flying machines of the heavier-than-air type, especially in regard to their automatic balancing and facilities for manipulating the various rudders and planes. Again, patents in connection with the manufacture of artificial silk showed an increased activity in an industry which the Comptroller reports to be developing. It may be said that artificial silk manufactured by a new patent process is one of the new shipments from Birmingham to the United States, and apparently a growing one.

The subjects of short-base range finders and eyes, periscopes for submarine boats, automatic railway signals, and systems for giving signals in the locomotive cab, as well as a controlling apparatus for stopping trains which have reached an excessive speed, were in evidence in patent applications. Processes for the regeneration of waste rubber and the synthetic production of rubber or rubber-like products formed an interesting feature of the patents of last year. New methods of using tungsten and other refractory metals for manufacture, by working them in combination with ductile metals which are afterward removed by heating the finished article, also attracted attention. while the stropping of flexible razor blades is an indication of the way in which the idea of a safety razor, since its development in the United States, has been developed abroad.

Under a section of the patent and designs act of 1907, providing for the revocation of patents worked exclusively or mainly outside the United Kingdom, several patents have been revoked. This section of the British patent law is one that American manufacturers can not neglect without serious danger to their patent rights in the United Kingdom.

Out of the total number of patents sealed—16,284—in 1908, the following numbers were sealed to resi-

dents in foreign countries: United States, 2,819; Germany, 2,516; France, 822; Austria-Hungary, 334; Switzerland, 200; Australia, 166; Belgium, 159; Canada, 155; Sweden, 139; Italy, 134.

#### Liquid Alloys of Sodium and Potassium.

Jaubert has obtained liquid alloys of sodium and potassium by treating sodium hydrate with metallic potassium, and potassium hydrate with metallic sodium. In both cases liquid alloys are formed, corresponding closely to the compounds NaK and NaK<sub>2</sub>. The last-named alloy contains about 80 per cent of potassium.

As 23 parts of metallic sodium, which is comparatively cheap, set free 39 parts of the much more valuable potassium, this reaction may be made the basis of a practical method of producing potassium, in the form of a rich alloy.

Air must be excluded during the operation, but if this is conducted under melted commercial paraffine, the temperature cannot be raised above 400 deg. F., and the yield of alloy is diminished by reactions with the impurities of the paraffine. In the laboratory it is preferable to operate in a vacuum, the metal and alkali being placed in a strong retort of Jena glass, which is connected with an air pump and heated by an oil bath. 12 parts of potassium and 4 parts of pure and perfectly dry caustic soda yield the alloy NaK2. The same alloy is produced when 7.4 parts of sodium are mixed with 16 parts of caustic potash containing 10 per cent of moisture, and the mixture is heated to 437 deg. F., while 5.5 parts of sodium added to 6 parts of potash and heated to 662 deg. F. yield the alloy NaK. The alloy NaK2 is made on a larger scale at Clavaux, France, in iron retorts, provided with stirring apparatus. The product contains 77 per cent of potassium.

#### The Current Supplement.

The practical method of aerial photography has long been sought. Very successful results have been obtained in experiments with kites, which were recently made on French naval vessels by a system designed by Capt. Saconney. In the opening article of the current Supplement, No. 1756, this system is described. The rapid advance of theoretical science in general, and of theoretical electricity in particular, is nearly as bewildering to the physicist and chemist, who is not investigating electrons and ions, as it is to the engineer. The old notions, we are told, are not wrong, but they must be modified in the light of recent research. A general exposition of the problem of the conduction of electricity will therefore be welcomed. Such an exposition (a cautious guide and not an immature theory) is given by Prof. J. Koenigsberger. Mr. E. F. Lake's admirable discussion on the Oxhydric Process of Cutting Metals is concluded. Interesting in the light of the recent introduction of tantalum and tungsten for lamps is Dr. C. Richard Boehm's article "The Forerunners of the Metallic Filament Incandescent Lamp." Maria Parloa's treatise on Canning and Preserving Fruit is concluded. Recent discoveries have filled up to a great extent the gaps in our knowledge of Palæolithic man. A general review of the present status of the subject is given by A. C. Haddon. Atmospheric circulation is discussed by R. F. Stupart. The first of a series of articles on Imitation Arms and Armor and how they are made is presented. Arthur Watson writes entertainingly on Conjurers of the Past, and delves up many a hit of historical magical lore. Experiments have lately been made by M. Blum with a simple apparatus designed to demonstrate the rotation of the earth on the plane of oscillation and support of a simple pendulum. The experiments are summarized by J. J. Davis and H. F. Purday.

#### Ancient Records of Halley's Comet.

Andrew C. D. Crommelin in an article on "The Expected Return of Halley's Comet" in Science Progress (London) gives an interesting account of the early observations of this comet which appears at intervals of about 75 years. The first definite record of this comet is from China where it was observed and fully described in 12 B. C. The various appearances from this time up to that of 1378 were more fully and accurately described in China than in Europe. Its path through the constellations was described in the Chinese records because they "imagined that the terrestrial kingdoms had their counterparts in the sky, and that comets were ambassadors between them indicating corresponding relation between the kingdoms on earth, so that valuable political information was to be gained" from this study of the heavens.

In the West the appearance of a comet was a bad omen and hence recorded, but its path was not an important feature. Josephus mentions the appearance of a comet several months before the fall of Jerusalem. This was probably Halley's comet which appeared in 66 A. D. The death of Emperor Macrinus in 218 A. D. was also preceded by a comet which was probably Halley's

#### Correspondence.

#### TOURMALINE DETECTORS FOR NAVIGATORS.

To the Editor of the Scientific American:

In the June 5th issue of the Scientific American, C. A. H. asks if he can use a tourmaline to reduce the glare of sunlight reflected on water, so as to enable him to detect rocks lying under the water ahead of his boat. Light which has been reflected by water under an angle not very far from 37 deg. is partly polarized, and will therefore be reduced in intensity when passing through a tourmaline properly held before the eye. Light which comes from a submerged object passes easily through the tourmaline held in the position which extinguishes the reflected light. Made with a pan full of water and a submerged stone, the experiment is very successful, but practice alone would show how far the principle underlying it can be successfully applied to the detection of rocks submerged in rough water and observed from a moving boat under variable angles. A Nicol prism would probably prove more useful than a tourmaline. A slice of tourmaline, cut parallel to optical axis, costs about \$1.50. A Nicol prism, 8 millimeters square, costs \$3.50. Both can be had from dealers in laboratory apparatus. GUSTAVE MICHAUD.

Costa Rica State College.

#### LIGHTNING.

To the Editor of the Scientific American:

Lightning is universally classified as chain, sheet, and ball, of prevalence in the order named; but, as to ball lightning, the recorded instances are so rare and questionable, with no evidence of its electrical nature, I am inclined to say that the information is not sufficient to enable one to form even a belief, much less a judgment, and least of all to formulate a rule respecting it.

Chain lightning has, perhaps, been as thoroughly studied and explained, and is as well understood, as any of the other great phenomena of nature.

With respect to sheet lightning, I think, the case is altogether different. This designation is given to that diffused illumination, best seen at night in heavy banks of clouds at a considerable distance from the observer, and said to be unaccompanied with thunder.

I have long doubted the existence of sheet lightning as a form, having concluded that it is but an appearance, a reflection, of chain lightning occurring behind a cloud, the chain throwing out a diffused illumination, as may be seen from the tongue of an electric headlight of a locomotive on a foggy night.

My first and greatest reason for coming to this conclusion is direct observation. I have seen, in small clouds, concurrently, sheet-lightning illumination at one edge and a tongue shoot out from the other. In such case, the obscured end of the chain is somewhere on the upper side of the cloud; and, as I have observed that the center of the field of the diffused illumination is directly opposite the visible tongue on the other edge of the cloud, I think we are justified in saying that if the chain is not the cause of this illumination, it is nevertheless such an accompaniment as finds therein a full explanation.

Another reason which has led me to conclude that sheet lightning is but an appearance, a reflection, from the chain, is, that the illumination always occurs on the upper side of a cloud at a point out of view of the observer, and he sees only the reflection at the margin of the cloud, or in the sky above the cloud, if at a considerable distance, no reason appearing why it should always be thus secluded.

The same diffused illumination or reflection may be seen in the sky beyond the horizon on a summer night from lightning occurring at such distances as to be below the range of vision. In such instances, the illuminations are always diffused, and the intervals in such perfect accord with our observations of thunderstorms at close range, I see no reason for not saying that they are due to the bolts of Jove.

My own experience confutes the alleged absence of thunder, that occurring only when the cloud is at too great a distance for it to be heard, said to be from ten to fifteen miles. I have frequently heard thunder accompany sheet lightning at close range, although this may still be open to the objection that the chain was playing simultaneously with the sheet; but, if so, it was above the clouds and out of sight.

My reason for calling attention to this at this time is, that the mountain-climbing season is now upon us; and if those who ascend to the top report the appearance of the lightning they see in storms below them, and those at the bottom do likewise respecting the lightning observed above them, they can determine the fact very readily.

If what I have said be true, then chain lightning, occurring on the under side of the cloud, will appear to those on the mountain above as diffused light around the edge, or sheet lightning; while the sheet lightning, as seen from the foot of the mountain, will be seen as a chain by those at the top.

In this manner, the scientific fact could be ascertained; and if you will call attention to it, the present season will doubtless see the determination of the matter.

A. A. GRAHAM.

Topeka, Kan.

## FIRST AMERICAN TO CROSS THE CHANNEL THROUGH THE AIR.

To the Editor of the Scientific American:

In view of the admirable though sensational flight of M. Bleriot across the English Channel during the past fortnight, and in further view of the reported apathy of those wonderful American aeroplanists, the Wright brothers, toward attempting any similar flight, it may be of interest to your readers who are interested in aerostatics to know that the first flight through the air across the English Channel was successfully accomplished by an American in company with a Frenchman.

My authority for this statement is Wise's "Aeronautics," published by John Wise in 1850.

This rare and interesting volume, on page 54, chapter vi, contains this statement:

"The most remarkable aerial voyage that was made soon after the discovery of aerostatic machinery was accomplished by M. Blanchard, in company with Dr. Jefferies, an American physician, who was at the time residing in England. On the 7th of January, 1785, in a clear frosty day, the balloon was launched from the cliff of Dover, and after a somewhat perilous adventure they crossed the Channel in something less than three hours. The balloon after its release rose slowly and majestically in the air; they passed over several ships and enjoyed a grand prospect of the numerous objects below them. They soon, however, found themselves beginning to descend, which put them to the necessity of throwing over half their ballast, when they were carried one-third way across the Channel. When they got about half way across, they found themselves descending again, upon which they threw over the balance of their sand; also some books they had with them. All this failed to overcome the gravitating power of the balloon. They next commenced throwing overboard their apparatus-cords, grapples, and bottles. An empty bottle seemed to emit smoke as it descended, and when it struck the water, the shock of the concussion was sensibly felt by the aeronauts. Still, their machine continued to descend, when they next betook themselves to throwing off their clothing; but having now nearly reached the French coast, the balloon began to ascend again and arose to a considerable height, without compelling them to dispense with much of their apparel. They passed over the highlands between Cape Blanc and Calais, and landed near the edge of the forest of Guinnes, not far beyond Calais. The magistrates of the town treated the aerial travelers with the utmost kindness and hospitality. The King of France made M. Blanchard a present of 12,000 livres, as a token of appreciation of the aeronaut's perseverance and skill in the newly-discovered art."

With apologies for my intrusion upon your time, but with the hope that the contribution may be of some general interest. P. W. A. FITZSIMMONS,

Member Michigan Aero Club.

#### THE NUMBER OF OUR ANCESTORS.

To the Editor of the Scientific American:

As to the problem which vexes Mr. Venning and Mr. Constable, concerning the number of a man's ancestors, allow me to state that their difficulty arises from a false sociologic assumption.

They assume that a man must have had four grand-parents. This is not so. He may have had only two. For a long period in human society all daughters of one family were the wives of all sons of the family indiscriminately. This "consanguine group" is an established fact in sociology. All races, at one time or another, passed through it. As long as it lasted, one's ancestors, no matter how far back he traced them, would still be only two.

Hence one can have had  $2^x$  ancestors x generations ago only if we make the x so small that it falls within the time since the consanguine group was outgrown. That time is only a petty fraction of the time man has been on earth. To establish a rule on what holds true during that fraction, and seek to apply it to the ages that went before, is false reasoning.

In present society, however, consanguineous marriages having been pretty well eliminated, the  $2^x$  rule does hold true. Considering the little corner of time covered by present institutions, John Brown, x generations ago, had  $2^x$  ancestors. No doubt about it.

The difficulty in reconciling this mathematical fact with our ordinary conceptions of the matter comes from the implied thought: Each of us, far enough back, would have had millions of ancestors, at this rate. Since there are many millions of us to-day, the earth would once have been so thickly crowded as to be simply uninhabitable, which we know was not so

This difficulty vanishes at once when we remember

that such a state of affairs could only exist if every pair of parents gave birth to only one offspring, and each man's ancestors were thus his, and his alone. But since the majority of parents produce many more than one child, this Simon-pure possession of our ancestors all to ourselves is an impossible thing. Our ancestors are all inter-owned by the race; each of our forebears is the forebear of a host of others also. And when each man counts up his own individually, those "own" have also been counted up as "theirs" by hundreds or thousands of others, and any attempted total based on these countings can be nothing but a reduplicated monstrosity.

Thus it is true that for modern non-consanguineous times, a man had  $2^x$  ancestors x generations ago. But the rule holds good only for those times, and within those times the enormous totals urged in disproof of the rule are seen to be purely fictitious.

New York, N. Y. Solon De Leon, A. B.

## THE LONG ISLAND PORTAL OF THE PENNSYLVANIA SUB-RIVER TUNNELS.

Although the immense improvements undertaken by the Pennsylvania Railway in bringing its lines under the rivers east and west of Manhattan to a station in the heart of New York city have aroused a great deal of popular interest, especially on such epoch-making occasions as the meeting of tunnel headings under the Hudson and East Rivers and the recent placing of the last stone of the immense terminal station, there is one section of the work of considerable engineering interest which has received very little attention from the press.

This is the section just west of the Sunnyside yard on Long Island, where the tunnels emerge from the ground, and the point of especial interest is the crossing of one tunnel over another.

The object of this cross-over is to bring both eastbound tracks to the same side of the station at Sunnyside, no other point being available for such a crossover without unnecessary complication of trackage at one of the stations.

From the point where it diverges from the present main line near Harrison, N. J., the Pennsylvania's road to New York is a double-track line, one track being carried in each of the two tubes under the Hudson to the terminal station at 33rd Street. One track and tunnel are used exclusively for west-bound and the other for east-bound traffic, but on entering the station each track spreads out fanwise.

The handsome terminal building appears so large from the outside, with its half a million cubic feet of granite—1,140 carloads—27,000 tons of steel, and 15,000,000 bricks, that it is a little difficult to realize that much the greater part of the station proper is underground. The underground area of the station is about 28 acres, and includes 16 miles of standing room for trains on 21 different tracks, adjacent to over 4 miles of passenger platforms.

From the station eastward the tracks converge again into first 6 and then 4 tracks, carried in two wide tunnels underground and four single-track tunnels under the East River.

To bring the east-bound and west-bound tracks into their natural alternate order as the 21 tracks converge leaving the station would obviously cause a great complication of trackage, and the same would apply to an only slightly less extent at the Sunnyside yard. A cross-over could not conveniently be made in rock tunneling, and less so under the river, so the place selected as most convenient was the "cut and cover" sections between Avenue A and Sunnyside.

The tunnels are now complete all the way from Bergen Hill, N. J., under both rivers and Manhattan Island to Avenue A, Long Island City, and the section including Sunnyside yard and the "cut and cover" concrete tunnels for several hundred feet west of it is also practically complete. The latter is shown in one of our illustrations, the position of the completed portions of the tunnels being shown in dotted lines, and the retaining walls of the cuts where the tunnels merge being visible in the distance on the left of the picture. Along the left side of the picture is the brick-covered concrete top of the A or northernmost of the four river tunnels, which is now complete all the way to the Manhattan terminal. The next section westward, where the cross-over is being made, is shown in our other illustration. On the left in the distance, where clouds of steam may be seen arising, drilling is still in progress for further excavation of rock to make room for D tunnel (the southernmost of the four), the completed part of which is hidden by the massive shoring supporting the ground under the Long Island Railroad tracks seen in the picture. The material excavated here is hoisted by the numerous cranes shown and used to bury A tunnel on the right of the picture. High in the middle the concrete lining of C tunnel may be seen, having been carried up to that level at a gradient of 1.9 per cent from the bulkhead line, below which, in the river, all four tubes are at the same level, the other three rising to the point shown at only 1.22 to 1.26 per cent.



View looking west at Pennsylvania Railroad tunnels as they near the surface in Long Island City.

This view shows the point where C tunnel crosses over B near the Long Island portal.



View looking east from same point; Sunnyside yard in the distance.

On the left is seen the brick-covered concrete top of one completed tunnel; dotted lines show position of completed portions of the others, to be joined to those shown in course of construction in other view.

Low in the foreground may be seen the entrance to B tunnel, which has now crossed under C to assume the relative position occupied farther back along the line by C tunnel.

Immediately behind the pile of earth on the right of the picture is the portal of the Steinway Belmont tunnels, leading under the river to the New York Central station

An idea of the massive nature of the work may be formed from the size and number of the shores required to hold up the outer forms of the upper tunnel.

The work is being covered up as fast as completed, and about a year from now, as passengers are carried through the tunnels, they will probably be unconscious even of the difference of gradient between tunnels B and C, and there will be no evidence on the surface of the immense work here shown of carrying one tunnel over the other.

#### AN AUTOMOBILE WIRELESS TELEGRAPH STATION.


The officers of the telegraph corps of the French army have been experimenting with an automobile wireless telegraph station. Externally, the vehicle resembles a limousine of the ordinary type. The wireless apparatus is not conspicuously visible through the glass windows. The mast, its base, and the winch by which it is raised are carried on the roof of the car and covered with an awning. The car, all parts of which are movable, is divided into two compartments. The forward compartment contains the sparking coil and other dangerous instruments, the rear compartment contains a 5-horse-power dynamo, the receivers, the operating key, and a comfortable seat.

The car and apparatus weigh 6,160 pounds. The weight is increased to 7,260 pounds by the addition of the crew of six men, with their baggage. The car is driven by a motor of 22 horse-power, and can maintain a speed of 26 miles per hour on a level road, and more than 6 miles per hour in ascending a grade of 14 per cent

The antenna is set up very easily and rapidly, owing to the ingenious telescopic construction of the mast, which, when lowered, consists of a number of concentric metal tubes about ten feet in length. The central and smallest tube incloses a steel wire about 1/8 inch in diameter, coiled very closely into a helix, so that it resembles a strongly compressed spiral spring, or the wire wrapping of a rubber hose. The wire, similarly coiled. is extended into the base of the mast, where it is gripped by two pairs of wheels which are operated by cranks and gearing. By this mechanism the wire is forced upward, carrying with it the central tube, which, when extended to its full height, draws after it the second tube, which in like manner draws out the third tube, and so on. Although the elevation of the smaller tubes leaves the lower part of the wire inclosed in larger tubes which allow it to bend slightly it remains sufficiently stiff to keep all the tubes practically vertical.

The mast, with its aluminium support, weighs about 400 pounds. The telescoped mast is first screwed to its base and then raised to a vertical position by four men. A few seconds' work at the cranks then extends it to a height of 66 feet. The five wires of the antenna are attached to the top of the mast. Four of these wires, each about 160 feet long, are distributed

at equal angular distances around the mast and are attached to the ground by other wires, insulated from them, so that the lower ends of the antenna wires are about 26 feet above the ground. The fifth antenna wire is connected with each of the others and is ex-



The mast fully extended.

tended, through a hole in one of the glass windows of the car, to the apparatus inside. The mast is also anchored to the ground by stays, attached below the summit. When the antenna has been set up the motor is geared to the dynamo, only 3 horse-power being usually employed.

The station can be made ready for operation in six minutes. Its normal radius of action exceeds 90 miles. As two men suffice to operate it, continuous service can be assured by dividing the crew of six men into three watches of eight hours each.

The French army already possesses wireless stations drawn by horses. Each station comprises two wagons, one of which carries twelve men and a gaso-

line motor. It takes half an hour to set up one of these stations and the radius of action is only about 60 miles. Nevertheless, the stations are superior to those of the German army, the installation of which occupies 45 minutes, with a greater number of men. The French army is the only one that possesses an automobile wireless station.

The installation of wireless stations on dirigible balloons has been contemplated, but the problem presents an almost insuperable difficulty. The highly-charged antenna, by its inductive action on the wires by which the car is suspended from the balloon, would cause sparks which might ignite the hydrogen which escapes from the staunchest of gas bags. The danger could be diminished by substituting non-metallic ropes for the steel wires, but even the ropes would become conductors when wet.

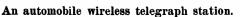
This danger does not exist in the case of aeroplanes. It is estimated by experts that the total weight of an aerial wireless station need not greatly exceed 100 pounds. The station could be operated by one man, in addition to the aeronaut. The day—apparently not very distant—when an aeroplane shall carry the weight of three men will soon be followed by the combination of those two present marvels—wireless telegraphy and mechanical flight.

#### Making Briquettes.

Briquette making formed the subject of a paper recently read before the South Wales Institute of Engineers by Prof. W. Galloway. Small coal, as is well known, cannot be burned so economically in the furnaces of boilers in its original state as when in the form of briquettes. Briquettes made exclusively with anthracite coal burn too slowly, and it is advisable to mix a certain proportion of bituminous coal to overcome this objection. Up to the present, no kind of agglomerating material other than pitch or resin, or a mixture of these, has given satisfactory results. Briquettes made with resin alone become soft and lose their shape in the fire; those having a mixture of 4 per cent of pitch and 11/2 per cent of resin give better results. It is of interest to note that the total output in the United Kingdom in 1906 amounted to 1,513,220 tons, while Germany produced 14.500.851 tons of this fuel in the same year. The paper contains full descriptions and drawings of the mixing and drying machinery and presses required for briquette making, together with estimates of labor required and costs. For example, at an English works making 1021/4 tons of briquettes per day of ten hours, the total cost, including labor, materials, fuel and stores, interest and depreciation, works out to 9s. 7.45d. per ton.

The linking of India and Ceylon by railway is again under discussion. There is said to be no serious engineering difficulty connected with the bridging of the Paumben Channel, nor at the south end of the line, for the island of Mannar is already practically attached to Ceylon. But between the southern end of the island of Rameswaram and the northern end of the island of Mannar there is a distance of about 38 miles, marked by an almost continuous coral reef, either covered with shallow water or rising above the level of the sea in numerous coral islets—the "stepping-stones" of Adam's Bridge—to be bridged.







Erecting the telescoping mast.

#### THE HEAVENS IN SEPTEMBER.

BY HENRY NORRIS RUSSELL, PH.D.



N the present month the event of the greatest astronomical interest is the very favorable opposition of Mars, which occurs on the 24th. All through September the planet is very near us—from 36 to 37 million miles, and is better placed for telescopic study than it has been for us since 1892.

Oppositions of Mars are frequent enough—about once every

two years and two months; but as its orbit is by no means circular, its distance from the sun may vary from 128 to 154 millions of miles. Taking the earth's distance from the sun as 93 millions, the distance between the two planets, when in line with the sun, may vary all the way from 35 to 61 millions of miles.

At the present time conditions are almost ideally favorable. Two years ago, it is true, Mars was almost as near us as he is now; but then he appeared so far south in the heavens that he could hardly be observed in our latitude, while in England, as one of the Greenwich observers aptly said, "he hardly rose above the

tree tops." This year he is almost on the equator, and it will not be necessary, as it was then, to go far south to observe him at a proper altitude.

Being so near us, he appears unusually large in the telescope, and very bright to the naked eye, fairly rivaling Jupiter, and surpassing all else in sight, so that one has but to look at the sky to find him.

Of course this good opportunity will not be lost by those astronomers who make a study of planetary detail. What they may discover we will know later; at present it may be worth while to speak a little of the conditions under which the work must be done.

Mars at his best looks only about 1/75 as big as the moon (with the same magnifying power). On account of the unsteadiness of our atmosphere (which makes everything seen through it appear to dance about and be more or less blurred) it is only under very favorable circumstances that a magnifying power much greater than 1,000 diameters can be used. That is, it is only on these rare occasions that we can see Mars as well with a great telescope as we can see the moon with a good binocular or spy-glass, magnifying 13 times. Under ordinary conditions the "bad seeing" would make it im-

possible to see anything like as much on Mars with the big instrument as can be seen on the moon with

The same difficulty affects photography. The image of Mars, with the same telescope, is only 1/75 as big as the moon's; but the grain of the plate is of the same size. If we try to enlarge the planet's image by auxiliary lenses, we lengthen the exposure time, so that the image is blurred by bad seeing. The remarkable results obtained at the Lowell Observatory were gained by a judicious choice of enlarging power, combined with a very favorable climate and great manipulative skill.

Even if our air was, by a miracle, quite steady, there is a limit to what we can see on Mars. No telescope, however perfect, can make the image of a star a mere luminous point, as geometrically it ought to be. This arises not from the character of the lenses, mirrors, etc., but from the very nature of light. Knowing that light consists of wave-like vibrations, it is possible to show (by methods too technical to be briefly explained) that the image of a star seen through a round opening, like that of a telescope, will not be a sharp point, but a small disk of light, fading away gradually at the edge, and surrounded by much fainter rings of light. Similarly, the image of a

straight line is not a similar line, but a streak of definite width, bordered by much fainter streaks. The larger the aperture of the telescope, the smaller will be these spurious images. By stopping down our lens to one-half its size, we make them twice as big, and so on.

Their actual size is very small. With the great Yerkes telescope the spurious disk of a star is about 1/2400 of an inch in diameter. But on the image of Mars at its nearest, this corresponds to nearly 20 miles on the planet's surface.

Nothing much smaller than this can be seen clearly with any existing telescope, even under ideal conditions. A narrower black line would seem blurred out into a gray fuzzy streak—much like a photograph out of focus, as regards appearance, though quite different optically—and a black dot into a faint gray patch.

It is of course one of the first duties of an observer to learn to recognize these spurious images, and distinguish them from real ones, and also to attempt the more difficult task of seizing the moments of good seeing, between the disturbances of the image due to our atmosphere. But the fact remains that we cannot see clearly anything less than 20 miles across upon Mars (or anything much less than 50 miles, except with a very few instruments) and that therefore any visible

look about as bright as the pole star now does to us. 61 Cygni appears to the eye only about 1/10 as bright as this. As it is a double star, neither of the two can be 1/10 as bright as our sun. They are in slow relative motion, which in the last century has shown very little curvature; but it is pretty certain that they are really moving in a vast orbit, whose circuit may occupy a thousand years or more.

West of the zenith, and high up, is the brilliant steel-blue Vega, and in the south is Altair, which is about one-half as bright. Above the latter are the small groups of Delphinus and Lagretta, and below are Capricornus, with its familiar double stars, and Sagittarius. Scorpio is setting in the southwest, and Ophiuchus is above it. Hercules and Corona are below Vega, and Arcturus lower still, almost due west. The Great Bear is low in the northwest, with the Little Bear and Dragon above her.

In the northeast Cepheus is high above the pole, Cassiopeia below, then Perseus, and lastly Auriga, which is just beginning to rise. In the east is the great square of Pegasus, with Andromeda on the left and Aquarius on the right.

The solitary star in the southeast is Fomalhaut. The very bright object a little south of east is Mars, and the fainter one about half way between this and

Aries is Saturn.

THE PLANETS.

Mercury is evening star all through the month, and is visible in the first half of it, setting about 7:20 P. M. on the 1st, and 7 P. M. on the 15th. He is at his greatest elongation on the 17th, when he is 26 deg. east of the sun; but being also some 11 deg. south of it, he is not very favorably placed.

Venus is evening star, setting about 8 P. M. on the 1st, and is moving rapidly southward, so that on the 30th, though farther from the sun, she sets at about 7:20.

Mars is in Pisces, and comes to opposition on the 24th. He is visible all night long, and is exceedingly conspicuous. During the month he moves slowly westward among the stars, and at its end he is quite near the "first point of Aries," from which longitudes and right ascensions are measured, being about 4½ deg. south of it.

Jupiter is in conjunction with the sun on the 18th, and practically invisible all through the month.

Saturn is in Pisces, and rises about 7:30 P. M. on the 15th, so that he is observable most of the night.

Uranus is in Sagittarius and crosses the meridian at 7:37 P. M. on the 15th. Neptune is in the con-

stellation Gemini, and rises a little after midnight.

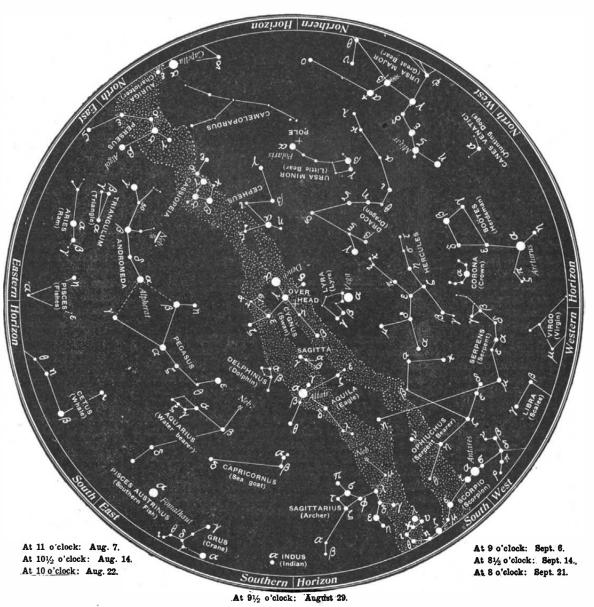
THE MOON.

Last quarter occurs at 3 P. M. on the 6th, new moon at 10 A. M. on the 14th, first quarter at 1 P. M. on the 22nd, and full moon at 8 A. M. on the 29th. The moon is nearest us on the 1st and again on the 29th, and remotest on the 16th.

On the evening of the 1st she is in conjunction with Mars, and as seen from the eastern United States, passes right over him, hiding him for nearly an hour. This will be a most interesting affair to watch.

As seen from Washington, Mars disappears at the eastern side of the moon at 8:42 P. M., and reappears almost at the opposite point, at 9:39. These times will be earlier for places west of Washington, and later for those east of it, after allowance is made for the difference between standard and Washington time.

The moon is also in conjunction with Saturn on the 2nd, Neptune on the 9th, Jupiter on the 14th, Mercury on the 16th, Venus on the 17th, Uranus on the 23rd, Mars again on the 28th, and Saturn on the 30th; but these are of less interest, though the second conjunction with Mars is close, and an occultation is visible in South America.



NICHT SKY: AUGUST AND SEPTEMBER

evidences of life or of intelligent construction on the planet would have to be on an enormous scale.

THE HEAVENS.

Right overhead at our hour of observation is Cygnus, one of the finest of the constellations. Our initial letter shows the figure of the Swan, flying southward along the Milky Way, with the star  $\beta$  marking its head, the line  $\zeta \in \gamma \delta \varkappa$  (the last not on the map) its widespread wings, and with  $\alpha$ , the brightest of all, in the midst of its body.

Two or three stars in it deserve special attention.  $\alpha$  is notable because the most careful measures of its parallax fail to give a sensible result. This star, though apparently one of the brightest in the heavens, is at a literally immeasurable distance. Its real magnitude must be exceedingly great.

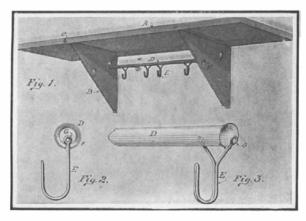
 $\beta$  is a fine wide double, yellow and blue, also at a very great distance.

Most interesting of all is the small star 61 Cygni (marked on the map) which is just easily visible to the naked eye. This is the first star whose distance was measured (by Bessel in 1838). Numerous recent measures have determined its parallax and distance with an uncertainty probably less than five per cent. Its distance from us is  $10\frac{1}{12}$  light years, or 62 millions of millions of miles. At this distance the sun would



#### SHEET-METAL SHELF.

Pictured in the accompanying engraving is a shelf formed of sheet metal, which is so arranged that it may quickly be attached to a wall or other support, and as quickly detached and folded compactly for storage or transportation. The shelf proper consists

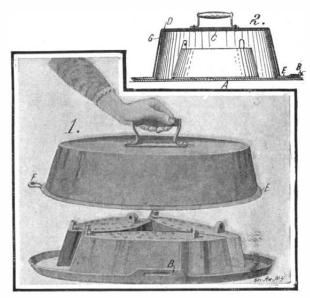


SHEET-METAL SHELF.

of a sheet-metal piece A, provided with depending flanges. The brackets B are pivoted on pins C, which are journaled in the flanges of the shelf. The brackets are also provided with flanges at the rear end, with holes for screws, with which the shelf is attached to the support. The brackets also support a pair of bars D, from which hangers E are suspended. The end of each bar is flanged outwardly, as indicated in Figs. 2 and 3. The brackets B are formed with openings F. shaped like a keyhole, that is, with an enlargement above to admit the flanged ends of the bar D, and a constricted portion for the body of bar, which is kept from slipping out by the flanged ends. The hangers Eare formed of a single length of wire, bent double, as shown to the best advantage in Fig. 3. The ends of the hangers are formed with rings G. The bars D, which are hollow, are slotted lengthwise, and the ends of the hangers are introduced into this slot, while the rings G prevent them from slipping out. Either one or both bars may be used, and the hangers provide convenient support for various articles. It will be evident that the device may be folded up in a moment's time, the brackets lying within the flanges of the shelf A, so that the device occupies a minimum space. The inventor of this device is A. Dahl of 302 West 144th Street, New York city.

#### SAD-IRON HEATER AND RECEPTACLE.

When heating sad-irons on oil and gas stoves, there is danger of the irons becoming coated with soot, owing to their direct contact with the flames. In order to overcome this difficulty, the sad-iron heater illustrated in the accompanying engraving has been designed. It consists, in general, of a plate or tray adapted to rest on the stove, and a cover formed with a double wall in which insulating material is placed. In this way the flames are prevented from touching the irons, while the cover prevents the escape of the heat from the inside, and thereby accelerates the heat-



SAD-IRON HEATER AND RECEPTACLE.

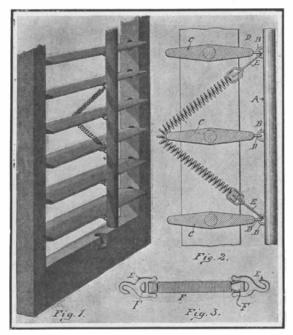
ing of the irons. In the engraving, the tray is indicated by the letter A. The rim of the tray has an extension B at one side, formed with a slot. The construction of the cover is clearly shown in the sectional view. It comprises an inside wall C, and an exterior wall D. The wall C is formed with a flange E, at the

lower edge, on which the edge of wall D rests. At one side, the flange E is extended to form a tongue F. Between the two walls of the cover, a layer of asbestos G is placed. This layer is placed only at the top of the cover, leaving an air space between the two walls at the sides, as shown. The handle of the cover is attached thereto by means of bolts, which pass through to the interior wall C, and serve to clamp the two walls, together. When the device is not in use, the tongue F is slipped through the slot in the extension B, and the whole device may then be hung on a hook passing through an opening in the tongue. The inventor of this improved sad-iron heater is Mr. Frederick W. Wantzel of Rossmere, Lancaster, Pa.

## SLAT ADJUSTER FOR WINDOW BLINDS.

The ordinary window blinds are not provided with any means for holding the slats open or closed, other than the friction of the slats themselves. When the slats work loose they are apt to close or open of their own weight or under action of the wind, and in stormy weather they are quite apt to rattle. This difficulty is overcome by using a device such as illustrated in the accompanying engraving. In the sectional view, Fig. 2, the slat rod is indicated at A. It is provided with the usual staples B, to which the slats C are secured by means of hooks or staples D. The slat adjuster consists of a coil spring, which passes over the end of one of the slats C, and is attached at each end to the staples B by means of hooks E. The tension of this spring

is made adjustable by means of a U-shaped clip F, which is provided with fingers that engage the coils of the spring, as shown in Fig. 3. The hooks E are caught under the clips, and are free to adjust themselves to the various positions of the spring as the slats are moved to open or closed position. If desired, an ordinary coil spring terminating in a hook at each end may be used, as indicated in Fig. 1, but



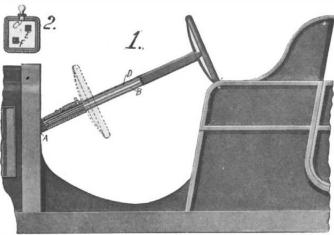
SLAT ADJUSTER FOR WINDOW BLINDS.

the adjustable spring is preferred, as it may be fitted to slats of different sizes, and the tension may be regulated to a nicety. With the adjuster in place, the slat bar is held tightly against the slats, preventing it from rattling, and the springs also prevent the slats from moving up or down after they have been set in a certain position. The inventor of this device is Mr. Ernst W. F. Herrmann, 314 Pas Hondo Street, San Antonio, Texas.

#### TELESCOPIC STEERING GEAR.

suitable position for the steering wheel of an automobile is to have the wheel close to the chauffeur's seat, and on an axis that lies at about twenty-three degrees from the horizontal, or even less. Unfortunately, with the steering wheel in this position, it is awkward for the driver of the machine to get into or out of the seat. Furthermore, the steering column acts as a bar to prevent occupants of the automobile from mounting or alighting from the machine on the chauffeur's side. To overcome these objections and yet keep the steering wheel at the most suitable angle, a telescoping type of steering columnhas recently been devised. As shown in the accompanying engraving, the steering column comprises two hollow members of approximately rectangular form (see Fig. 2), the member A being connected to the steering gear in the usual manner, while the member B, which carries the steering wheel, is arranged to slide within the member A. It is not essential that the two members be of rectangular form, but any other form will do, hexagonal, for instance, or oval,

which will do away with the necessity of keying one to the other. In Fig. 1 the position of the wheel when the steering column is telescoped is indicated by dotted lines. The steering column may be extended to any degree desired by the driver of the machine, and locked in this position by a spring-pressed pin C on the member A, which is adapted to enter any of the perforations D spaced at regular intervals along the member B. Within the member B are the connections E and F, running to the spark device and throttle control. These connections are also of telescope construction, as indicated in Fig. 2. The inven-




TELESCOPING STEERING GEAR FOR AUTOMOBILES.

tor of this telescoping steering gear is Mr. C. J. Schoening, Box 112, Honolulu, E. H.

#### WAVE AND GRAVITY MOTOR.

A recent patent describes a new form of wave motor, in which the power of the waves of the sea or ocean is utilized alternately with the power of gravity to operate an air compressor. The compressed air is stored in a reservoir, and may be piped to any point desired, so that the energy of the waves may be utilized at a considerable distance from the ocean. The apparatus comprises a platform built out over the water. A pulley A is attached to the under side of the platform, and a rope which passes over this pulley is fastened at one end to a large caisson or float B, while the other end carries a counterweight C. The float rises and falls under action of the waves, and the weight keeps the rope taut. The pulley is thus rotated back and forth by the action of the rope thereon. The pulley shaft is geared to a crank shaft, which operates the two pistons of the compressor. The two cylinders D of the compressor are provided with valvecontrolled outlet passages, which communicate with  ${\boldsymbol a}$ common pipe E connected to the reservoir F. The weight and float are so proportioned, that a lowering of the water level causes a lowering of the float and a raising of the weight, while when the water level rises, the weight is sufficiently heavy to cause a positive rotation in the reverse direction of the pulley shaft. Thus, the weight rotates the shaft in one direction by gravity, and the float rotates the shaft in the opposite direction when the waves recede. To simplify the construction, the cylinders D are left open at one end, and no inlet valve is provided other than the piston washer. A very simple form of outlet valve is used, consisting of a conical plug, which is lifted by the compression of the air in the cylinders, but is prevented from rising too far by a hooked stem, which engages the lower end of the valve. A patent on this



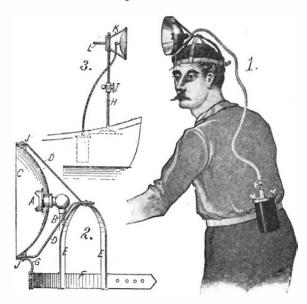
WAVE AND GRAVITY MOTOR.

wave and gravity motor has been secured by Mr. Allen T. Ransom, 44 Scholes Street, Brooklyn, N. Y.

In 1907 the United States produced 166,000,000 barrels of oil, and in 1908, according to unofficial estimates, the total was more. The United States produces 63.12 per cent of the entire oil production of the world.

#### A PORTABLE LAMP.

A very convenient form of lamp has recently been devised for the use of campers, hunters, etc. It consists of a portable acetylene gas generator, and a burner arranged within a reflector which is open at the front for the escape of heat. The walls of the re-

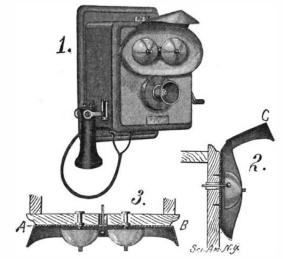


A PORTABLE LIGHT FOR CAMPERS.

flector are imperforate, to prevent the passage of air through the reflector when the lamp is being moved about or is exposed to the wind. In this way the danger of extinguishing the light is avoided. The accompanying illustration shows in Fig. 1 how the lamp may be attached to the head of a man, while the gas generator is secured to his belt. The details of the head attachment are shown in the sectional view, Fig. 2. The burner A is attached to the flexible tube B, which runs to the generator. The reflector C in which the burner it fitted is provided with a flange along its outer edge, to which the arms D are secured. These arms are fastened to a cage E provided with a strap F, which is strapped about the head of the wearer. As an additional support to the lamp, a small bracket G connects the bottom of the reflector directly to the head strap. When it is desired to use this device on a boat or in camp, it is mounted on a stand H, as indicated in Fig. 3. This stand is formed of two sections, one of which is hinged upon the other, so that the lamp may be moved laterally. By means of a thumb screw I, the two sections may be clamped at any desired position. The lamp is taken out of the head gear by unscrewing the bolts J, and it may be then fastened in a bracket K, which is swiveled on the upper end of the stand. The swiveling bracket is provided with a handle L, which enables one to move the lamp about in any desired direction. The inventor of this portable lamp is Mr. O. A. Loveless of Waters Meet, Mich.

#### RESONATOR FOR TELEPHONES.

Pictured in the accompanying engraving is a device adapted to augment the sound of telephone bells or other signals, so that the signal may be heard in places where there is more or less noise. The device is particularly adapted for use in shops, pumping stations, and the like, where ordinary sounds are not discernible, especially under heavy atmospheric conditions or in damp or rainy weather. The device consists of an elongated dished body formed with sound reflectors at opposite ends, and a similar sound reflector overhanging the center of the body. This device is placed behind the bells of the telephone, and acts to reflect the sound in a definite direction. The reflectors referred to are indicated at A, B, and C in the illustration. It will be observed that they are of conical form, and the reflectors A and B serve to catch the sounds which ordinarily travel out in a lateral direction from the telephone, and direct them forward. The reflector C serves similarly to collect and reflect the sound waves that pass upward. For convenience in manufacture the reflector C is preferably made in a separate piece, but the portion which



RESONATOR FOR TELEPHONES.

extends to the main body is tangent thereto and flattened, in order that a neat joint with the body may be effected. The device is extremely simple, and can readily be attached to a telephone by means of a couple of screws. The form of the reflector can be modified to throw the sound to one side if desired instead of directly forward. The inventor of this resonator is Mr. Patrick E. Finlay of New Orleans. La. (No. 2 St. Louis Pumping Station.)

#### RECENTLY PATENTED INVENTIONS. Electrical Devices.

ELECTROLYTIC CELL .-- J. McPhail, Carteret, N. J. The inventor seeks to construct an electrolytic cell in which there may be brought about a complete separation of the products, with a minimum of undesirable byproducts, the cell occupying a comparatively small space and being simple and easily han-

TELEPHONE ATTACHMENT.—B. E. DET-RICK, New Albany, Ind. In view in this case is the provision of a construction comprising a bracket, and a frame for carrying the receiver of the telephone, swingingly mounted on the bracket and adapted to rest on the circuitcontrolling arm of the telephone when swung to a depressed inoperative position, and release said arm when swung upright in position for use.

#### Of Interest to Farmers,

DUMPING-VEHICLE.-P. BRAND and C. G. GLASRUD, Sheyenne, N. D. The invention relates more particularly to a vehicle having a running gear of any suitable type, a frame rigidly carried by the rear axle of the vehicle. and a wagon body mounted upon the frame, the rear axle serving as a pivot to permit the body to be tilted so that its contents can be dumped.

INSECTICIDE.-J. W. Woods, Portland, Ark. The ingredients composing this destroyer are to be thoroughly mingled by agitation, and applied to the plants infested with boll weevil or other insects, by sifting the same over the The compound may also be applied to the infested plants in any other desirable man-

COMBINED BED-SHEET AND SHELTER-TENT.—F. WHITNEY, Cimarron, New Mex. The sheet is for use by stockmen which may be quickly supported in the form of a shelter tent, the device being so constructed that it can be readily packed for transportation and which is complete in one piece with ropes at tached so that it may be adjusted with supports as a tent, or when desired may be used as a bed sheet, the stockman having the complete device in compact form at all times, ex-cept the supports, which can readily be ob-to hold the foot rigidly in position and at the

#### Of General Interest.

BEER-TAPPER.—R. B. SPIKES, Washington, D. C. The tapper is of that form in which a bung casing is screwed into the head of the barrel and is provided with separate ports, through one of which compressed air is admitted to the barrel, while beer is drawn out through the other. With this form a detachable coupling bearing separate tube connections, for the air and beer, is arranged to be turned into the casing and in the movement to operate a valve which simultaneously opens or closes the air and beer ports.

(METAL-DEPOSITING APPARATUS.—J. K. REYNARD, East Elmhurst, N. Y. It has been found that the distinctness of the sound produced by phonograph records is much increased by depositing upon the wax a fine layer or film of metal previous to electro-plating. The ing of a bolt insertable in the overlapping pormetal preferably used is gold. The invention tions of the sash frames at each corner, the reduces the consumption of gold and preserves bolts passing from the inside through the lower

perfect seal for the vacuum chamber in sash into the upper sash, and guard plates ing loads, power being applied through a shaft, which the depositing operation takes place.

BOX .- W. L. HOWLAND, Cedar Rapids, Iowa. In the present invention the improvement pertains to boxes, and has for its object the provision of a box preferably made of wood which while strong can be easily and cheaply manufactured and may be quickly put together by the user when desired.

METHOD OF TREATING WOOD DURING DISTILLATION .- H. W. DOUGHTY, Amherst, Mass. In this instance the intention is to provide a new and economical method of utilizing the waste from resinous pine wood, in the form of saw-dust, mill-chips, etc., to recover, in commercially valuable forms, the various constituents of such wastes.

CONCRETE-MOLD.—R. N. NEIL, Cozad. Neb. One provision in this case is that for a mold with side members which are connected by spools supported by rods disposed therein, the spools having hollow heads in which the rods are screwed, there being additional threads in recesses in extremities of the heads in which nuts having orifices are adapted to mesh, means in the heads preventing the rotation of heads on bolts which are disposed on the orifices in the nuts.

ENVELOP-FASTENER.—J. E. A. THOLLAN-DER. Piedmont, Fla. An object here is to provide a fastener which can be applied to any ommon form of envelop, which prevents the unauthorized opening of the envelop without leaving traces of such an act, which is inexpensive, and which adds but slightly to the weight or bulkiness of the envelop.

SHADE-BRACKET .- H. WITTMANN, Cincinnati, Ohio. In this patent, the invention is an improvement in curtain fixtures and has for an object among others to provide a novel construction by which the brackets may be readily applied and adjusted to suit any suitable length of curtain and then clamped in position.

FOOT-REST FOR SHOE-SHINING STANDS. -G. F. OLIVER and R. ROUSSEAU, Ilion, N. Y The invention pertains to foot rests such as used at shoe-shining stands for supporting the feet when the shoes are being polished. The same time permit the sides of the shoe to be exposed.

DOOR-LOCK .-- G. W. NORTHRUP, Brainerd. Minn. This invention refers to door locks of the class known as mortise locks, which are embedded in a door by forming a recess in the body of the door from the free edge inward. The purpose is to provide a lock of simple construction, and while possessing all the advantages of the mortise lock, may be placed on thin doors, or those of greater thickness.

MITER-BOX .- F. W. McLean, West Monroe La. The patentee has for his object the provision of a device which is light and compact, and one that will permit the use of an ordinary hand saw by drilling a single hole therein, and with which the full length of the saw will be

SASH-LOCK .- L. H. GRAU. San Francisco. Cal. The invention may be defined as consist-

movable over the heads of the bolts to prevent the bolts from being punched out from the outside of the window.

#### Heating and Lighting.

PREHEATING LIGHTING-FIXTURE. -N. BEST, SR., New York, N. Y. The invention relates to improvements in fixtures and more particularly to that type in which combustible gas is burned and the products of the combust'on of the flame are lelivered to the interior of an inverted mantle. The device supports the mantle and permits the gas to be heated to a high temperature before it is burned and before it is delivered to the mantle.

REMOVABLE FURNACE-OVEN. - N. E. STORMS, Minneapolis, Minn. The object here is to provide an oven for removable attachment to a furnace or regular heater, to permit using the oven for baking and other purposes, and without placing the oven and its contents directly over the burning fuel in the fire-box or subjecting the contents of the oven to the action of the obnoxious gases incident to burning of the fuel in the fire-box.

THERMOSTAT .- W. ENTERLINE, Big Run, Pa. Mr. Enterline's invention relates to a thermostat which may be disposed against a boiler and which, while inexpensive to construct, may be readily adjusted to a boiler of any type and will automatically and accurately regulate the supply of gas which is supplied to the burner under the boiler.

#### Household Utilities.

REGULATING VALVE.-H. C. BENWITZ Chicago, Ill. The invention is an improvement in regulating valves for the hot and cold water supplies leading to wash stands, bath tubs, and other similar places. The valve includes an actuating-lever or handle which is operable not only to control both the hot and cold water supplies, but also to control the water or outlet.

MEASURING APPARATUS.—R. HOYT, New York, N. Y. The invention pertains to apparatus for measuring various materials, it being particularly useful in connection with packaging-machines in which it is desired that a measure by weight shall be quickly made and with substantial accuracy.

STRAIGHTENING-MACHINE.—E. A. LANE, Fulda, Cal. The invention refers to machines for removing bulges, dishes, dents, and the like from metal, especially from band saws, and relates more particularly to a machine having removable rolls, one of which has an annular concave part spaced inwardly from the edges of the roll whereby the latter has flat parts at each side of the concave part, and a second roll having at each side of the convexed part, flat portions.

CHANGEABLE - SPEED GEARING. - W. SCOTT, Sheridan, Wyo. One object of the improvement is to supply a gearing more especially designed for use in the driving mechanism of automobiles and other machines, and arranged to enable the operator to use any one of four different speeds for driving ahead and a single speed for driving backward.

HOISTING-MACHINE. - C. F. DALLMAN, Antigo. Wis. The machine is for use whenever

which through its connection with a second shaft rotates the gear wheels at each end of the drum. Mechanism is arranged to operate the drum from a distance, the operation of the drum being the same whether it is manipulated directly by a bar lever or intermediately by the three-armed lever.

HYDRAULIC GOVERNOR.—A. DICKERSON, American Fork, Utah. In this mechanism, which in part is operated upon the same general principle as in the steam governor formerly patented by Mr. Dickerson, the hydraulic piston constitutes an automatic check to the movement of the whole gate mechanism. The gate follows every move of the governor, and if there is any change of pressure of water on the gate, the whole will automatically readjust itself without necessitating a change in the speed of the engine.

MACHINE FOR MAKING MACARONI AND THE LIKE.—J. RIVARA, Natchez, Miss. The aim in this case is to simplify the construction of machines of the pastry class and to adapt the screw, which operates the plunger or piston, to be quickly withdrawn from the cylinder in which dough or other material is pressed to produce macaroni or other product.

YARN-PRINTING MACHINE. - N. Cos-TIKYAN, Leicester, England. The intention of this inventor is to provide a machine for use in printing warp yarns, especially carpet or pile yarns, according to a predetermined pattern, and arranged to permit printing at one operation as many knots or spaces as desired and in one or more colors

#### Machines and Mechanical Devices.

DUMB-WAITER OR ELEVATOR.—C. A. STURM and R. N. FLACK, Portland, Ore. This invention is intended especially to be where the waiters or cages are operated from a point outside of the cage or waiter. An object is to provide means for indicating to the operator when the car has arrived at the end of its travel up or down.

AUTOMATIC FIREARM .- J. J. REIFGRABER, St. Louis, Mo. In operation when the breech block has reached its rearmost position the cartridges may be fed up from the magazine and the block may then move forward with the barrel and the block latch will adjust in rear of the block and travel therewith and with the barrel forwardly locking the block from any rearward movement until the barrel has again been pushed back in position in which the locking latch may be released to release the block.

SINTERING-MACHINE .-- A. B. Young, Salt Lake City, Utah. One of the purposes in view in this improvement is the provision of a device in which finely divided ore may be brought into a conglomerate mass by a sintering process and then may be delivered free from the machine in blocks of convenient size for subsequent treatment in a blast furnace.

MACHINE FOR MAKING CELLULAR BOARDS.—S. M. LANGSTON, Camden, N. J. In the present construction the machine is especially adapted for making asbestos board, and involves mechanism for pasting together two sheets corrugating the combined sheets, heating them to dry the adhesive material and retain the corrugations in permanent form and a hoisting drum is desired for raising or lower- then securing a third sheet to the crowns of

ELEVATOR .- E. C. PORTER, Telluride, Colo. The invention is an elevator for water, slimes, grain, and other fluid matter, and provides a machine which will do a large amount of work with comparatively small power and contains no valves or other parts apt to wear out or get out of order, and which is capable of use at any inclination from vertical to horizontal.

MACHINE FOR MAKING CARTONS .- S. M. LANGSTON, Camden, N. J. This invention pertains to certain improvements in machines for making cartons, and more particularly for making that type of carton in which a strip of sheet material is bent to form a tube and in which the meeting edges are secured together by a strip of tape or the like.

STEAM-HAMMER.—T. E. HOLMES, 8 Oakdale road. Sheffield, England. In this invention the object is to provide improved controlling gear whereby to render a self-acting hammer more perfectly amenable than heretofore to the will of the operator, so that the latter will be enabled to regulate, with greater certainty than hitherto, the frequency, intensity, and length of stroke of individual blows.

VARIABLE-SPEED GEARING.—J. HEIM Winnipeg, Manitoba, Canada. The principal object in this invention is to provide a plurality of non-rotatable gear members, any one of which may be brought into engagement with a rotatable gear member to cause a rotation of the latter as it moves bodily along the face of the stationary member.

LOOM-TEMPLE.—A. FORTUNA, Manchester, N. H. This invention prevents unequal wearing of the slide bar and tipping even when the bar is already worn. When worn so that there is a tendency of the bur roll to tip downwardly at its outer end a bar is lowered toward a lateral lug to correct tipping after which it is secured by a set screw. Means assist in supporting the torsional pull; and making the leverage of resisting force more nearly equal to that of the opposing force.

DRILL AND CUTTING-MACHINE.—E. A. CUNNINGHAM, Oskaloosa, Iowa. This mechanism includes a rotating bit and is arranged so that the bit is normally free to travel forward slowly as it turns, but is stopped or checked automatically in its forward travel whenever it encounters an obstacle unusually hard to penetrate, yet the bit is free to vel rapidly forward when the boring through the unusually hard obstacle is complete.

AIR-SHIP .- C. J. BERTHEL, Pinetown, N. C. The wings of the aeroplane spread a greater distance transversely to the line of flight than the fore and aft distance. This follows the analogy of the wings of a bird and founded on the principle of physics essential to success ful aeroplanes, which secures a short transverse impact of the wings upon the relatively still air whose inertia gives the resultant upward pressure to buoy up the aeroplane and allow quick clearance of the air in the rear.

#### Prime Movers and Their Accessories,

METHOD OF UTILIZING HEAT OF COM-BUSTION AND STEAM-POWER IN PRIME MOVERS. — T. SCHTSCHERBAKOFF, Moscow, Russia. In this apparatus an internal combustion chamber is inclosed within a steam boiler so that steam is generated from heat developed in the combustion chamber and the products of direct combustion are conducted through certain controlled passages to the en-

#### Railways and Their Accessories,

SPIKE.—C. D. WALCOTT, Washington, D. C. This spike is one that may be cheaply formed from rolled bars and one that avoids the splitting of the tie and which does not turn or rotate about its longitudinal axis in driving, and which withal possesses a much greater holding effect when sunk into the wooden tie than spikes of ordinary cross-section.

RAILROAD-TIE. — G. WHITAKER, Temple, Texas. This invention is an improvement in railroad ties and fastening and has for an object to provide a simple, novel tie that can be used in connection with the ordinary wooden ties, and can be used on any ordinary ballast, will form in itself a track gage and will facilitate the fastening and releasing of the rails s may be desired

AUXILIARY COUPLING-HEAD. - P. W. Hogan, Durand, Mich. The invention is an improvement in heads of the character shown and described in Letters Patent formerly granted to Mr. Hogan, the said coupler head having for its purpose to serve as a substitute for a broken coupler head of the "Master Car Builders" type and is connected to engage the draw-bar of the broken coupler at the rear of the head and project a slight distance in advance thereof.

AUTOMATIC RAILROAD-SWITCH.—I. A. CALL, Salt Lake City. The object here is to provide a switch which may be operated from the train or engine while the same is in motion, or by hand in the usual manner, and a switch of the stub rail type which will not be liable to clog from snow, dirt, or other causes, nor from contraction or expansion of the rails at the switch.

TURN-TABLE. — M. J. LEONARD, Long which always remains at the same level, the the invention, and date of this paper.

the corrugations of the double corrugated descent of the weight thus being independent of the upper level of the table—the weight being raised by the forward movement of the locomotive or other piece of rolling stock to be turned.

> CAR-DOOR .- C. W. LEANING, Yankton, S. D. This invention has reference to car doors, and more particularly such as are formed of a number of independently movable sections arranged on guideways and adapted to be moved into operative positions away from the door way of the car when not in use.

> TRACK DEVICE FOR RAILWAY-SIGNALS. -M. M. KANE, Montgomery, Ala. The aim of this inventor is to produce a device which can be operated by a train passing in either direction, and which is constructed in such a way that it can be readily actuated by a switch point so that a signal near a switch may be controlled from the switch through the device to indicate whether the switch is open or

> CAR-WHEEL.-I. P. Todd, Middlesboro, Ky. In the present patent the aim is to provide a wheel especially adapted for mining cars, and provided with a detachable hub, which may be removed when worn out, and replaced by a new one, or should the wheel proper be injured it may be replaced by a new one, using the old hub.

AUTOMATIC SIGNAL AND STOPPING DE-VICE FOR RAILROAD-TRAINS.—F. J. MIL-LER, Cincinnati, Ohio. This inventor's purpose is to avoid collisions and his device comprehends the electro-magnetic devices in the roadbed, acting in connection with electro-magnetic devices on engine or car, whereby the entry of a train upon a section of track already occupied, will actuate in the on-coming train a signal and will cause automatic devices to be set into action by which the throttle valve is closed and the train is automatically stopped.

CAR-BRAKE.-H. HOFFMANN, New Rochelle, N. Y. The improvement is on a patent formerly issued to Mr. Hoffmann, and the present invention is particularly applicable where a brake drum is provided upon which a cable or chain is wrapped, the braking force being applied to the brake mechanism through the said chain.

RAIL-FASTENER .- J. ENGEL, Millersburg, Ohio. In operation, the rail can be fastened or loosened with a sledge, and the use of nuts and bolts is avoided. The fastener can be applied to a joint as well as any part of a rail between joints, and the gage of the track can be changed by removing the metal plate fasteners from one side of the rail and placing them on the opposite side. The tie and fastener are thus adapted for use on a curved and straight track.

NUT-LOCK .- W. R. GARNER, Palestine, Texas The device is a combination nut lock and washer and is especially for use on railway rail joints. In application the nuts should be loosened sufficiently to permit the driving of the depending washer plates between the nuts and the back plate or angle bar. These plates are attached to a top plate and the shoulder springs are also attached at their upper ends to the top plate, but all are detached thence to their lower ends. Mr. Garner has also patented another nut-lock in which the nuts will not only be prevented from turning, but the plates and angle bars will be held tightly in position on the rail joints to prevent the rails from moving or spreading, and the rails going down or dropping in a soft road bed, and nuts prevented from rattling or turning back over the bolts and lost motion of nuts and angle bars will be followed up by the spring washers and spring arms.

#### Pertaining to Recreation,

DRUM.—A. D. CONVERSE, Winchendon, Mass. In this improved construction, the head is formed with a hoop section at one end of greater diameter than the body of the drum, and the head is also provided with a hoop section which engages with the hoop section of the body and is locked thereto to hold the drum in position.

#### Pertaining to Vehicles.

AUTOMOBILE FIFTH-WHEEL. - E. OLIVER. Richland. Mo. The objects of this invention are first, to provide means by which a cable running from a wheel on the hind axle will be guided onto a wheel on the front axle second, to reduce the friction of the cable on the guides; third, to provide means by which the front end of the body or springs of the automobile will rest directly over the front

VEHICLE-WHEEL.-W. L. HOWARD, Trenton. N. J. In a prior application Mr. Howard disclosed mechanism for detachably securing tire-carrying rims to wheels, including curved sections moving circumferentially away from each other and radially to grip the rim. The mechanism for spreading apart the gripping sections includes a worm wheel carried by rotatable rod, the opposite ends of which are provided with threads of opposite pitch. The present invention utilizes substantially the same general features but provides mechanism for spreading the gripping sections and locking them in position.

Note.—Copies of any of these patents will Branch, N. J. Mr. Leonard's invention com- be furnished by Munn & Co. for ten cents each. prehends a turntable the upper surface of Please state the name of the patentee, title of

#### NEW BOOKS, ETC.

THE INTEGRALS OF MECHANICS. By Oliver Clarence Lester, Professor of Physics in the University of Colorado; form erly Instructor of Physics in the Sheffield Scientific School, Yale University. New York: Ginn & Co., 1909. 8vo.; 67 pages; with diagrams; cloth. Price, 80 cents.

The aim of this book is to furnish the conclusion to courses in the integral calculus such as are usually given in colleges and technical schools, and at the same time to provide for the beginning of theoretical mechanics, which usually follows the calculus. The subjectmatter is concerned entirely with such applications of the calculus as the calculation of lengths, areas, volumes, densities, centers of mass, moments of inertia, and ellipsoids of These subjects are treated in great detail, all principles being fully illustrated by examples worked out in the text and by numerous problems set as exercises. Since the ground covered is common to both integral calculus and to theoretical mechanics, the author hopes in this way to save both time and energy; to save time by providing applications of the calculus useful in mechanics; to save energy by treating the purely mathematical parts of mechanics entirely apart from the ideas of force and motion. This method avoids breaks in the continuity of the mechanics course proper, and minimizes the liability of the student to such troublesome confusions as moment of inertia with the moment of a force, or center of gravity with the force of gravity. Whereas the book is intended strictly as a college textbook and has little interest for those unfamiliar with the calculus, it has the additional value of illustrating. the practical applications of the latter to those who have commenced its study at college and considered it purely as mental gymnastics.

AZIMUTH. By George L. Hosmer. New York: John Wiley & Sons, 1909. 16mo.; 73 pp. Price, \$1.

The purpose of this volume is to present in compact form certain approximate methods of determining the true bearing of a line, together with the necessary rules and tables arranged in a simple manner so that they will be use to the practical surveyor. It is a handbook rather than a text-book, hence many subjects have been wholly omitted which are ordinarily included in books on Practical Astronomy but which are not essential in learning to make the observations described in this book. In all of the methods here treated the object sought is to secure sufficient accuracy for the purpose of checking the measured angles of a survey with the least expenditure of time. For this reason many approximations have been made and many refinements omitted which simplify the calculations without in troducing serious error into the results, and although such a treatment would scarcely be proper in a text-book the gain in simplicity and convenience would seem to justify its use in a book of this character. The methods which are here presented are not new, but have all appeared in one form or another in works on Navigation, Astronomy, and Surveying. Much valuable matter written on this subject is so scattered, however, that it is difficult to find in one small book all that would be needed by the surveyor in making azimuth observations.

SCIENCE AT HOME. Simple Experiments for Young People. By P. Baron Russell. New York: R. F. Fenno & Co., 1909. 16mo.; 183 pages. Price, 75 cents.

The present volume is an attempt to interest young people in simple physical and chemical experiments. The aim of the book is admirable, and the experiments are not beyond the powers of average children.

MISSION FURNITURE. How to Make It. Part I. Chicago: Popular Mechanics Company, 1909. 18mo.; 94 pages. Price, 25 cents.

This little book, which is neatly bound in cloth, belongs to the Popular Mechanics series of twenty-five cent books. It gives a number of illustrations showing how mission furniture can be constructed at home at a small cost The price is so low the book should have a considerable sale.

#### INDEX OF INVENTIONS

For which Letters Patent of the United States were Issued for the Week Ending August 10, 1909,

AND EACH BEARING THAT DATE [See note at end of list about copies of these patents.]

#### Legal Notices

## **PATENTS**

INVENTORS are invited to communicate with Munn & Co., 361 Broadway, New York. or 625 F Street. Washington, D. C., in regard ecuring valid patent protection for their in-tions. Trade-Marks and Copyrights ventions. registered. Design Patents and Foreign

A Free Opinion as to the probable patenta bility of an invention will be readily given to any inventor furnishing us with a model or sketch and communications are strictly confidential. Our Hand-Book on Patents will be sent free on

Ours is the Oldest agency for securing patents; was established over sixty years ago.

MUNN & CO., 361 Broadway, New York Branch Office, 625 F St., Washington, D. C.

Anchor or anchor post, earth, J. L. Perry. Annealing oven, A. Veghtc	930 <b>,792</b> 930,507 930,941
Anchor or anchor post, earth, J. L. Perry. Annealing oven, A. Veghte. Antirail spreader, J. L. Denson. Antiseptic card, ticket, and package delivering case, E. E. Russeil. Apparel, renovating, M. L. Weiss. Atomizer or burner for liquid fuel. H. Braby Automatic flood gate, J. A. Bolling Automobile chasses, R. M. Lloyd. Automobile muffler cut-out, Hawley & Baker Automobile rebound checking device, F. Mesinger	930,619 930,522 930,346 930,829 930,551 930,011
Automobiles teering wheel, J. B. Dumais. Automobiles chain drive adjustment and casing for, L. S. Chadwick Automobiles, wind shield for. F. Parizek. Baby chair, collapsible and suspensible, T. W. Cleary Bag frame fastener, B. vom Eigen Bales, identification means for cotton, C. H. Ivers	930,362
Automobiles, wind shield for. F. Parizek  Baby chair, collapsible and suspensible, T.  W. Cleary  Bag frame fastener, B. vom Eigen	930,531 930,560 930,839 930,594
Baling press, W. H. Stewart	930,671 930,998 930,496
Batteries, current-testing device for electric, W. C. Hood	930,474 930,460 930,599
Bearing, double thrust ball, A. Hirth Bearing for high speeds, air, S. Z. de Ferranti	930,600 930,851
Regrings roller side A Stucki	930,760 930,901 930,540
Beds, attachment for, J. N. Moody Bedsteads, third rail and fifth leg attachment for, F. F. Berry	930,538 930,554 930,340
Binder, loose leaf, J. L. McMillan. Blade carrying elements, covering for, F. Hodgkinson Blind and screen, window, W. R. Derr Boiler, W. A. Berry Boiler cleaner, J. H. Clipperton.	930,783 930,858 930,743
Boister, J. Heimitcher	930,194
Boot and shoe fly holder, J. J. Smith Boot and shoe hanger, C. B. Robuck	930,450 930,426 930,887
edges of, C. N. Leonard Borling tool, F. Thomas Bottle, T. J. Dunn Bottle cap, J. S. Alston Bottle cleansing machine, F. Retzman Box and writing dask combined E. P.	930,485 930,436 930,651 930,916
Box and writing desk, combined, E. P. Lynch  Brake beam detector, C. H. Williams, Jr.	930,493 930,774 931,005
Breast drill and valve grinder, combined, J. R. Sandberg Bridle bit, N. W. Bennett Brooder, fireless, E. S. Adams	930,620 930,827 930,915
Broom corn header, H. L. Tonkinson.  Brush, H. W. Hascy  Brush, S. A. Ver Bryck  Brush holder, N. C. Bassett	930,438 930,375 930,816 930,337
Brush holder, L. H. Sparks Brush holding stud, T. L. & M. J. Kearney. Buggy top attachment, T. A. Brethouwer Buggy top support, J. P. Cline	930,427 930,864 930,641 930,352
Building construction, A. M. Hilbig. Building construction, J. C. Pelton. Bulletin, J. P. Keegan. Bundle loader, H. S. Battee.	930,377 930,610 930,479 930,719
Box and writing desk, combined, E. P. Lynch Brake beam detector, C. H. Williams, Jr. Breast drill and valve grinder, combined, J. R. Sandberg Bridle bit, N. W. Bennett. Brooder, fireless, E. S. Adams. Broom corn header, H. L. Tonkinson Brush, H. W. Hasey. Brush, S. A. Ver Bryck. Brush holder, N. C. Bassett. Brush holder, L. H. Sparks. Brush holder, L. H. Sparks. Brush holding stud, T. L. & M. J. Kearney Buggy top attachment, T. A. Brethouwer. Buggy top support, J. P. Cline. Building construction, A. M. Hilbig. Building construction, J. C. Pelton Bulletin, J. P. Keeg.in Bundle loader, H. S. Battee. Butter making process, Wygal & Burges Butter making process, Wygal & Burges Butter packer, M. G. Olson. Cabinet, compositor's bracket, F. J. Walker. Cabinet, ironing, J. W. Peterman. Can cover coating machine, L. C. Sharp Can fusing and seldering machine, for square	930,672 930,713 930,787 930,579
	930,491 930,80 <b>2</b>
rectangular, or polygonal cans, Young & Symonds, relssue	13,007 930,566 930,414
I Cabs or disks, mechanism for feeding, I. F.	931,003
Warme Car center and end sills, reinforcing plate for railway, F. Koch	930,391 930,348 930,434
Car door hanger, C. L. Bundy Car door operating mechanism, J. F. Streib. Car, dumping, G. P. Ball Car, dumping, G. P. Ball Car fender, automatic, J. O. Keilum Car loader, automatic box, J. E. Jones. Car replacer, J. Lanius. Car roof, W. P. Murphy. Car stake, F. Shillin. Car switch, automatic street, G. Flessa Cars, friction buffer and head block for railway, V. V. Moore. Cars, steam pipe coupling for, J. E. Brodie. Carbureter, Vaughan & McKenzie Carbureter, H. H. Boore. Carbureter and like device for mixing gas or vapor and air, P. B. W. Kershaw Carbureter jacket or casing, M. W. Hanks Card record card. W. C. Martineau. Carriers, mechanism for regulating the speed between traveling, B. Manischewitz Carton, collapsible, R. E. Hahn Caster, J. Montgomery Castings, machine for removing cores from, Sharp & Williams	930,33 <b>5</b> 930,970 930,381
Car replacer, J. Lamus. Car roof, W. P. Murphy. Car stake, F. Shillin. Car switch, automatic street, G. Flessa Car spirition by Grand head block for mil	930,679 930,623 930,463
way, V. V. Moore	930,779 930,933 930,443
Carbureter and like device for mixing gas or vapor and air, P. B. W. Kershaw  Carbureter jacket or casing, M. W. Hanks  Card record and W. C. Monthey.	930,483 930,596
Carriage, F. W. Zingsheim.  Carriers, mechanism for regulating the speed between traveling, B. Manischewitz	930,716
Casket, collapsible, R. E. Hahn	930,543 930,402
Celluose substitute, O. Miller	930,874 930,697
Cement burning apparatus, Portland, T. A.  Ender burning apparatus, Portland, T. A.  Ender burning apparatus, Portland, T. A.	930,593
Besser Cement burning apparatus, Portland, T. A. Edison 930.946, 930,948, Cement worker's tool, J. T. Harrop. Centrifugal apparatus for separating purposes, E. Jahn	930,949 930,374 930,966
poses, E. Jahn	990,441
Churn, H. F. Dorsey Cigarette shells with tobacco, machine for filling, L. Lindelof Cigars, ash guard for, T. A. Tubbs Circuit controller, thermostatic, W. H. Kirman	930,942 930,395 930,5 <b>76</b>
Circuit controller, thermostatic, W. H. Kirman Cleaning apparatus, air suction, A. H. Squier Cleaning fluid or compound, N. A. Hut- chins Cilp. See Hame clip.	•
chins	930,965 <b>930.804</b>
,	, =

## **Classified Advertisements**

Advertising in this column is 75 cents a line. No less than four nor more than ten lines accepted. Count seven words to the line. All orders must be accompanied by a remittance. Further information sent on

READ THIS COLUMN CAREFULLY.—You will that inquiries for certain classes of articles numbered in consecutive order. If you manufacture these goods write us at once and we will send you the name and address of the party desiring the information. There is no charge for this service. In every case it is necessary to give the number of the inquiry. Where manufacturers do not respond promptly the inquiry may be repeated.

MUNN & CO.

MUNN & CO.

#### **BUSINESS OPPORTUNITIES.**

FOR SALE—Established gas engine business, manufacturing eight sizes of stationary gas engines from 2 to 35 H. P. Good money-maker either as a separate business or as a filler for foundry or machine shop. Full inspection. Good reasons for selling. Worth immediate investigation by promoters of new industries. Address J. C. Wright, Newport, Ky.

luquiry No. 8868.-Wanted to buy nickeloid for buttons.

FOR SALE. - Flying machine tubing. 10.000 feet 114 x 22 ga. 58 inches long steel tube very stiff. 25 cents each. For further particulars address J. L. Lucas, 2 Fox Street, Bridgeport, Conn.

Inquiry No. 8918.—For manufacturers of "Wydt's Electro-Catalytic Sparking Plug."

#### PATENTS FOR SALE.

FOR SALE.—Patent No. 930.734. Metal shelf with folding brackets, as illustrated in to-day's paper. Now being manufactured and marketed in New York and surrounding States with good results. Rights to distant States can be obtained by responsible manufacturers by applying to The Dahl Mfg. Co., 302 W, 144th Street, New York.

Inquiry No. 8921 .- For the manufacturers of gilt

FOR SALE.—Patent No. 912.577. A sugar beet harvester. Very simple and labor saving. Cuts tops of beer, plows it out, and loads it upon an attached elevator. Patent No. 924.737. A washing maching. Something entirely new. Simple construction. Does not tear up clothes. Both patents sold for reasonable price. Address James Kolin. 2021-51st Street, Chicago, Ill.

Inquiry No 8922.—Wanted the address of Worthington Boiler Co.

TFOR SALE.—Patent No. 925,452. Battery bolder. Drycells can be replaced instantly. No wiring. No binding screws on cells. For full particulars address S. A Brown, 50 Hodge Street, Buffalo, N. Y.

Inquiry No. 8931.—For parties who manufacture the Western Stump Borer for boring stumps.

FOR SALE.—Patent No. 916.817. An improved automatic street railway and interurban switch. Operated from moving car. Simple and effective. Can be cheaply manufactured. Address Occar J. Williams, Pittsfield, Ill.

Inquiry No. 89.11.-For manufacturers of machinery for making fly screens.

FOR SALE.—Patent No. 917.351. A new and useful improvement in marine vessels. For further information address H. Oventrop, St. Louis, Mo.

Inquiry No. 3960. -For the address of the Wind-orday Mfg. Co., manufacturers of waterproof collars and

FOR SALE.—Patent No. 915.874. Amplifying horn of positive merit. Indorsed by phonograph experts. Unequaled for its clear, rich mellow tone. Address F. M. Murphy, 25 Bay St., Jersey City, N. J.

Inquiry No. \$966.—Wanted the address of the Cohendet Motor Co.

FOR SALE.—Patent No. 696,590, expiring 1919. Pack-ing for steam stuffing boxes. Used in German navy and commercial service. Not utilized in America. Cheap. Chief Engineer, Str. Offenbach, Pier 10. Brooklyn, N. Y. Inquiry No. \$969.-Wanted machines that make accordion dress plaiting (steam).

FOR SALE.—Patent No. 927.732. Indispensable house-hold device. Price reasonable. Test sale shows large demand. Royalty considered. Sample on request. Address S. Korndorfer, Ampere, N.J.

Inquiry No. \$977.-For manufacturers of machinery for manufacturing denatured alcohol.

#### HELP WANTED.

YOUNG MAN, graduate of some school in mechanical engineering. For position in woodworking plant in smill Tennessee town. Good opportunity for advancement. State experience, if any, and salary. Answer "Position," Box 773. New York.

Inquiry No. 8980.-For the address of manufacturers of mortars and pestles that are used by druggists.

#### MISCELLANEOUS.

HAIR GROWS when our Vacuum Cap is used a few minutes daily. Sent on 60 days' free trial at our expense. No drugs or electricity. Stops falling hair. Cutes dandruff. Postal brings illustrated bookiet. Modern Vacuum Cap Co., 556 Barclay Block, Denver, Colo.

Inquiry No. 89\$4.-Wanted the address of the manufacturers of Cypress wash tubs.

TOBACCO HABIT CURED OR NO COST.- Harmless home treatment. Ni-Ko Works, Wichita, Kansas.

Inquiry No. \$987.—Wanted, the manufacturers of the Vau Winkle, Woods & Sons, and the Weber power meters.

#### LISTS OF MANUFACTURERS.

COMPLETE LISTS of manufacturers in all lines supplied at short notice at moderate rates. Small special lists compiled to order at various prices, timates should be obtained in advance. Ad Munn & Co., List Department. Box 773, New York.

Inquiry No. \$990. For information regarding shoes not made of leather but similar to the same and are as durable.

A LIST OF 1,500 mining and consulting engineers on cards. A very valuable list for circularizics, etc. Price \$15.00. Address Munn & Co., List Department. Box 773, New York.

Inquiry No. \$996.-Wanted addresses of manuacturers of machinery for working orange wood mani-

Inquiry No. 8997.—Wanted the address of the manufacturers of bread or cake boxes.

Inquiry No. 9001.—For the address of progressive manufacturers of fruit jars.

Inquiry No. 9007.—Wanted, a tin churn for churning milk that has a wire spring at 10p and bottom of churn and operated by pressing the wire springs.

Inquiry No. 9009.—Wanted the address of the nanufacturer of the "Leech" showcard holder, a derice which is held to the outside of a show window by

vice which is rubber cups. Inquiry No. 9010.—Wanted to buy a "Rector Help-a-Phone."

Inquiry No. 9011.—For the manufacturers of a patent sewing needle that is made to slip over the thread; the eye is split so as to open and receive the thread.

Inquiry No. 9012.—Wanted to buy papier mache boxes in the shape of water melons, colored to resemble melons, etc.

luquiry No. 9011.-For manufacturers of machinery, supplies, etc., to equip a small plant for the manufacture of iridium-tipped gold nib making for fountain pens.

Inquiry No. 9015.—Wanted the address of the manufacturers of a solid link coain made without welding, made in brass, several different sizes, made on an automatic machine.

Inquiry No. 9016.—Wanted, machinery necessary for an installation of a plant for retining salt by a modification of the Bessemer process.

	Inquiry No. 9017.—Wanted, the address of manufacturers or dealers in card board plaster or wood pulp for plastering.	G
	Inquiry No. 9018.—Wanted, the address of parties manufacturing gold-plated pension use in cheap tountain pens.	0000
	Clock, alarm, J. B. Connolly. 930,939	0000000
	Clutch or brake, friction, A. P. Brush 930,726	(
	Coal cutting machine, L. Schutt	I
	Coin actuated mechanism, M. L. Buck 930,457 Coin deposit apparatus, C. F. Hess 930,667 Collapsible box, S. Freund 930,953 Collar fastener, horse, H. A. Wolverton et al. 930,448 Comb loss preventing device, F. B. Salter 930,991 Composition of matter, S. A. Leavitt 930,976 Concentrating table, Meyers & Paine 930,553 Concrete block modding machine F. M.	HIIIIIIIIIIIIIIIIIIIIIIIIIIIIIIIIIIIIII
	Concrete easings, fitting for, F. A. Koetitz. 930,974 Concrete mixer, J. W. Stuart 930,900 Concrete pipes, apparatus for constructing,	I
	Concrete post machine, II. Durr. 930,745 Conductor, aerial, S. Eisenstein. 930,746 Conductor, armored. E. D. Speer. 930,896 Construction member, J. C. Pelton 930,611 Control, convertible system of pressure or	
	vacuum. W. J. Richards       930,989         Conveyer pipe. J. Hopkirk       930,668         Conveying and distributing mechanism, J. Simons       930,992	]
	Simous 930.992 Cooker, J. B. Dodson 930,461 Cooker, steam, J. A. Kleinfelder 930,389 Cooler and aerator F. R. Noonan 930,786 Copper from a solution of a salt of copper, obtaining pure metallic, L. Jumau,	]
-	Crates, closure fastener for bottle shipping. C. W. Smith 930.993 Chipper stepsil A. E. Waddell 930.634	]
	Curling iron, electric. C. W. Wilmot 930.586 Current motor. C. A. Neyland 930.878 Current rectifying apparatus, alternating. C.	]
	P. Steinmetz	
	Angle 930.717  Die press, C. P. Bascom 931,006  Display boxes, rack for holding, Bracht & Bernard 930.725  Displaying advertisements, apparatus for, E. Rhodes et al. 930.797	1
-	Displaying advertisements, apparatus for, E. Rhodes et al. 930,797 Dividers, proportion, L. M. Nelson 930,408 Door fastener A. L. Cox 930,534	4. 0. 0
	Displaying advertisements, apparatus for, E. Rhodes et al	
	Newman   930,559	
	Drilling machine, Temple & Dosch.     931,091       Drive mechanism. C. Jensen     930,861       Drnm. heating. D. D. Harr     930,663       Dynamometer, transmission. T. R. Moore     930,663       Easel. D. A. Benjamin     930,338       Egg beater. R. W. Edwards     930,334       200,272     93,272	
	bgg carse, T. E. Perkins 930,882 Electric conductors, extension plug or device for connecting, W. E. O'Neill 930,788 Electric coupling, T. Maligren 930,873	
-	Electric generator. E. F. White	
	Drain connection. Dawes & Reed. 931,019 Dress fitting stand and skirt marker, C. Newman	
	Engine multiple bar construction, refining, S. R. Wagg	
	Envelop for filing or carrying correspondence and the like, A. Bushnell, Jr	
3	End matcher, W. S. Sherman 930.421 Engine multiple bar construction, refining, S. R. Wagg 930.904 Engine sparking mechanism, gas, E. S. Bowen 930.345 Envelop for filing or carrying correspondence and the like, A. Bushnell. Jr. 930.837 Explosion engine, C. T. Brown 930.837 Explosion engine, C. T. Brown 930.909 Eyeglass fastener. G. F. Powell 930.612 Eyeglass mounting. J. Spaar 930.895 Fan, motor driven, H. M. Shedd 930.022 Fan. rotary, C. M. Spalding 930.701 Fastening, I. Coleman 930.840 Feed heater and twough, combined, B. J. Butler 930.458 Fence clamp, P. Green 930.957	
	Butler 930.458 Fence clamp, P. Green 930.957 Fence post, E. A. Morrill 930.607 Fence post, J. B. McMillan 930.782 Fence post, telegraph pole, etc., H. L. Still-	
1 3	Fence stretching machine, wire, R. O. Frazee 930.541 Fertilizer distributer, W. T. Harkey. 930.597 Filter, A. Rahe 930.561 Filter, air, M. McGerry 931.014	
	Fire alarm apparatus, electric signaling, W. H. Kirnan 930,398 Fire alarm signal apparatus, W. H. Kirnan 930,971	
	Fire escape, W. Welnstock 930.580   Fire escape, J. P. Smith 930.995   Fire hose protection nozzle, M. J. Sanger 930.800   Fire kindler composition, R. M. Sheets 930.803   Firearm, Keith & Bristol 930.865	
	Flat iron heater. E. B. Prendergast	
е	ruids, apparatus for controlling the flow of, S. Cook 930,843 Flushing apparatus. A. D'Amarlo. 930,537 Forceps, pig. W. Robertson 930,886	
f	Frogs. anticreeping device for spring, G. W. Whiteman 930,708  Frogs, cushioning device for loose rails of	
7	spring, G. W. witteman. Sol. 1078 Fuel, W. G. Bloss 930,526 Furnace G. F. Rendall 930,436 Furnace front and door. Downie & Brown 930,367 Fuse, safety. W. Menzel 930,675 Fuses, adaptable terminal contact for safety.	
ee		

Garment hanger. J. Nagely 930,407  Garment, padded, C. H. Dean 930,741  Gas and water meter, A. G. Sutherland 930,436  Gas burner, Bachelder & Avery 930,523  Gas compressor, T. Shipley 930,523  Gas cooler and cleaner, E. H. Amet 931,018  Gas generator, I. A. Chavanne 930,532  Gas generator, N. Goodyear 930,749  Gas heater, A. Abramson 930,914  Gas meter and other coin freed apparatus, prepayment. Mackenzie & Mercer 930,899  Gas producer fuel feeder, J. & W. Stewart 930,899  Gas producer fuel feeder, J. & W. Stewart 930,898  Gas producer fuel feeder, J. & W. Stewart 930,914  Gas regulator, F. E. Youngs 930,640  Gate, D. Riley, Jr. 930,416  Gaering, J. W. Reams 930,562  Gearing for indexing mechauisms, E. H.  Browning 930,562  Gearing for indexing mechauisms, E. H.  Browning 930,608  Grain separators, straw rack for, J. P. Neste 930,785  Grain drier, centrifugal, C. W. F. Steinmann 930,898  Grain drier, centrifugal, C. W. F. Steinmann 930,898  Graining device, C. T. Ridgely 930,030  Grinding machine, C. Smith 930,636  Grinding machine, F. Woodruff 930,636	1
Gas and water meter, A. G. Sutherland 930,435 Gas burner, Bachelder & Avery 930,523	I
Gas compressor, T. Snipley 930,564 Gas cooler and cleaner, E. H. Amet 931,018 Gas generator, I. A. Chavanne 930,532	ti
Gas generator, N. Goodyear 930,749 Gas heater, A. Abramson 930,914 Gas meter and other coin freed apparatus	be
prepayment. Mackenzie & Mercer 930,398 Gas producer fuel feeder, J. & W. Stewart. 930,899	n
Gas producing furnace, P. G. Schmidt. 930,563 Gas purifier, T. A. Edison 930,947 Gas regulator, F. E. Youngs 930,640	69
Gate, D. Riley, Jr	E
Browning	
Grain drier, centrifugal, C. W. F. Steinmann 930,898 Grain separators, straw rack for, J. P. Neste 930,785 Graining davice, C. T. Ridgely	S
Greenhouse roof construction, N. J. Rupp 930,696 Grinding machine, C. Smith	V
Grinding machine, gearing for, D. Kelley 930,384	m
Grinding mill. R. De Maio   930,742	1
W. Stark	18
Gun barrel and producing the same, R. H.  Berkstresser	
barrel shot, J. Lamer	M C L
Hame clip, J. W. Dunfee 930,945 Hammer and puller, folding tack, L. Herritt 930,545	1
Harrow, disk, Fox & Reeves	Ц
Harvester, beet, J. Bennett 930,339 Hat and coat hanger, G. Manser 930,399 Hat hanger, E. E. Kandhinder 930,879	L
Hat holder for packing receptacles, H. Seward	fi F
Hay and shock loader, T. E. & O. C. Mc-Dowell   930,556     Hay carrier, F. B. Strickler   930,575     Hay rack, M. Engesser   930,305     Hay rake, H. A. Smith   931,912     Hay rake, II. A. Smith   931,912     Heating furnace, seal for continuous, H. E. Smythe   930,811     Heel, boot or shoe, K. C. Rogers   930,910     Heel indenting machine, F. H. Warren   930,510     Hoist, skip, P. A. Orton   930,685     Hook, See Register book   930,747     Horns, boring, Etienne & Dube   930,747	S
Hay rack, M. Engesser     930,365       Hay rake, H. A. Smith     930,994       Hay rake, H. D. Lambin     931,994	17
Hay rake, L. D. Lamkin	b
Heel, boot or shoe, K. C. Rogers       930,940         Heel indenting machine, F. H. Warren       930,510         Hoist, skip, P. A. Orton       930,685	A e
Horns, boring, Etienne & Dube	
Horsesnoe, T. J. Levy	
Hydrant, L. M. Lancaster   930,770	00
Inhaler, H. P. Collins 930,841 Insectlede, F. X. Lechner 930,549	a
Insulator, L. McCarthy 930,608 Insulator, Neubert & Jones 930,609	g
Insulator, C. M. Graham	1
Insulator, reinforced wooden support for, C. M. Graham 930,751 Internal combustion engine, G. Green 930,372	-
M. Grahum 930,751 Internal combustion engine, G. Green 930,372 Internal combustion engine, H. II. Dow 930,943 Iron ore, treating, J. T. Jones 930,764 Iron ores, treating titaniferous, W. Borchers 930,344 Ironlug boards, clothes support for, R. D. 930,712	
Iron ores, treating titaniferous, W. Borchers 930,344 Ironing boards, clothes support for, R. D. Wolf	
Wolf 930,712 Irrigation ditch outlet, W. H. Tucker 930,903 Jacket, lady's. J. F. Goodenow 930,661 Jacket, pneumatic life, P. B. Gaudet. 931,009 Jacquard cards, machine for repeating, V. Royle 930,684	
Jacquard cards, machine for repeating, V. Royle	1
Jacquard cards, machine for repeating, V. Royle 930,694  Journal bearings, machine for grooving, F. Raymond 930,988  Kiln, A. E. Truesdell 930,500  Kitchen utensil, S. C. Arnold 930,917  Knitting needles machine for making spring	
Kitchen utensil, S. C. Arnold	1
Labeling machine, bottle, C. A. Fosselman. 930,464 Lacing tool, belt, Kane & Christie 930,765	
Kitchen utensil, S. C. Arnold	
cent, Von Bolton & Hartmann	13
Lamp, incandescent gas, O. Wiederhold 930,822 Lamp, vapor burning, R. W. Zierlein 930,451	
Lamp working apparatus, W. F. Hutchinson. 930,670 Lamp working apparatus for vehicles, W. F. Hutchinson	
Latch, gate, L. P. Peden         930,985           Lathe center, C. S. Totten         930,446           Lawn sprinkler, J. Keene         930,767	
Lawn trimmer, W. Louden	ì
Leather seasoning machine attachment. Slo-	اار
comb & Poinsett 930.70 Lenses, malking bifocal, W. Bausch 930.82 Letter box, house, V. C. Koons 930.48 Line roller, F. Buerkle 930,591	1   I
Lighting systems, generator for hydrocarbon, O. J. Seehausen 930,691 Linotype machine, J. R. Rogers 930,692 Liquid conveyer, E. P. Fowler 930,463 Liquid fuel burner, W. M. Simpson 930,563 Lead higher, W. Louden 930,303	
Liquid conveyer, E. P. Fowler 930,465 Liquid fuel burner, W. M. Simpson 930,568	3
Load binder, W. Louden 930,39' Locker for hats, etc., G. Schwinn 930,56' Locomotive ash pan, J. A. Kremser 930,86'	5 8
Load binder, W. Louden	
Stimpson 930,63: Loom. weft replenishing, H. W. Smith 930,42: Looms, change gear for mechanical, F. L. Wuchtler 930,707	
Looms thegazine for automatic west replan-	ш
ishing W S Southwick 020 81	2   2   0
Lubricator, G. B. Essex 330,463 Magnetic detector. J. Murgas 330,783 Mail bug catching and delivering apparatus, R. H. Hudson 930,925 Mail box, F. C. Bates 930,921	4
Mail chute, G. P. Burris 930,932 Match igniting composition, L. Stange 930,570	6
Mail bag catching and delivering apparatus, R. H. Hudson	9
Meat cutter, F. Bartz. 930,920, 930,92. Meat holder, C. G. Blair 930,72. Mercuric sults with heymethylene totramic	1 2
manufacturing soluble compounds of, A. Busch 930,83	G
Busch 930.83  Metal bending machine. T. Kardong 930.93  Metal castings, manufacture of, P. Bohin. 930.82  Metal fabric, expanded. N. E. Clark 930.35  Metal, producing rods. tubes. wire, etc., direct from malten A. H. Pobyson. 930.499	8
Teet Itom Military II.	
	3
Microtome, W. L. Patterson 930,68 Middlings purifier. L. A. Tator 930,50 Milk cooler. T. E. Dickson 930,35	4
Milking machines, pulsator for, D. Brown, 930.83 Miter box, C. L. Nystrom, 930.68 Mixing machine I.A. Syspenson, 930.68	3 4
Mixing machine. J. A. Svenson 930,57  Moistener for brooms and brushes. J. C. O'Donal 930,87	9
Metal strips in grooves, securing, Parsons & Carnt   930.41	
Motor driven twisting element for spinning,	3
doubling, and twisting machines. S. Z. de Ferranti	ш
Mower, lawn, E. M. Stapleton 930,42 Mowing machines, swather for, S. A. D.	8
Riley 930,61	7

Wood-working R
Machinery
For ripping, cross-cut- ting, mitering, grooving, boring, scroll-sawing edge moulding, mortising; for working wood in any man- ner. Send for catalogue A. The Seneca Falls M'f'g Co.
Engine and Foot Lather
MACHINE SHOP OUTFITS, TOOLS AND SUPPLIES. BEST MATERIALS. BEST WORKMANSHIP. CATALOGUE FREE SFRASTIAN LATHE CO. 120 Culvert St. Cincinnation

Veeder Counters to register reciprocating movements or revolutions. Cut full size.

Booklet Free. VEEDER MFG. CO. 18 Sargeant St., Hartford, Conn. Cyclometers, Odometers. Tachometers. Counters and Fine Castings. Represented in Great Britain by lessrs. Markt & Co., Ltd., 6 Lty Read, Finshur; Square, andon, E. C., England.



Your PATENTS Incorporate and BUSINESS in ARIZONA

Laws the most liberal. Expense the least. Hold meetings, transact business anywhere. Blanks, By-Laws and forms for making stock full-paid for cash, property or services, free. President Stoddard, FORMER SECRETARY OF ARIZONA. resident agent for many thousand companies. Reference: Any bank in Arizona

STODDARD INCORPORATING COMPANY, Box 8000 PHOENIX, ARIZONA

THE INTERNAL WORK OF THE Wind. By S. P. Langley. A painstaking discussion by the leading authority on Aerodynamics, of a subject of value to all interested in airships. Scientific AMERICAN SUPPLEMENTS 946 and 947. Price 10 cents each, by mail. Munn & Company, 361 Broadway, New York City, and all newsdealers.

## WORK SHOPS

of Wood and Metal Workers, with-out steam power, equipped with BARNES' FOOT POWER

MACHINERY
allow lower bids on jobs, and give
greater profit on the work. Machines
sent on trial if desired. Catalog Free.
W. F. & JOHN BARNES CO.
Established 1872.
1999 RUBY ST. ROCKFORD, ILL.



#### BARKER MOTORS

"Imitated, but Not Equalled" Fine mechanical features. Honest power ratings. Reasonable prices. Manufactured by

C. L. BARKER, Norwalk, - - - Conn.

## Concrete Reinforced Concrete

## **Concrete Building Blocks**

Scientific American Supplement 1543 contains an article on Concrete, by Brysson Cunningham. The article clearly describes the proper composition and mixture of concrete and gives results of elaborate tests.

Scientific American Supplement 1538 gives the proportion of gravel and sand to be used in concrete.

Scientific American Supplements 1567, 1568, 1569, 1570, and 1571 contain an elaborate discussion by Lieut. Henry J. Jones of the various systems of reinforcing concrete, concrete construction, and their applications. These articles constitute a splendid text book on the subject of reinforced concrete. Nothing better has been published.

Scientific American Supplement 997 contains an article by Spencer Newberry in which practical notes on the proper preparation of concrete are given.

Scientific American Supplements 1568 and 1569 present a helpful account of the making of concrete blocks by Spencer Newberry.

Scientific American Supplement 1534 gives a critical review of the engineering value of reinforced concrete.

Scientific American Supplements 1547 and 1548 give a resume in which the various systems of reinforced concrete construction are discussed and illustrated.

Scientific American Supplement 1564 contains an article by Lewis A. Hicks, in which the merits and defects of reinforced concrete are analyzed.

Scientific American Supplement 1551 contains the principles of reinforced concrete with some practical illustrations by Walter Loring

Scientific American Supplement 1573 contains an article by Louis H. Gibson on the principles of success in concrete block manufacture, illustrated.

Scientifio American Supplement 1574 discusse steel for reinforced concrete.

steel for reinforced concrete.

Scientific American Supplements 1575, 1576, and 1577 contain a paper by Philip L. Wormley, Jr., on cement mortar and concrete, their preparation and use for farm purposes. The paper exhaustively discusses the making of mortar and concrete, depositing of concrete, facing concrete. wood forms, concrete sidewalks, details of construction of reinforced concrete posts.

Each number of the Supplement costs 10 rents.
A set of papers containing all the articles above mentioned will be mailed for \$1.80.
Order from your newsdealer or from

MUNN @ CO. 361 Broadway, New York City


August 28, 1909.		
Music player action valve, automatic self- adjusting pneumatic, E. B. Hough.  Musical instrument, F. X. Audet.  Musical instruments, registering and record- ing means for, B. S. Dean 930,738, Nozzle, M. Warren Nurling tool, A. W. Graham Nut cracker, H. M. Quackenbush Nut lock, W. M. Smith 930,806, Nut lock, W. M. Smith 930,806, Nut lock, W. M. Garner Obstetrical appliance, F. E. Kelly Obstetrical appliance, F. E. Kelly Obstetrical appliance, F. E. Kelly Open welt guide, W. Gibson Open welt guide, W. Gibson Ores, treating, P. L. T. Heroult Ortho dioxyphenylethanolmethylamin and making same, Stolz & Flaecher. Oyster opener, P. Lekam Packing for light sensitive layer carriers, J. Schmuck	930,476	Spark I Spark I Spinnin
Musical instruments, registering and recording means for B. S. Dean930.738.	930,825	Spinning for, Spoke i
Nozzle, M. Warren Nurling tool, A. W. Graham	930,444 930,662 930,796	ski Spray t Sprayin
Nut lock, W. M. Smith	930,808 930,954	Spring Spur, J.
Obstetrical appliance, F. E. Kelly Obstetrical pad, M. H. Topping Oil can and the like, T. J. Fitzpatrick	930,768 930,439 930,748	Spur, J. Stand, Stay bo
Oil pan and candle holder, T. Cohn Open welt guide, W. Gibson	930,592 930,469 930,666	Steam B. Steam
Ortho dioxyphenylethanolmethylamin and making same, Stolz & Flaecher	930,703	Steam Steams
Oscillating motor, W. V. Frank Oyster opener, P. Lekam	930,657 930,771	Stock re Stone p Storage
Schmuck Packing, metallic, G. Huhn, reissue.	930,621 13,006	
Pail, milking, F. H. Beach, Jr 930,120, Pail support, F. A. Wood	930,721 930,824 930,681	Submers Switch Switch
Packing for light sensitive layer carriers, J. Schmuck Packing, metallic, G. Huhu, reissue	930,702 930,744 13.005	Switch Swivel tion
Parachute, T. L. Zook	930,452	Table a Rel
Pasteurizing and cooling process, J. Will-mann	930,911	Table le Tables of,
mann Peanut feeding mechanism, B. M. Davis. Pen, W. von Bolton	930,736 930,932 930,683	Tag, ke Tank fo Teapot
Photographic prints, compound for the treatment of, C. B. Waite	930,578	Telemot Telepho
Piling, sheet metal, N. E. Marsh	930.487	Telepho Telepho
Pin. See Clothes pin. Pipe coupling, H. D. Robinson Pipe coupling, McGrath & Buckbee Pipe, machine for cutting large, D. L. Hol-	930,69 <b>2</b> 930,98 <b>4</b>	mea Telepho
Pipe, machine for cutting large, D. L. Hol-	930,755	Templet Tenpin
Piston, automatic, R. Wiles  Piston connecting rod, J. B. Hicks  Planter, A. Brinkoeter	930,473 930,831	Threadi Ticket Time r
pistol, automatic, R. Wiles Piston connecting rod, J. B. Hicks. Planter, A. Brinkoeter Planter, potato, G. W. Nation. Planter support, O. H. Omodt. Plastic composition, J. H. Mills.	930,877 930,880 930,777	G. Time re Tire up
Plates, apparatus for the manufacture of tin or like, Stiner & Kehring	930,501	aute Tires to
Plates, apparatus for the manufacture of tin or like, Stiner & Kehring. Plow blade, O. S. Jewett Plows, attachment for wheeled, H. Westmeyer	930,447	Tool, co
meyer Pocket knife, V. A. Johnson Pole tip, J. Poul Porous material, manufacturing a, Senn & Kluger Power generating and distributing system,	930,548 930,795	Tool, co Tool, co Tool, co Toy, J. Toy, H. Toy op
Kluger Power generating and distributing system, A. C. Eastwood	930,801	Toy op E. Track s
Power generating and distributing system, A. C. Eastwood  Powder grain, smokeless, H. Maxim  Power transmitter, M. K. Golden  Press, W. Klocke  Press button, adjustable, A. O. H. Hellwig	930,979 931,010	Track a Transm Trap fit Travers
Press, W. Klocke Press button, adjustable, A. O. H. Hellwig Print washing machine, F. W. Emerson Printing color J. Rheinberg	930,961 930,654	Tray, S Treeing Trephin
Printing, color, J. Kheinberg	930,689 930,497 930,632	Trip an   Trolley
Projectiles, banding, T. A. Kearney Propeller and current motor, J. G. Gracey. Propeller for vessels, O. Nielsen	930,863 930,956 930,409	Trolley Trough. Trunk,
Propelling ships and other water vehicles, mechanism for, L. Diehl	930,359	Trunk, Tube ex
Pump, H. Cunning	930,836 930,940 930,781	Turbine Turbine Turbine
Pump, deep well, G. W. Price	930,614 930,646 930,981	ler Turbine ing
Pumps, working head for power, P. A. Myers Punching machine, E. O. C. Kuhnel	930,405 930,867 930,410	Turbine Turbine Turbine
Rail bonds, manufacture of, G. A. Mead Rail chair and brace, E. Jandreau	930,674 930,762	Turbine ingl Turbine
Press button, adjustable, A. O. H. Hellwig Print washing machine, F. W. Emerson. Printing, color, J. Rheinberg. Printing, color, J. Rheinberg. Printing press, Seaton & Travis. Printing press attachment, H. & C. Taxter Projectiles, banding, T. A. Kearney Propeller and current motor, J. G. Gracey. Propeller for vessels, O. Nielsen Propelling ships and other water vehicles, mechanism for, L. Diehl Pump, E. W. Christie Pump, H. Cunning Pump, H. Cunning Pump, and the pump Pump, and and pump, and and pump, and and pump, and	930,870 930,437	Turbine Turn ta
Railway crossing, J. E. Reese	930,643	Typewr Typewr Pea
Railway switch, C. S. Ruggles	930,888	Typewr Typewr Typewr
Railway tie and rail fastening, W. E. John- son Razor, safety, J. L. Grimes Receptacle, M. S. Weaver Receptacle, garbage, J. Conley Refractory substances, process relating to, R. Tripmacher Refuse burner, garbage and ash receptacle, combined, W. M. Hooper Register hook, F. W. Weston Registering and calculating machine, ex- pense, J. G. Ferguson, Jr. Relay, J. M. Long Relay, J. M. Long Relay transformer, monotelephone, P. E. Heita Retort bench, D. R. Russell	930,478 930,373	Typewr Typewr Typewr
Receptacle, M. S. Weaver	930,445 930,842	Typewr Typewr Univers Fet
R. Tripmacher Refuse burner, garbage and ash receptacle,	930,575	Vacuum Vacuum M.
Register hook, F. W. Weston	930,582	Valve, Valve, Valve,
Relay, J. M. Long	930,552	Valve
		Valve g Valve, l Valve n
L. S. Burbank  Riveting machine, J. R. French  Rock drill, percussive, W. C. Stephens	930,935 930,952 930,430	Valve, t Valve, t Vapor l
Rolling screen, C. Bauer	930,923	Vaporize Vehicle
A. Biles Rotary internal combustion motor, F. Kas- parek	930,524 930,601	Vehicle Vehicle Vehicle
Rotary motor, J. W. Mooney Sap spout, P. S. Drake Sash balance, C. H. Craig	930,403 930,361 931.007	Vehicles & J Vehicles
Sash fastener, R. Henry	930,598 930,453	conv Ventilat ism
A. Biles  Rotary internal combustion motor, F. Kasparek  Rotary motor, J. W. Mooney  Sap spout, P. S. Drake  Sash balance, C. H. Craig  Sash hastener, R. Henry  Sash hanger, storm, H. P. Benton.  Sash holder and lock, combined, J. F. Beatty  Sash lifter and ventilator, A. Rosenberg.  Saw blade lubricator, Haszinger & Ronan.  Saw set, R. P. Redifer  Screen. See Rolling screen.  Seal opener, crown, J. D. Coughlin.  Sealing and stamping machine, envelop, J.  A. Miller  Sealing and stamping machine, envelop, C.  F. Davis  Sealing preserving jars and Verez 2006050	930,618 930,960	Vine cu
Saw set, R. P. Redifer Screen. See Rolling screen. Seal opener. crown, J. D. Coughlin	930,616	Vise, ac Vise, bl Waist, Wardrol
Sealing and stamping machine, envelop, J. A. Miller Sealing and stamping machine envelop C.	930,400	Washing Washing Wave n
F. Davis	930,737	Weaner. Weighir
composition for, A. H. Kerr930,481 Self-setting trap, W. W. McGarvey Separator, S. Franks et al	930,558 930,853	Weighin erso Weighin
Sealing and stamping machine, envelop, C. F. Davis	930,368	McI Wells, a ler
A. Stewart Sewing machine needle thread take-up and controlling device. F. W. Merrick	930,630 930,980	Wheelba
Sewing machine, shoe, F. J. Freese	930,542 931,002	Windmi Windmi Wire fa Wire ha
Cl. 1. and suntain pole composit combined		Wire he
A. Hudson  Shade hanger, J. H. Ormsby  Shade roller fixture, window, A. McCanne.  Shade support, adjustable, C. P. Westhauser  Shaft coupling, C. Schmidt	930,555 930,818	Wire or Wire st
Shaft coupling, C. Schmidt  Shaft lifting and supporting device, automatic, J. D. Ellison	930,539	Wrench, Yarn ch
Shart lifting and supporting device, automatic, J. D. Ellison Sharpener, mower knife, A. M. Beecher. Sheet metal vessels, mechanism for seaming, J. E. Abrams Shelf and sheet metal brackets, A. Dahl.	930,924 930,913	A pri
Shelf and sheet metal brackets, A. Dahl Shin guard, C. H. Bean	930,734 930,740 930,468	of any in print this off
Shock absorber, G. E. Shippey	930,498 931,000	number given.
Sign poard, A. B. Warneld	930,446 930,814	York. Canad ventors
Shelf and sheet metal brackets, A. Dahl. shin guard, C. H. Dean Shock absorber, P. M. Freer 930,467, Shock absorber, G. E. Shippey Shoe polishing device, E. F. Stratton Sign board, A. B. Warfield Signaling means, Z. Wessel Skirt and garment supporter, H. F. Tibbetts Skirt and shirt waist pin, S. E. Moore Sled, W. L. C. Chambers Sled, bob, R. I. Cowden Sitting mechanism, N. E. Clark	930,604 930,729 930,459	going address
Siltting mechanism, N. E. Clark	930,349 930,423 930,638	i
Sled, bob, R. I. Cowden Slitting mechanism, N. E. Clark Smoke consuming furnace, G. J. Slaline Smoothing iron, electric, A. O. Whitmore. Snap switch, J. H. Wyatt Snow shovel, J. Gifford Sound box for recording and reproducing ma- chines, W. W. Zackey	930,449 930,660	87
chines, W. W. Zackey	930,715	es L

	Scienti	fic	l
•	Spark plug, A. Clarke Spark plug indicator, A. C. Hall. Spinning, doubling, and the like, apparatus for, S. Z. de Ferranti. Spoke inserting machine, automatic, Peplinski & Thayer Spray trough, F. F. Bentley Spraying apparatus, H. F. B. Snyder. Spring wheel, R. McFarland Spur, J. W. Fields	930,351 930,855	
ŀ	Spoke inserting machine, automatic, Peplinski & Thayer	930,848 930,986	
	Spray trough, F. F. Bentley	930,926 930,627 930,557	
3	Spur, J. W. Fields Stand, W. B. Le Bourgeois Stay bolt, W. M. Smith930,805, 930,807, Stay bolt, flexible, W. M. Smith Steam and analogous system, low pressure,  B. D. Doody.	930,655 930,394 930,810	
	Stay bolt, flexible, W. M. Smith Steam and analogous system, low pressure, B. R. Doody	930,809 930,650	
	Steam generator, A. Wallerstein Steam trap, Singer & Pratt Steamship or vessel, twin, D. M. Pfautz	930,817 930,699 931,016	
	Stock releasing device, A. W. Thompson Stone polishing wheel, S. H. Mills Storage battery, R. N. Chamberlain	930,505 930,778 930,727	
	Steam and analogous system, low pressure, B. R. Doody Steam generator, A. Wallerstein Steam trap, Singer & Pratt Steamship or vessel, twin, D. M. Pfautz. Stock releasing device, A. W. Thompson. Stone polishing wheel, S. H. Mills. Storage battery, R. N. Chamberlain Storage battery, R. N. Chamberlain et al. Stovepipe fastener, J. L. Ellis Submergible motor, A. C. Durdin, Jr. Switch mechanism, Fisher & Hoyland.	930,728 930,652 931,008	
•	Switch mechanism, Fisher & Hoyland Switch stand, W. M. Brown Switch stand, automatic, E. E. Staggs	930,370 930,645 930,897	
	Switch stand, W. M. Brown. Switch stand, automatic, E. E. Staggs Swivel joint for speedometer driving connection, J. K. Stewart Table and ironing board, combined, R. H. Relinchaus	930,431	
	Table leg or support, M. McCanh	930,884 930,982	
	of, J. Phelps Tag, key ring, H. E. Milleson Tank for gasoline, A. A. Augustus Teapot cover, T. J. Clement Telemotor apparatus, W. G. Gibbons	930,793 930,776 930,334	
	Telephone exchange system, H. G. Webster,	930,938 930,955	ļ
	Telemotor apparatus, W. G. Gibbons Telephone exchange system, H. G. Webster, Solo,512 to 930,515, 930,517, 930,519, Telephone repeater, M. R. Gilson Telephone service, apparatus and system for measuring, D. S. Hulfish Telephone system H. G. Webster	930,521 930,854 930,547	l
	930 516 930 518		
-	Tenpin spotting machine, F. W. Coffin Threading machine, A. Emerson	930,353 930,653 930,429	
	Threading machine, A. Emerson	930,416 930,357	
	Time recorders, registration regulation for, G. W. Phillips Time recording mechanism, J. & A. Dey Tire upsetting and wire twisting machine, automatic, J. W. Peplinski Tires to wheels, machine for attaching, H. L. Stoup	000 005	ĺ
	L. Stoup Tool, combination, R. J. Kennedy Tool, combination, J. E. Nordlie	930,502 930,385 930,411	١.
-	Tool, combination, R. C. Kleffman Toy, J. C. Turner Toy, H. Barry	930,973 930,633 930,918	ľ
	Toy operated by static electricity, puzzle, E. A. Sullivan Track gage, Perkins & Forbes.	930,704 930,791	
	Trap fitting, J. M. McKerchey  Traverse ring, T. D. Stone  Traverse T. Schlennich et al	930,682 930,999	
,	Treeing machine, E. N. Chandler  Trephine, W. H. Hudson  Trin and signal device, G. A. Davis.	930,937 930,477 930,356	ľ
	automatic, J. W. Feplinski, Tires to wheels, machine for attaching, H. L. Stoup Tool, combination, R. J. Kennedy Tool, combination, J. E. Nordlie. Tool, combination, R. C. Kleffman Toy, J. C. Turner Toy, H. Barry Toy operated by static electricity, puzzle, E. A. Sullivan Track gage, Perkins & Forbes. Transmission system, J. Schlig. Trap fitting, J. M. McKerchey Traverse ring, T. D. Stone Tray, S. J. Schlappich et al Treeing machine, E. N. Chandler. Trephine, W. H. Hudson Trip and signal device, G. A. Davis. Trolley retriever, M. D. Self Trolley wheel holder, J. Barry Trough, See Spray trough. Trunk, C. M. Howes Tube expander, G. Wiedeke, Sr 930,820, Turbine blade and vane, G. Westinghouse.	930,698 930,336	ľ
	Trunk, S. W. Bonsall Trunk, C. M. Howes Tube expander, G. Wiedeke, Sr930,820,	930,343 930,757 930,821	
	Turbine blades, device for fixing, J. Dahl	930,735	
	ler Turbine driven spinning, doubling, and twisting machine, S. Z. de Ferranti. Turbine, elastic fluid, G. Westinghouse. Turbine engine, C. A. Sturtevant. Turbine, marine, J. Wilkinson Turbine nozzle control. elastic fluid, G. West-	930,849 930,908	l
	Turbine engine, C. A. Sturtevant	930,503 930,584	l
•	Inghouse Turbine, steam, J. Karrer Turbine, steam, J. Karrer Turbine water wheel, H. Broomell. Turn table, C. M. Stanley Typewriter attachment, F. E. Riegger. Typewriter cylinders, attachment for, G. E.	930,906 930,766 930,832	
	Typewriter attachment, F. E. Riegger Typewriter cylinders, attachment for, G. E. Pease	930,629 930,885 930,415	
	Pease Typewriting machine, A. F. Smith Typewriting machine, A. W. Steiger Typewriting machine, H. H. Steele Typewriting machine, D. Briggs Typewriting machine, D. Briggs Typewriting machine, J. J. Cooper930,730, Typewriting machine, W. F. Helmond Universal joint and four-wheel drive, A. H.	930,499 930,500 930,571	[
	Typewriting machine, A. W. Smith Typewriting machine, D. Briggs Typewriting machine, J. J. Cooper930,730,	930,625 930,642 930,731	
	Universal joint and four-wheel drive, A. H.  Fetzer	930,962	l
-	Vacuum jackets, sealing, J. L. Fate Vacuum tubes, automatic gas feed for, D. M. Moore	930,950 930,404 930,635	ŀ
-	Fetzer Vacuum Jackets, sealing, J. L. Fate. Vacuum tubes, automatic gas feed for, D. M. Moore Valve, F. A. Warter Valve, controller, J. M. Horridge Valve for heating systems, vacuum, F. Shurtleff	930,860 930,847	l,
	Shurtleff  Shurtleff Valve grinder, F. I. Harding Valve, liquid, K. Kiefer Valve mechanism, O. Bartel Valve tank Bernesser & Crotty	930,893 930,472 930,387	
	Valve mechanism, O. Bartel Valve, tank, Bernesser & Crotty. Valve, triple, J. Dillander Vapor burner, E. O. Risse Vaporizer for disinfectants, G. Leininger Vatoria de R. C. Cettalyman	930,919 930,454 930,649	
	Vapor burner, E. O. Risse Vaporizer for disinfectants, G. Leininger Vehicle brake, F. Gettelman	990,911	1
	Vehicle brake, F. Gettelman Vehicle connection, J. J. Westcott Vehicle wheel, Z. A. Curtis Vehicles wheel, Killen & Phillips. Vehicles, portable track for motor, Roberts & Larges	930,636 930,355 930,769	
	Vehicles, portable track for motor, Rober's & James  Vehicles, registering device for passe er conveying, E. V. Jacka.  Ventilators, transoms, and the like, m. han- ism for operating, J. F. Beatty.  Vine cutter, L. R. Dean  Vise, adjustable, F. A. Pfeifer  Vise, blacksmith's, S. D. Ruth  Walst, M. H. Mergenthaler  Wardrobe, portable, W. F. Eichelman  Washing machine, T. McBachran  Washing machine gearing, F. E. Thompson	930,798 930,761	
ľ	Ventilators, transoms, and the like, m han- ism for operating, J. F. Beatty Vine cutter, L. R. Dean	930,589 930,846	
	Vise, adjustable, F. A. Pfeifer Vise, blacksmith's, S. D. Ruth Waist, M. H. Mergenthaler Wardenbergerthaler	930,687 930,889 930,676	
	Washing machine, T. McEachran	930,367 930,680 930,706	
	Weaner, calf, L. Goetschel	930,470 930,875	
	erson Weighing machine, coin-controlled, C. J.	930,489 930,876	
	Welis, apparatus for pulling oil, D. A. Keller	930,480 930,959	
	Whip socket, J. Van Blarcom	930,577 930,366 930,905	
	Washing machine gearing, F. E. Hompson. Wave motor, W. H. Daily Weaner, calf, L. Goetschel Weighing machine, C. J. McLeod. Weighing machine, coin-controlled, C. J. McLeod Wells, apparatus for pulling oil, D. A. Keller  Weelbarrow, W. Haslup Whip socket, J. Van Blarcom. Whip socket, J. Van Blarcom. Windmill, N. & J. Wag-er Windmill and clutch therefor, F. W. Pierson Wire fabric machine, W. F. Drexler, Jr. Wire hanger for magazines, books, etc., J. C. Mick Wire stretching device, J. A. Kamp.	930,794 930,944	
	Wire heddle, E. A. Hartz Wire or cord tightener, E. W. Cokeley Wire stretching device, J. A. Kamp. Wrench, G. W. McElroy Varn chargers controller for, H. H. West	930,857 930,533 930,382	
	Wrench, G. W. McElroy		

rinted copy of the specification and drawing patent in the foregoing list, or any patent nt issued since 1863, will be furnished from flice for 10 cents, provided the name and r of the patent desired and the date be Address Munn & Co., 361 Broadway, New

dian patents may now be obtained by the infor any of the inventions named in the fore-list. For terms and further particulars Munn & Co., 361 Broadway, New York.

#### H. C. Casoline Engines Casoline



STYLES AND SIZES FOR ALL USES Vertical in 2,3 and 25 H. P. Horizontal (Portable and Stationary) 4,6,8,10,12,15 and 20 H. P. Air-Cooled in 1 and 2 H. P. Call on our local agents for further information or write us for catalog.

INTERNATIONAL HARVESTER CO. OF AMERICA 15 Harvester Bldg., Chicago, U. S. A.

We teach you bymailevery branch of the Real Estate, General Brokerage, and Insurance Business and appoint you Special Representative of the largest co-operative real estate and brokerage company. Excellent opportunities open to YoU. By our system you can beginnaking money in a few weeks, without interfering with your present occupation and without any investment of capital. Our co-operative department will give you more choice, salable property to handle than anyother institution. A Commercial Law Course FREE, Witte for 62-page book, free. THE CROSS COMPANY, 2508 Reaper Block, Chicage

# **DRILLING**

Over 70 sizes and styles, for drilling either deep or nallow wells in any kind of soil or rock. Mounted on heels or on sills. With engines or horse powers, trong, simple and durable. Any mechanic can operate nem easily. Send for catalog.

WILLIAMS BROS., Ithaca, N. Y.

## Schools and Colleges

#### Mackay School of Mines University of Nevada =

Best equipped mining school in the country—all buildings of special construction. Faculty composed of prominent engineers and every department in charge of experienced instructors. Located close to great mining district—students obtain both wages and practical experience during vacations. Splendid climate—every opportunity for outdoor life amid heautiful surroundiness. Regular for outdoor life amid beautiful surroundings. Regular term opens August 23rd. For detailed information address

JOSEPH E. STUBBS, President Reno, Nevada



and let me see what you can do withit. You can earn \$20 to \$125 or more per week, as illustrator or cartonist for newspapers or magazines. My practical system of personal individual lessons by mail will devel op your talent. From ears successful fix on me to teach you. Send me your sketch of President Taft with 6c. in stamps and I will send you a test lesson plate, also collection of drawings showing possibilities for YOU.

The Landon School OF ILLUSTRATING and CARTOONING 1457 Schofield Building, Cleveland, O.

# Learn Watchmaking

We teach it thoroughly in as many months as it formerly took years. Does away with tedious apprenticeship. Money earned while studying. Positions secured. Easy terms. Send for catalog. ST. LOUIS WATCHMAKING SCHOOL, St. Louis, Mo.

#### ·INVENTORS

We manufacture all kinds of Machine Novelties. Consult us as to developing, perfecting and marketing your patents.

MACHINE ACCESSORIES AND NOVELTIES MFG. CO. PROVIDENCE, R. I.

SOUTHERN STAMPING & MFG. CO. Manufacturers of special and patented articles R. S., Nashville, Tenn.

#### NOVELTIES & PATENTED ARTICLES Manufactured by contract. Punching Dies and Drawing Work NEW YORK FLATIRON CO. Belle Mead, N. J.

Corliss Engines, Brewers and Bottlers' Machinery. THE VILTER MFG. CO., 899 Clinton St., Milwaukee, Wis

MODELS & EXPERIMENTAL WORK. Inventions developed. Special Machinery. E. V. BAILLARD CO.. 24 Frankfort Street. New York.

RUBBER Expert Manufacturers
Fine Jobbing Work PARKER, STEARNS & CO., 288-290 Sheffield Av., B'klyn, N. Y.

ELECTRIC LAUNCH MOTOR. - THE design in this paper is for a motor of unusual simplicity of construction, which can easily be built by an amateur at small cost. It is intended for a boat of about 24 feet over all and 4 feet 6 inches beam, drawing 18 inches, and is capable of propelling such craft at a speed of 7 miles per hour. Illustrated with 21 cuts. See Scientific American Supplement, No. 1202. Price 10 cents by mail, from this office, and from an inewsdealers.

## MOORE Special Machinery, Dies, Tools, Models, Metal Specialties, Inventions perfected. Indiana and Franklin Streets, Chicago, U.S.A.

MODELS & EXPERIMENTAL WORK Chas. E. Dressler & Co., Metropolitan Bldg., 1 Madison Ave., New York

DIE MODELS SPECIAL WORK TOOLS MACHINERY NATIONAL STAMPING AND ELECTRIC WORKS 153-159 S. Jefferson Street, Chicago, Ill.

HOEFT & COMPANY
Die Makers, Model Makers, Machinery Builders, Punch Presses,
Light and Heavy Stampings. 1:0 Michigan St., Chicago, Ill., U.S.A.

New York Model and Experimental Works INVENTIONS DEVELOPED. SPÉCIAL MACHINERY 442 East 166th Street New York, N. Y.

THE BEST EQUIPPED SHOP
For Mechanical and Electrical Manufacturing
Special Machinery, Jigs, Tools, Repairs, Experimental Devices Designing and Commercializing a Specialty
THE ROWLAND TELEGRAPHIC COMPANY, Baltimore, Mc

## DRYING MACHINES For Granular Materials S. E. WORRELL Hannibal, Mo., U. S. A.

## NOVELTIES & PATENTED ARTICLES, MANUFACTURED BY CONTRACT, PUNCHING DIES, SPECIAL MACHINERY, E.KONIGSLOW STAMPING & TOOL WORKS, CLEVE LAND, O

Are you interested in Patents, Model or Experimental work? Our booklet entitled

WHAT WE DO—HOW WE DO IT will be sent to you on request.

KNICKERBOCKER MACHINE WORKS, Inc.,
8-10-12 Jones Street, New York

MANUFACTURERS.

METAL SPECIAL TIES.
FIGURE

METAL SPECIAL TIES.
FIGURE

METAL NOVELTY WORKS CRESS IN LAKEST CHICAGO



## Just Published—A BOOK OF INTEREST TO RIFLEMEN

## The Bullet's Flight from Powder to Target

The Internal and External Ballistics of Small Arms. A Study of Rifle Shooting with the Personal Element Excluded, Disclosing the Cause of the Error at the Target.

Illustrated with one hundred and eighty-eight plates, showing the results of over three hundred rifle experiments performed and chronologically arranged

By F. W. MANN, B.S., M.D.

Size 7½ x 9¾ inches. 384 Pages. Price \$4.00 postpaid

THIS is a thoroughly practical treatise and deals with a subject the literature of which is not commensurate with its importance or interest, and it possesses unusual value, not only because it furnishes a large amount of information, of a very practical kind, but because this information is the result of a practical experience on the part of the writer, extending over a period of thirty-eight years. The results of the author's experiments, as here given, have been persistently and laboriously worked out with an earnest desire to assist his fellow marksmen. In view of the fact that conjecturing sistency and toporously worked out with an earnest desire to assist his fellow marksmen. In view of the fact that conjecturing and theorizing have been so prevalent in rifle literature, the work has been kept free from speculation, except where they have either been proved to be false or have been fully substantiated by recorded experiments. Most of the illustrations are photographic reproductions of the results of actual tests. Every page is full of interest for the rifle enthusiast. There is a full discussion of various kinds of rifles, of the effect of difference of length, of variations of rifling, etc., as well as of instructive experiments such as that of penting the barrel nearthe muzzle. An idea of the contents may be gathered from a few of the experiments such as that of venting the barrel nearthe muzzle. An idea of the contents may be gainered from a few of the subjects treated, such as the Personal Element vs. Mechanical Rifle Shooting; Utility of Vented Barrels; High-Pressure Sharpshooting Pouder; Telescope Mounts; Ruined Rifle Bores vs. Smokeless Powder vs. Primers; Accurate Ammunit on Difficulties; Flight of Bullets; Gyration and Oscillation; Motions Executed by Normal Flying Bullets; Determining Rifle Twists; Kinetics of Spin, etc. In many respects this work is unique in the literature that has been published on this subject. It is a thoroughly practical work and will be found to be of very real value to those who are engaged in a study of the ballistics of the rifle with a view of improving the all-around efficiency of that weapon.

MUNN & COMPANY, Inc., Publishers, 361 Broadway, New York City

# DON'T BUY GASOLINE ENGINES "THE YOU INVESTIGATE "THE MASTER WORKMAN," alcohol engine, superior to any one-cylinder engine; revolutionizing power. Its weight and bulk are half that of single cylinder engines, with greater durability. Costs Less to Buy—Less to Buy—Less to Buy—Less to Buy—Less to Buy—Less to Buy—Less to Run. Quickly, easily started. Vibration practically overcome. Cheaply mounted on any wagod. It is a combination portable, stationary or traction engine. SEND FOR CATALOGUE. THE TEMPLE PUMP CO., Mfrs., Meagher and 15th Sts., Chicago. THIS IS OUR FIFTY-SIXTH YEAR.





## **BRISTOL'S** Recording Gauges

Write for News Bulletin No. 104

THE BRISTOL COMPANY Waterbury, Conn.

GRAY MOTOR CO., 11 Leib Street, Detroit, Mich



## >WE SHIP ○N APPROVAL

FACTORY PRICES Do not be abicycle tires from anyone at any pro-write for our large Art Catalo our wonderful proposition on fi

RIDER AGENTS everywher making Not Wait; write loday for our special offer. EAD CYCLE CO., Dept. L175 CHICAGO

#### BOOKS THE "HOW" OF WIRELESS

Making Wireless Outfits. By Harrison. Tells how to make inexpensive wireless sending and receiving outfits. Fully illustrated. Cloth. Price, 50 cents.

Wireless Telegraphy for Amateurs. By R. P. How-grave-Graham. Gives full explanation of the construction and working of apparatus for short-distance transmission. 160 pages. 51 illustrations. 12mo. Cloth. Price, \$1.00.

Wireless Telephone Construction. Harrison. The latest on the subject. Fully illustrated. Paper cover. Price, 25c. Sent postpaid on receipt of price, or set of 3 books for \$1.60

SPON & CHAMBERLAIN 123 S. A. Liberty Street, New York City

LEARN TO BE A WATCHMAKER



Bradley Polytechnic Institute

Bradley Polytechnic Institute
Horological Department
Peoria, Illinois
Formerly Parsons Horological Inst.
Largest and Best Watch School
in America
We teach Watch Work, Develry
Engraving, Clock Work, Optics
Tuition reasonable, Board and
rooms near school at moderate rates
Send for Catalog of Information.



## \$3.50 A Backus **W**ater Motor

For Polishing, Grinding, and Power

Can be screwed on any faucet BACKUS WATER MOTOR CO., Newark, N. J.



\$15.00 TO \$35.00 A DAY derful Ferrotype state of pictures on plates 1% x2½ manufactures on plates 1% x2½ manufactures. It is the occurate groups and batton pictures. It is the occurate groups with the pictures of the market, it used on Street Fairs, Carnivals, etc. Our 3909 Model Telo Camera Scope, the latest button machine in the market, makes and delivers six pictures in one minute. Price \$15.00. Plates for any button machine 9nc. per hundred. Button Frames 75c. to \$1.50 per gross. Plates, 1½ x2½, if per hundred. Mounts 30c. to 30c. per hundred, required with order, balance C.O. D. Write today for free catter to the property of the pro





Scientific American



A. W. FABER on a pencil is a synonym for unequaled quality. The finest pencils yet produced by this house, with 148 years' experience in Pencil Making, are the





# Drawing, Copying and Ink Pencils

Sold by all stationers and dealers in artists' and drawing materials. Samples worth double the money will be sent you on receipt of 10 cts.

A. W. FABER 49 Dickerson Street, Newark, New Jersey



LUBRICATES SEND WE WILL MAKE and give your models a

American Plan Finest Hotel on the Great Lakes Plan An ideal resort for rest or pleasure—ten minutes' ride from city, close to the famous Golf links and other attractions of the great South Park System. Has 450 large airy rooms, 250 private baths. These is the quiet of the lake, beach and shaded parks, or the gavety of boating, bathing, riding or driving, golf, tennis, dancing and good music. Table always the best. Nearly 1000 feet of broad veranda overlooking Lake Michigan. For handsomely illustrated booklet address Manager, 51st Blvd. and Lake Shore, Chicago



# Engineering

The Leading Engineering Paper of the World. For Civil, Mechanical, Mining and Electrical Engineers 100 to 125 pages, 9<sup>n</sup> x 13<sup>n</sup>, weekly. Send ten cents for sample copy.

If you cannot locate desired engineering equipment write our "Readers Want" department. THE ENGINEERING NEWS PUBLISHING CO.

214 Broadway, New York

## COLD GALVANIZING NICKEL



Electro-Plating Apparatus and Material Hanson & VanWinkle Co., Newnik. N. J. 28 & 30 S. Canal St. Chicago.





#### **\$54.00** per day The Record CAMERA-SCOPE

of the
And we can prove it. Anyone can operate
it. Makes 6 inished button photographs a
minute. Price of Camera-Scope, with supplies for making 300 pictures (en ugh to
pay for the complete outilt \$25.00,
Extrabuttons \$1 per hundred; extra fra mes
\$1.50 per gress. Be independent and make
money for yourself. Write today.

W. S. MOUNTFORD, 100 Maiden Lane, New York, N.Y.



There is no need of paying more money for a woodworking machine than the price of a

## CRESCENT

Band Saws Saw Tables Jointers

Swing Saws Disk Grinders Planers Planer and Matcher Band Saw Blades

The Crescent Machine Co. 230 Main Street Lectonia, Ohio, U. S. A.

#### Palmer Motors and Launches Two and Four Cycle. One, Two and Four Cylinder. Stationary and Marine. One to twenty H. P. Catalogue FREE.





Storage Batteries

The best for ignition and light. No loss of current. Absolutely reliable. Transparent jars are used for all batteries. 6 volt. 60 ampere hour battery. Price \$27.00. batteries. 6 volt. 6 battery. Price S

ALBERT MÜLLER 145 West 49th Street, New York





Nentest, simplest and best on the market. Eight sharp cut-ting edges, each brought instantly into use by ball joint connection. Easily locked or released by turning handle. PRICE \$1.00 Send for 232 page catalog No. 18-B.

THE L. S. STARRETT CO., Athol, Mass., U. S. A

